

# Teachers' and School Heads' Salaries and Allowances

in **Europe**, 2013/14

**Eurydice Facts & Figures** 

Education and Training



# Teachers' and School Heads' Salaries and Allowances in Europe, 2013/14

#### CONTENTS

Table of	Figures	3
Codes		4
Overvie	w .	5
Part I: C	omparative Analysis	6
Part II: N	lational Data Sheets	29
Part III:	Definitions	107
Acknow	ledgements	111
TABLE	OF FIGURES	
Figure 1:	Decision-making levels (public authorities) responsible for setting teachers' basic statutory salaries in public schools, pre-primary to upper secondary general education (ISCED 0, 1, 2 and 3), 2013/14	7
Figure 2:	The minimum and maximum annual basic gross statutory salary in general education of full-time fully qualified TEACHERS in public schools compared to per capita GDP at current price (ISCED 1, 2, and 3), 2013/14	11
Figure 3:	The minimum and maximum annual gross statutory salaries for SCHOOL HEADS in general education in public schools in EUR compared to per capita GDP at current price (ISCED 1, 2, and 3), 2013/14	14
Figure 4:	Relationship between the relative increase in statutory salaries in primary, lower secondary and upper secondary general education and the length of service needed to obtain the maximum salary (ISCED 1, 2 and 3), 2013/14	18
Figure 5:	Changes (in percentage terms ) in the minimum gross annual statutory salary for teachers in primary, lower secondary and upper secondary general education (ISCED 1, 2 and 3), between 2009 and 2014	20
Figure 6:	Changes in teachers' statutory salaries in absolute terms in the public sector in 2013/14 compared with the previous year (ISCED 0, 1, 2 and 3)	23
Figure 7:	Salary allowances and complementary payments for teachers in public schools, with the levels of authority responsible for decision-making (ISCED 0, 1, 2 and 3), 2013/14	25

#### CODES

#### **Country codes**

EU/EU-28	European Union	МТ	Malta
BE	Belgium	NL	The Netherlands
BE fr	Belgium – French Community	AT	Austria
BE de	Belgium – German-speaking Community	PL	Poland
BE nl	Belgium – Flemish Community	PT	Portugal
BG	Bulgaria	RO	Romania
CZ	Czech Republic	SI	Slovenia
DK	Denmark	SK	Slovakia
DE	Germany	FI	Finland
EE	Estonia	SE	Sweden
IE	Ireland	UK	The United Kingdom
EL	Greece	UK-ENG	England
ES	Spain	UK-WLS	Wales
FR	France	UK-NIR	Northern Ireland
IT	Italy	UK-SCT	Scotland
HR	Croatia	IS	Iceland
CY	Cyprus	LI	Liechtenstein
LV	Latvia	ME	Montenegro
LT	Lithuania	MK*	former Yugoslav Republic of Macedonia
LU	Luxembourg	NO	Norway
HU	Hungary	TR	Turkey

MK\*: ISO code 3166. Provisional code which does not prejudge in any way the definitive nomenclature for this country, which will be agreed following the conclusion of negotiations currently taking place under the auspices of the United Nations (<a href="http://www.iso.org/iso/country">http://www.iso.org/iso/country</a> codes/iso 3166 code lists.htm

#### Statistical codes

#### **OVERVIEW**

The Eurydice Network has been collecting and publishing data on teachers and school heads salaries since 1995. Traditionally the information was used primarily in *Key Data on Education* reports, where two sections were devoted to a comparative analysis of issues related to teachers and school heads (<sup>1</sup>).

Following the previous positive experience, in 2010, the Eurydice Network decided to collect and publish on a yearly basis information on the salaries and allowances for teachers and school heads.

The present document is composed of three parts. In Part I, a comparative analysis based on the data provided by each country is presented. In Part II, national sheets on teachers and school heads remunerations from *pre-primary education (ISCED 0)* to upper secondary education (ISCED 3) are summarised. Finally, in Part III, the general methodology and definitions used in the data collection are available.

For each country/region, the following elements are included in the national data sheets:

- Decision-making levels for setting teachers'/school heads' basic statutory salaries in public schools;
- Salaries arrangements in the private sector;
- Minimum and maximum annual gross statutory salaries of full-time fully qualified teachers/school heads in public schools;
- Actual salary levels if available;
- Information on salary increase/decrease in the last year;
- Salary allowances for teachers/school heads.

Official documents issued by central (top-level) education authorities are the prime sources of information. However, in countries where such official documents do not exist, other documents and agreements which are recognised and accepted by education authorities are used. When data on actual salaries are available on the basis of representative sources such as national administrative registers, statistical databases or sample surveys, the specific source is indicated in each national data sheet concerned.

Amounts are presented in the national currency and in Euros considering the average exchange rate during the reference period.

The reference year for the data collection is the **2013/14 school year** (September 2013-August 2014). Nevertheless, for countries where index-linked changes in salary occur at the beginning or end of the calendar year, the information is provided for the period **January-December 2014** if not indicated otherwise.

<sup>(1)</sup> See EACEA/Eurydice, 2012, Key Data on Education in Europe. [Online] Available at: http://eacea.ec.europa.eu/education/eurydice/documents/key data series/134EN.pdf [Accessed 15 September 2014].

#### PART I: COMPARATIVE ANALYSIS

Introduction	6
Top-level authorities set basic statutory salaries for teachers and school heads in public schools in almost all countries	7
Teachers' salaries in private grant-aided schools are generally subject to the same rules as public schools but private independent schools often set their own salaries	8
The minimum statutory salary for teachers in primary and secondary general education is lower than national per capita GDP in the majority of countries	9
School heads' statutory starting salary is higher than GDP per capita in a majority of countries	13
The increase in teachers' salaries, excluding other allowances, is positively correlated to career length in almost all countries	16
Five years after the start of the economic crisis in Europe, the effects on teachers' salaries are still visible in many countries	19
The majority of countries registered an increase in teachers' salaries in 2013/14	22
Almost all European countries pay allowances to teachers	24
Conclusion	27

#### Introduction

Attractive salaries, the potential for earning additional allowances and good working conditions constitute some of the main incentives for drawing people into the teaching profession and ensuring high levels of satisfaction and motivation among teachers and school heads.

Increasingly, teachers are required to perform additional duties, which require a broad range of skills. Besides their responsibility for transferring knowledge, they now have to be able to perform a variety of tasks, such as using information technology, working in teams, assisting in integrating children with special educational needs (SEN), and contributing to school management. Similarly, school heads must be more versatile; they now not only organise teaching and learning but also manage financial and human resources (<sup>2</sup>). This widening of the skill set creates a challenge for all national education systems: how to attract into the teaching profession the most talented people who can satisfy all the new requirements and adapt to the changing environment. This is particularly difficult at a time when the education sector is increasingly in competition with the business world to attract the best qualified young graduates. It is essential, therefore, that salaries and working conditions are sufficiently competitive to ensure that enough people of the right calibre are attracted into the profession. Furthermore, ensuring that career prospects are good and additional allowances are paid to compensate for extra responsibilities or additional workload also has a critical role to play in

<sup>(2)</sup> See EACEA/Eurydice, 2013, Key Data on Teachers and School Leaders in Europe. [Online] Available at: <a href="http://eacea.ec.europa.eu/education/eurydice/documents/key\_data\_series/151EN.pdf">http://eacea.ec.europa.eu/education/eurydice/documents/key\_data\_series/151EN.pdf</a> [Accessed 21 May 2014].

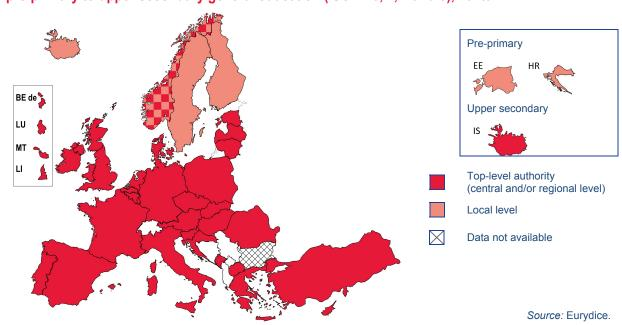
influencing people's desire to enter the teaching profession. Policies that affect the earnings and career prospects of those employed in the education sector cannot, therefore, be overlooked.

This overview compares the different levels of decision-making responsible for setting teachers' and school heads' statutory salaries in primary and general secondary education in Europe. The minimum and maximum statutory salaries are presented in nominal terms and compared to per capita GDP in each country. Teachers' career prospects are also indicated through data on salary progression and its relationship to professional experience. Additionally, trends in the evolution of salary levels between 2009 and 2014 are also analysed. Finally, the different types of allowances available to teachers are presented, indicating the decision-making levels involved in allocating these payments.

# Top-level authorities set basic statutory salaries for teachers and school heads in public schools in almost all countries

The amount of the basic statutory salary for teachers and school heads at the different levels of education is decided by the top-level authority for education in almost all European countries (<sup>3</sup>). However, in Germany, the regional governments of each *Land* are responsible for setting teachers' and school heads' salaries; while in Spain the responsibility is shared between the national authority (basic salary and extra payments for the length of service and civil service rank held) and the Autonomous Communities (allowances for teaching, in-service training and other salary supplements).

Figure 1: Decision-making levels (public authorities) responsible for setting teachers' basic statutory salaries in public schools, pre-primary to upper secondary general education (ISCED 0, 1, 2 and 3), 2013/14



#### Explanatory note

The **top-level authority** for education in most countries is the central government. In federal or similar types of government structure, however, the top level corresponds to the governments of the Communities in Belgium, the *Länder* in Germany, the governments of the Autonomous Communities in addition to the central government in Spain, and the education ministries in England, Wales, Northern Ireland and Scotland for the United Kingdom.

For additional info on the decision making bodies involved in the transfer of funds (including for teaching staff) to school see EACEA/Eurydice 2014, Financing Schools in Europe: Mechanisms, Methods and Criteria in Public Funding. [Online] Available at: <a href="http://eacea.ec.europa.eu/education/eurydice/documents/thematic\_reports/170EN.pdf">http://eacea.ec.europa.eu/education/eurydice/documents/thematic\_reports/170EN.pdf</a> [Accessed 07 July 2014].

**Teachers' (School Heads) basic statutory salary** is the remuneration awarded to a teacher (school heads), who is a childless, unmarried person, holding the minimum qualifications required to teach (or to manage a school) at a specific level of the education system. The basic salary may vary according to the level of education.

This figure only shows the authority levels which have some decision-making powers in deciding the basic statutory salary. Lower level authorities using salary scales or criteria defined by higher levels to set teachers' basic statutory salaries are not regarded as having decision-making powers, as they only apply the rules established by other bodies.

In Finland and Sweden, teachers' basic remuneration is decided on the basis of negotiations between the education authorities and the trade unions and, consequently, there are no statutory salaries in the strict sense of the term. In Finland, teachers' salaries are agreed nationally as part of collective agreements for state and municipal civil servants in the education sector. These negotiations take place at intervals of one to three years, between the trade union for education and local authority employers. In Sweden, teachers' salaries are performance-based and agreements at local level provide the framework within which teachers' salaries are negotiated on an individual basis. In Iceland, teachers' salaries are established at local level for pre-primary and compulsory education, and in Estonia and Croatia for pre-primary education. In Norway, the minimum statutory salaries for teachers are negotiated at central level but municipalities are free to increase these in direct negotiations.

Only in Estonia and Latvia are teachers' and school heads' salaries decided by different levels of authority. In both countries teachers' salaries are decided at central level. In Estonia, school heads conclude an employment contract with the rural municipality or city mayor or an official authorised by the mayor. In Latvia for heads in pre-primary education, local authorities set the basic rate and fund salaries. For primary, lower secondary and upper secondary school heads, the basic salary rate is set by the central authority while actual salaries vary according to school size. These rates are set by the founders – the local authority or the ministry.

# Teachers' salaries in private grant-aided schools are generally subject to the same rules as public schools but private independent schools often set their own salaries

Private grant-aided (or private government-dependent) schools (4) receive the majority of their funding from public authorities. The salary arrangements for teachers and school heads in these schools are usually based on the same calculation methods and basic statutory salary references as in the public sector. In Spain, every year, the general state budget establishes the mechanism for funding the salaries of teachers in private grant-aided schools, which can then be increased by each Autonomous Community. The actual salaries of these teachers are the result of negotiations between the employers' organisations and the teachers' unions, and appear yearly in the revised salary tables for the relevant collective agreement. The minimum salary for staff covered by the agreement comprises: basic salary, bonus linked to length of service, additional allowances and extra payments (paid twice every year). In Hungary, the Labour Code is applied when calculating teachers' basic statutory salaries in the private sector; nevertheless, according to the Public Education Act, teachers' basic statutory salaries in private grant-aided schools cannot be lower than in public schools.

Private independent schools (<sup>5</sup>) often determine their own basic salaries, considering as a starting point relevant national labour legislation/codes of practice. This is the case for Belgium (French Community), Estonia, Lithuania and Liechtenstein among others. In France, private independent schools have complete freedom to determine their basic salaries. In Denmark, teachers at private independent primary and lower secondary schools have to negotiate their salaries individually, but can obtain help from the Danish union of teachers. In Croatia and in Austria, teachers' basic salaries are

<sup>(4)</sup> For the definition of private grant-aided schools, see Part III: Definitions.

<sup>&</sup>lt;sup>(5)</sup> For the definition of private independent schools, see Part III: Definitions.

determined, in general, by the owner of the school. Also in the United Kingdom (England, Wales, Northern Ireland and Scotland), private independent schools set their own pay scales. In Portugal, private independent schools determine their teachers' salaries according to a pay scale which is different from that used in public schools, but statutory salaries in public schools are used as non-binding guidelines. In Turkey, the basic net salary paid to a teacher in a private independent school cannot be less than the basic salary of a teacher working in an equivalent public school. Private independent schools may adopt different salary policies, and teachers' salaries may vary significantly between private schools.

Finally, in Greece, Malta, Slovenia (only schools receiving public funding), Slovakia, Iceland and Norway, teachers' basic statutory salaries are determined using the same methods for all public, private grant-aided and private independent schools.

# The minimum statutory salary for teachers in primary and secondary general education is lower than national per capita GDP in the majority of countries

A teacher's statutory salary is generally based on a salary scale with a number of levels or grades. Teachers may move from a lower to a higher level in accordance with a set of criteria such as length of service, merit, further qualifications, etc. However, it should be noted that the basic statutory salary excludes salary allowances and benefits, which may represent a significant proportion of a teacher's salary in some countries (with the exception of France where, an *indemnité de residence* is included; additionally, at ISCED 2 or ISCED 3, the statutory wage of a *Professeur certifié* includes a bonus for tutoring and a bonus for extra teaching time).

In order to compare public expenditure on teacher remuneration across countries, one of the most commonly used indicators is the relationship of the minimum or maximum statutory salaries to the per capita Gross Domestic Product (GDP), an indicator of the standard of living in a country. This relationship can be presented either in percentage (ratio between salary and GDP per capita) or in absolute terms. The second option, used in some sections of this report, helps to clearly identify the order of magnitude of the two variables, which is not apparent under the first.

When comparing teachers' salaries to per capita GDP, it is necessary to take into consideration the fact that a positive change in this indicator does not necessarily mean an increase in teachers' real purchasing power. This is the case in countries where the per capita GDP decreased due to the budgetary and financial crisis, while statutory salaries remained unchanged or fell by a lower rate than the per capita GDP.

In around three quarters of countries/regions, minimum annual statutory salary levels for primary and lower secondary education are lower than the GDP per capita. For upper secondary education, GDP per capita is higher than the minimum statutory salary in the majority of the countries. The lowest ratio (teachers' minimum statutory salary/GDP per capita) can be observed in Latvia, Lithuania and Romania, where the minimum salary at all education levels corresponds to less than 50 % of per capita GDP. Additionally, in Poland (ISCED 1) and Slovakia, the ratio is below 60 %. Conversely, the highest ratios can be seen in Montenegro (179 % in ISCED 1, 2, and 3), Germany (*Länder*, 152 % in ISCED 3), Spain (139 % in ISCED 2 and 3), Portugal (136 % in ISCED 1, 2, and 3) and Cyprus (126 % in ISCED 1, 2, and 3).

However, when considering the maximum annual statutory salaries for primary, lower secondary and upper secondary levels, the situation is different. The maximum statutory salary for teachers at all education levels is higher than per capita GDP in the majority of countries. The highest rate can be seen in Cyprus (306 %, for ISCED 1, 2, and 3), Montenegro (284 % for ISCED 1, 2, and 3) and

Portugal (261 %, for ISCED 1, 2 and 3), Germany (209 %, for ISCED 3) and Spain (206 % for ISCED 3, *Catedráticos*). In contrast, in the Czech Republic, Estonia, Slovakia, Lithuania, Latvia and Slovakia even the maximum statutory salary at all three levels of school education is still lower than per capita GDP (see Table 1 for detailed data). In Sweden and Iceland, this is the case for ISCED 1 and ISCED 2.

The relationship between the minimum and maximum annual basic statutory salary to the per capita GDP should be seen also in the context of the number of years, or length of service, needed to obtain the maximum salary (see Figure 4).

#### **Explanatory note (Figure 2)**

The **gross annual statutory salary** is the amount paid by the employer in a year, including general increases to salary scales, the 13th month and holiday pay (where applicable) but excluding the employers' social security and pension contributions. This salary does not include other salary allowances or financial benefits (related, for example, to further qualifications, merit, overtime, additional responsibilities, geographical location, the obligation to teach classes in challenging circumstances, or accommodation, health or travel costs). The **minimum salary** is the gross salary received by teachers at the start of their career. The **maximum salary** is the gross salary received by teachers and school heads on retirement or after a certain number of years' service. The maximum salary includes only increases related to length of service and/or age. For information regarding decision-making levels, see Figure 1.

The values in the table show the relationship (in percentages) between the minimum and maximum gross annual statutory salary, according to level of education, in EUR and GDP per capita (at current prices in EUR) in the country concerned. The reference calendar year for GDP per capita is 2013. Source: Eurostat (data extracted May 2014: nama\_gdp\_c). The reference period for salaries is the 2013/14 school year or the calendar year 2014. Exchange rates, source: Eurostat (data extracted on May 2014: ert\_bil\_eur\_m).

See detailed national fiche for additional info.

#### Country specific notes (Figure 2)

Belgium: National per capita GDP is taken into account (instead of per capita GDP in each Community).

Czech Republic: Statutory salaries are based on salary scales 8-11 for ISCED 0 and salary scales 11-12 for ISCED 1-3.

**Denmark**: For upper secondary schools the period of reference is from 1 August 2013. Earnings-related pension is included.

Germany (Länder): Ref. year: 2012/13.

Ireland: There are three different pay scales in existence depending on the time of the first appointment to teaching. Teachers appointed in the period 1 January 2011 to 1 February 2012 are on the scales quoted in the table. See national fiche for additional info.

Greece: GDP per capita data 2012.

**Spain**: The total amounts correspond to average salaries in public education, calculated as a weighted average of the salaries in the different Autonomous Communities. (a) Data on salaries of non *Catedráticos* teachers; (b) Data on salaries at ISCED 2-3 of *Catedráticos* teachers.

**France**: At ISCED 1, the minimum and maximum salaries refer to the statutory wage of a *Professeur des écoles* and include an indemnité *de résidence*. At ISCED 2 or ISCED 3, minimum and maximum salaries refer to the statutory wage of a *Professeur certifié* and include a bonus for tutoring and a bonus for extra teaching time. At ISCED 3, **(a)** Data on the salaries of teachers *in Lycées*; **(b)** Data on the salaries of teachers in *Lycées professionnels*.

Italy: At ISCED 3, (a) Data for teachers with a Laurea magistrale (Master's degree); (b) Data for teachers that have completed non-university studies.

Malta: Teachers' salaries for upper secondary education refer to the institutions that fall under the direct responsibility of the Education Directorates.

Netherlands: Schools are free to decide in which salary scale teachers start their career.

Austria: At ISCED 2, (a) Data on salaries of Volksschule and Hauptschule teachers; (b) Data on salaries of Allgemeinbildende Höhere Schule teachers.

**Poland:** Minimum and maximum gross annual statutory salaries in primary and lower secondary education are calculated for teachers with the basic minimum qualifications. However, approximately 90 % of teachers have higher levels of qualification and receive higher remuneration.

**Finland:** The maximum gross annual statutory salary is the minimum salary plus all age increments as the agreements do not define a maximum statutory salary. Ref. year: 2013.

Sweden: Reference year: 2012/13.

Iceland: At ISCED 3, data refer to gross actual annual salaries for January-December 2012.

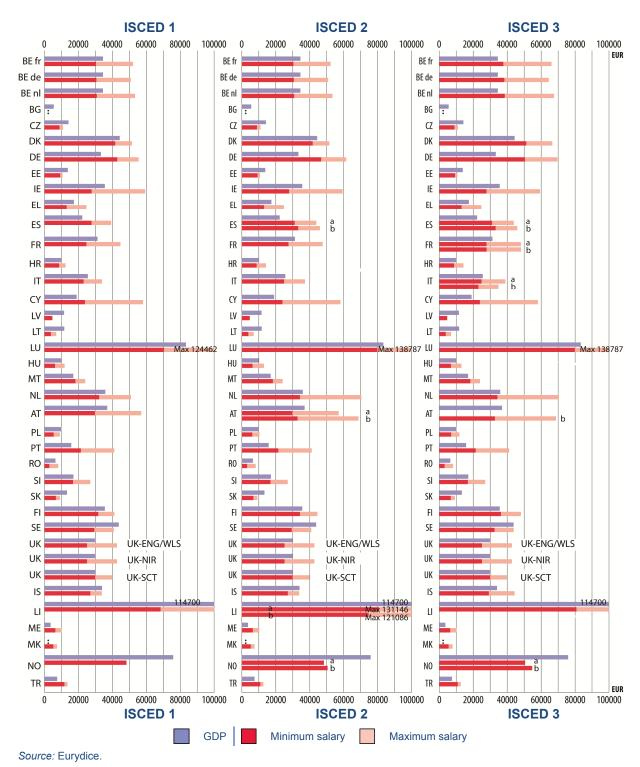
Liechtenstein: At ISCED 2, (a) Data on salaries of *Gymnasium* teachers; (b) Data on salaries of *Oberschule/Realschule* teachers. GDP per capita 2011.

Former Yugoslav Republic of Macedonia: GDP per capita 2011.

Norway: At ISCED 2, (a) Data on teachers with 4 years' initial training; (b) Data on teachers with 5 years' initial training. At ISCED 3, (a) Data on teachers with 5 years' initial training; (b) Data on teachers with 6 years' initial training. Maximum not applicable.

Turkey: GDP per capita 2011.

Figure 2: The minimum and maximum annual basic gross statutory salary in general education of full-time fully qualified TEACHERS in public schools compared to per capita GDP at current price (ISCED 1, 2, and 3), 2013/14



#### Data (Figure 2)

								Min	imun	n and	maxi	mum	annu	al bas	sic gro	oss st	atuto	ry for	TEAC	CHEF	RS as	% of	<b>GDP</b>
		BE fr	BE de	BE nl	BG	CZ	DK	DE	EE	IE	EL	<b>ES</b> (a)	<b>ES</b> (b)	FR (a)	FR (b)	HR	IT (a)	IT (b)	CY	LV	LT	LU	HU
ISCED 1	Min	87.9	88.7	89.3	:	62.6	94.0	128.8	67.1	78.1	75.3	124.5	-	79.0	-	85.2	90.0	-	125.7	39.7	32.3	84.5	63.2
	Max	151.5	147.4	154.8	:	77.4	116.1	166.6	77.3	166.7	142.3	176.4	-	143.2	-	122.0	132.4	-	305.8	41.2	59.4	149.2	120.0
ISCED 2	Min	87.9	88.7	89.3	:	62.6	94.0	140.2	67.1	78.1	75.3	139.4	148.8	87.6	-	85.2	97.1	-	125.7	39.7	32.3	95.7	63.2
	Max	151.5	147.4	154.8	:	77.4	116.1	184.7	77.3	166.7	142.3	196.8	206.2	152.3	-	139.3	145.4	-	305.8	41.2	59.4	166.4	131.5
ISCED 3	Min	109.4	111.1	111.6	:	62.6	115.4	151.5	67.1	78.1	75.3	139.4	148.8	88.8	89.0	85.2	97.1	90.0	125.7	39.7	32.3	95.7	69.2
	Max	191.7	186.9	196.0	:	77.4	149.9	209.1	77.3	166.7	142.3	196.8	206.2	153.6	153.8	139.3	152.0	136.2	305.8	41.2	59.4	166.4	131.5
		MT	NL	AT (a)	AT (b)	PL	PT	RO	SI	SK	FI	SE	UK (1)	UK- NIR	UK- SCT	IS	LI (a)	LI (b)	ME	MK	NO (a)	<b>NO</b> (b)	TR
ISCED 1	Min	<b>MT</b> 88.9	<b>NL</b> 89.8			<b>PL</b> 54.0	<b>PT</b> 135.8	1	<b>SI</b> 98.3	<b>SK</b> 50.6	<b>FI</b> 89.0	<b>SE</b> 67.0				<b>IS</b> 79.6			<b>ME</b> 178.7	MK :			<b>TR</b> 156.5
ISCED 1			89.8	(a) 80.5			135.8	1	98.3		89.0	67.0	<b>(1)</b> 84.3	NIR 84.3	SCT	79.6	(a)	(b)	l	MK :	(a)	(b)	
ISCED 1	Max	88.9	89.8	(a) 80.5		54.0	135.8	44.2 125.1	98.3	50.6	89.0	67.0	<b>(1)</b> 84.3	NIR 84.3	<b>SCT</b> 100.4	79.6	(a) 59.7	(b)	178.7	MK : :	(a)	(b)	156.5
	Max	88.9 115.2	89.8 142.0 95.3	(a) 80.5 154.1 80.5	(b) - - 88.6	54.0 90.0 60.8	135.8 260.5	44.2 125.1 47.1	98.3 158.1 98.3	50.6 68.5 50.6	89.0 115.8 96.2	67.0 93.4 67.0	(1) 84.3 143.5 84.3	NIR 84.3 143.5 84.3	100.4 133.6	79.6 99.4 79.6	(a) 59.7 96.8	(b) - - 65.1	178.7 283.7 178.7	MK : : : : : : : : : : : : : : : : : : :	(a) 63.7	(b) 0.0	156.5
	Max Min Max	88.9 115.2 107.4	89.8 142.0 95.3 196.3	(a) 80.5 154.1 80.5	(b) - - 88.6	54.0 90.0 60.8	135.8 260.5 135.8	44.2 125.1 47.1 125.1	98.3 158.1 98.3	50.6 68.5 50.6	89.0 115.8 96.2 125.1	67.0 93.4 67.0	(1) 84.3 143.5 84.3	NIR 84.3 143.5 84.3 143,5	100.4 133.6 100.4	79.6 99.4 79.6	(a) 59.7 96.8 70.4	(b) - - 65.1	178.7 283.7 178.7	MK : : : : : : : : : : : : : : : : : : :	(a) 63.7	(b) 0.0 - 66.6	156.5 180.8 144.8
ISCED 2	Max Min Max Min	88.9 115.2 107.4 141.2	89.8 142.0 95.3 196.3 95.3	(a) 80.5 154.1 80.5	(b)	54.0 90.0 60.8 102.6 68.7	135.8 260.5 135.8 260.5	44.2 125.1 47.1 125.1 47.1	98.3 158.1 98.3 158.1 98.3	50.6 68.5 50.6 68.5	89.0 115.8 96.2 125.1 102.0	67.0 93.4 67.0 93.4 74.3	84.3 143.5 84.3 143.5 84.3	84.3 143.5 84.3 143,5 84.3	100.4 133.6 100.4 133.6	79.6 99.4 79.6 99.4 85.8	(a) 59.7 96.8 70.4 114.3 65.1	(b) - - 65.1 105.6	178.7 283.7 178.7 283.7	: : : : : : : : : : : : : : : : : : : :	(a) 63.7 - 63.7	(b) 0.0 - 66.6	156.5 180.8 144.8 169.1

Source: Eurydice. UK (1) = UK-ENG/WLS

						N	/linimun	n and m	aximum	annual	basic g	ross sta	tutory fo	or TEAC	HERS (	in EUR)
		BE fr	BE de	BE nl	BG	CZ	DK	DE	EE	IE	EL	ES (a)	<b>ES</b> (b)	FR (a)	FR (b)	HR
ISCED 1	Min	30 335	30 598	30 820	:	8 896	41 734	42 891	9 260	27 814	13 104	27 754		24 724		8 692
	Max	52 271	50 850	53 409	:	10 995	51 553	55 465	10 668	59 359	24 756	39 340		44 811		12 449
ISCED 2	Min	30 335	30 598	30 820	:	8 896	41 734	46 697	9 260	27 814	13 104	31 079	33 174	27 425		8 692
	Max	52 271	50 850	53 409	:	10 995	51 553	61 497	10 668	59 359	24 756	43 883	45 978	47 663		14 212
ISCED 3	Min	37 743	38 316	38 509	:	8 896	51 227	50 449	9 260	27 814	13 104	31 079	33 174	27 796	27 851	8 692
	Max	66 140	64 491	67 631	:	10 995	66 577	69 646	10 668	59 359	24 756	43 883	45 978	48 071	48 131	14 212
		IT (a)	IT (b)	CY	LV	LT	LU	HU	MT	NL	AT (a)	AT (b)	PL	PT	RO	SI
ISCED 1	Min	23 048		23 885	4 610	3 774	70 450	6 253	18 254	32 225	29 802		5 449	21 458	2 876	16 810
	Max	33 885		58 107	4 781	6 954	124 462	11 881	23 997	50 993	57 032		9 092	41 164	8 132	27 029
ISCED 2	Min	24 846		23 885	4 610	3 774	79 844	6 253	18 254	34 230	29 802	32 767	6 137	21 458	3 060	16 810
	Max	37 212		58 107	4 781	6 954	138 787	13 018	23 997	70 458	57 032	68 730	10 367	41 164	8 132	27 029
ISCED 3	Min	24 846	23 048	23 885	4 610	3 774	79 844	6 851	18 254	34 230		32 767	6 939	21 458	3 060	16 810
	Max	38 902	34 867	58 107	4 781	6 954	138 787	13 018	23 997	70 458		68 730	11 867	41 164	8 132	27 029
		SK	FI	SE		UK-ENG/ WLS	UK- NIR	UK- SCT	IS	LI (a)	LI (b)	ME	MK	NO		TR
ISCED 1	Min	6 732	31 699	29 359		25 123	25 123	29 928	27 061	68 419		6 433	5 215	48 360		11 737
	Max	9 114	41 227	40 917		42 775	42 775	39 800	33 810	111 034		10 213	7 473			13 562
ISCED 2	Min	6 732	34 235	29 359		25 123	25 123	29 928	27 061	80 806	74 615	6 433	5 215	48 360	50 554	10 857
	Max	9 114	44 526	40 917		42 775	42 775	39 800	33 810	131 146	121 086	10 213	7 473	(-)	(-)	12 682
ISCED 3	Min	6 732	36 303	32 548		25 123	25 123	29 928	29 174	80 806		6 433	5 444	50 554	54 760	10 857
	Max	9 114	48 064	43 840		42 775	42 775	39 800	44 371	131 146		10 213	7 818	(-)	(-)	12 682

Source: Eurydice.

# School heads' statutory starting salary is higher than GDP per capita in a majority of countries

The minimum salary for school heads is always higher in comparison to the minimum salary of teachers given the fact that several years' teaching experience is generally required to become a head. Maximum statutory salaries are also higher for school heads due to the level of responsibility they have. Differences exist between countries but the difference between the country that pays school heads the most (at maximum salary level) with the country that pays the least (at minimum salary level) is similar to the one registered for teachers – the highest salary is more than 20 times the lowest.

A positive correlation exists between the number of students and the level of salaries for school heads in a third of countries, regardless of ISCED level, i.e. the greater the number of students, the higher the salary. This is the case in Belgium (all three communities, but only for primary education in the Flemish Community), Denmark, Spain, Croatia, Latvia, the Netherlands, Austria, Portugal, Finland, Liechtenstein, and the Former Yugoslav Republic of Macedonia.

The minimum basic statutory salary for school heads in primary and lower secondary education in three quarters of countries is higher than the GDP per capita. For upper secondary education, only seven countries (the Czech Republic, Latvia, Lithuania, Poland, Romania, Slovakia and Norway) register a minimum salary lower than GDP per capita. The maximum basic salary for school heads is higher than the GPD per capita in all countries apart from the Czech Republic (all education levels), Poland and Slovakia (only for ISCED 1). The highest rate can be observed in Cyprus (376 %), Portugal (307 %), in the United Kingdom (England and Wales 289 %, Scotland 274 %) and Ireland (286 %).

Figure 3 shows school heads' salaries for ISCED 1, 2 and 3 since, in almost all countries (apart from Portugal and across the United Kingdom) differences exist between the various levels of education. In Portugal, the salary of school heads is based on their career position and on the number of pupils in their school or school cluster, and is not affected by the level of education. A more complex arrangement exists in the United Kingdom (England, Wales and Northern Ireland) where the statutory salary scales for head teachers apply to maintained schools only. Head teachers salaries' are based on the 'leadership group spine'. Every school is assigned to one of eight 'groups' according to the number, age and SEN status of pupils. Within the group, a seven point 'individual school range' (ISR) is calculated with reference to the pay of other senior staff in the school. Heads move up the seven salary points subject to satisfactory performance assessment. Due to the tendency for primary schools to be much smaller than secondary schools, in practice, salaries set at the lowest points in the scale are likely only to be paid to heads in very small primary schools, and salaries at the highest points to heads of very large secondary schools.

Figure 3: The minimum and maximum annual gross statutory salaries for SCHOOL HEADS in general education in public schools in EUR compared to per capita GDP at current price (ISCED 1, 2, and 3), 2013/14





Source: Eurydice.

#### **Explanatory note (Figure 3)**

The **gross annual statutory salary** is the amount paid by the employer in a year. It includes the basic statutory salary (see Figure 1 for definition) together with general increases to salary scales, the 13th month and holiday-pay (where applicable) excluding the employers' social security and pension contributions.

#### Other than ISCED level criteria PT UK- ENG/WLS ¥ 쑮 $\tilde{\Gamma}$ ¥ 80000 0 20000 40000 60000 100000 **EUR** Minimum Maximum **GDP**

salary

salary

This salary does not include other salary allowances or financial benefits (related, for example, to further qualifications, merit, overtime, additional responsibilities, geographical location, the obligation to teach classes in challenging circumstances, or accommodation, health or travel costs). The minimum salary indicated is the gross salary received by school heads at the start of their career. The maximum salary is the basic gross salary received by school heads on retirement or after a certain number of years' service. The maximum salary includes increases related solely to length of service and/or age.

The values indicated in the diagram show the minimum and maximum gross annual statutory salary EUR and GDP per capita (at current prices in EUR) in the country concerned. The reference calendar year for GDP per capita is 2013. Source exchange rates Eurostat: data extracted on May 2014 (<a href="mailto:err bil eur m">err bil eur m</a>). The reference period for salaries is the 2013/14 school year or the calendar year 2014. For Germany (Länder) and Estonia data are not available and therefore these two countries are not included in the figure.

See detailed national fiche for additional info.

#### Data (Figure 3)

Minimum and maximum annual gross statutory salaries for SCHOOL HEADS (in EUR) BG **ISCED** BE fr BE de BE nl DK DE EE ΙE EL level b a b C d а а b a b P Min 34 576 36 014 37 451 38 889 39 035 40 405 45 745 8 896 54 992 17 772 36 285 30 214 NA NA 37 124 Max 59 225 60 663 62 100 63 537 64 490 62 993 68 333 11 847 66 146 NA 100 135 28 356 47 968 41 897 NA 41 671 38 833 49 436 47 830 45 745 54 992 NA LS Min 38 882 8 896 NA 37 124 19 572 Max 66 140 78 921 77 239 68 333 11 847 66 146 NA 101 828 28 356 56 796 53 958 NA 41 671 38 833 US Min 38 882 49 436 47 830 53 434 8 896 80 782 70 997 NA NA 37 124 20 172 Max 66 140 78 921 77 239 82 556 11 847 NA NA NA NA 101 828 28 956 56 796 53 958 **ISCED** FR HR IT CY LV LT LU HU MT NL ΑT PL level а a C а a 17 712 15 062 31 285 16 385 47 167 48 724 9 135 10 125 11 20 9 434 10 630 22 268 39 945 40 594 35 736 6 933 Min (-)Max 49 741 18 512 20 011 17 017 47 167 69 220 NA NA NA 18 402 16 883 25 846 74 169 65 950 60 441 9 092 (-) LS 16 385 17 712 15 062 47 167 57 694 10 125 11 20° 9 434 126 811 22 268 44 367 7 863 Min 38 081 9 135 10 630 40 594 35 736 65 380 18 512 20 011 17 017 47 167 71 359 NA NA NA 18 402 152 642 18 499 25 846 90 315 65 950 60 441 10 367 US Min 41 797 38 081 16 385 17 712 15 062 47 167 57 694 9 135 10 125 11 20° 9 434 126 811 11 647 22 268 44 367 53 136 48 850 8 985 80 891 76 024 Max 70 312 65 380 18 512 20 011 17 017 47 167 71 359 NA NA NA 18 402 152 642 18 499 25 846 90 315 11 867 **ISCED** RO FΙ UK IS ME NO PT SK ш MK TR level а b С d a b a b 56 104 26 020 9 882 48 372 45 041 33 746 39 359 9 333 7 119 60 202 50 942 13 850 Min 3 306 (-) (-) 10 166 39 366 58 663 54 623 13 097 Max 14 100 65 228 55 322 131 139 43 834 7 974 (-) (-) 15 323 LS Min 3 825 26 020 9 882 46 526 50 320 52 509 54 742 33 746 67 114 67 114 9 333 7 119 60 202 50 942 13 850 (-) 10 979 39 366 14 100 56 425 61 026 63 680 66 388 65 228 55 322 119 336 119 336 13 097 7 974 15 323 Max (-) US Min 3 825 26 020 9 882 53 224 54 46 133 955 75 380 9 333 7 455 65 898 59 208 13 850 (-) Max 10 979 40 877 14 514 64 548 65 228 71 932 153 308 83 956 13 097 9 089 (-) 15 323 (-)

#### Other than ISCED level criteria

Portugal	School with less than 301 students	Schools between 301 and 600 students	Schools between 601 and 900 students	Schools between 901 and 1 200 students	Schools between 1 201 and 1 500 students	Schools with more than 1 500 students
Min	23 858	25 058	26 858	29 258	29 858	30 458
Max	43 564	44 764	46 564	48 964	49 564	50 164

United Kin	gdom – En	United F	United Kingdom - S							
Group 1 (L6 - L18)	Group 2 (L8 - L21)	Group 3 (L11 - L24)	Group 4 (L14 - L27)	Group 5 (L18 - L31)	Group 6 (L21 - L35)	Group 7 (L24 - L39)	Group 8 (L28 - L43)	а	b	С
49 319	51 817	55 889	60 067	66 276	71 324	76 765	84 666	49 213	49 213	49 213
66 276	71 324	96 058	96 058	96 058						

#### **Country specific notes (Figure 3)**

Belgium: National per capita GDP is taken into account (instead of per capita GDP in each Community).

**Belgium (BE fr)**: ISCED 1 (a) < 72 pupils; (b) 72-140 pupils; (c) 141-209 pupils; (d) > 209 pupils. ISCED 2 and 3 (a) D1 only; (b) D1+D2+D3 or D2+D3.

Belgium (BE nl): ISCED 1 (a) < 180 pupils/100 pupils in Brussels Capital Region; (b) >= 350 pupils.

**Czech Republic**: School heads receive an additional allowance for leadership (5-60 % of a teachers' salary according to the level of leadership), which is not included in the table.

**Denmark**: For ISCED 3 a) > 700 full-time students; b) ≤ 700 full-time students.

Spain: (a) Largest school (Type A); (b) smallest school (Type F) for primary education and (Type D) for secondary education.

**France**: Data for school heads in secondary schools take into account the basic salary, compensation for living in Paris (indemnité de résidence), and two specific allowances for responsibilities, called 'indemnité de responsabilité des personnels de direction' and 'indemnités pour sujetions spéciales des personnels de direction'. ISCED 3 (a) Lycées; (b) Lycées professionnels. **Croatia**: ISCED 1, 2, 3 (a) medium sized school; (b) large school; (c) small school.

Latvia: ISCED 1, 2, 3 (a) between 251 and 400 pupils; (b) between 601 and 800 pupils; (c) between 1 001 and 1 200 pupils. Hungary: School heads' basic gross annual statutory salaries shown in this figure correspond to the statutory salaries of teachers plus the allowance for school leadership (40-80 % of HUF 160 167 or 175 494/month).

Luxembourg: There are no school heads in pre-primary and primary education institutions.

Netherlands: For some school heads, salaries may be higher (depends on the decision of the school board).

Austria: ISCED 1, 2, 3 (a) large school; (b) small school. See national fiche for additional details.

Romania: GDP per capita 2012.

Finland: ISCED 1 (a) big school; (b) small school; ISCED 2 a) (<=6 groups of 32 pupils); b) (7-14 groups of 32 pupils);

c) (15-19 groups of 32 pupils); d) (> 20 groups of 32 pupils).

**Sweden**: The data for maximum salaries corresponds to the 90th percentile of school heads' actual salaries for the school year 2012/13. There are no reliable data available on minimum salaries (10th percentile of actual salaries) as of April 2014 for school year 2012/13.

**United Kingdom (ENG/WLS/NIR)**: The eight rows indicate the minimum and maximum salaries in eight school 'groups' according to which school heads' are paid. The groups are dependent upon school size, pupil ages and the numbers of pupils with SEN.

United Kingdom (SCT): Other criteria than level of education.

Liechtenstein: ISCED 1, 2, 3 (a) large schools; (b) small schools.

Former Yugoslav Republic of Macedonia: GDP per capita 2011.

Norway: ISCED 1, 2, 3 (a) large schools; (b) small schools. Maximum not applicable.

Turkey: GDP per capita 2011.

# The increase in teachers' salaries, excluding other allowances, is positively correlated to career length in almost all countries

The relationship between maximum and minimum annual gross statutory salaries is a pointer to the long-term prospects of teachers in terms of the salary increases they can reasonably expect during their careers if only their length of service is taken into account. Figure 4 analyses the differences between minimum and maximum statutory salaries and the number of years' service needed to obtain the maximum level, and thus does not compare the absolute values of teachers' salaries.

The difference between the minimum and maximum annual gross statutory salaries varies considerably between countries. In a third of countries/regions, teachers may receive an increase of between 15 and 40 %; while in another third, the increase may be between 60 and 90 %. The maximum statutory salaries are more than double the starting salaries in Ireland, Cyprus, Hungary (secondary level), the Netherlands, Austria (AHS secondary level) and Romania. In contrast, the lowest percentage increase is found in Latvia, where this ratio is around 4 %. Five different groups of countries can be identified (Figure 4):

**Group 1** – in the bottom left of the figure, this group is characterised by a short to medium length of service (from 6 to 20 years) and a relative low salary increase (from 4 % to 33 %), and includes Denmark, Estonia, Latvia, Malta, Finland and the United Kingdom (Scotland). In these countries teachers with less than 20 years' experience can reach the maximum statutory salary, which is approximately 30 % higher than the minimum.

**Group 2** – features a short to medium length of service but a relatively high salary increase (from 58 % to 106 %). It encompasses the United Kingdom (England, Wales and Northern Ireland), Lithuania and the Netherlands. In the United Kingdom (England, Wales and Northern Ireland) with 10 years' experience the salary increase may reach 70 %, while in Lithuania, after 15 years it may rise to around 85 %. In the Netherlands from 2014, teachers may obtain the maximum statutory salary after 15 years at primary level and 12 years in (upper) secondary with increases of 58 % and 106 % respectively.

**Group 3** – teachers in these countries (Belgium (all communities), Luxembourg, Poland and Slovenia) need between 20 and 27 years' experience to reach the maximum salary. The increase varies from 60 % in Slovenia to 70 % in Luxembourg.

**Group 4** – a medium to long length of service is needed in the Czech Republic, Spain, France, Croatia, Italy, Slovakia and Turkey to reach the maximum statutory salary (from 27 years in Turkey to 39 in Spain). For these countries the relative salary increase is less pronounced, apart from France where the increase is higher than 70 % and the average length of service needed to reach the maximum statutory salary is 29 years. Indeed, for the other countries it varies from 16 % in Turkey to more than 50 % in Italy.

**Group 5** – encompasses Greece, Hungary, Austria, Portugal and Romania. A relatively long length of service (from 33 years in Greece to 42 in Hungary) is needed in these countries before reaching the maximum salary. However, in this group, the salary increase is very large, almost doubling (roughly 90 %) in Greece and Hungary (for primary education), and over 115 % in Romania.

Cyprus and Ireland are particular cases since they award salary increases of 114 % and 120 % respectively, after 22 years' experience.

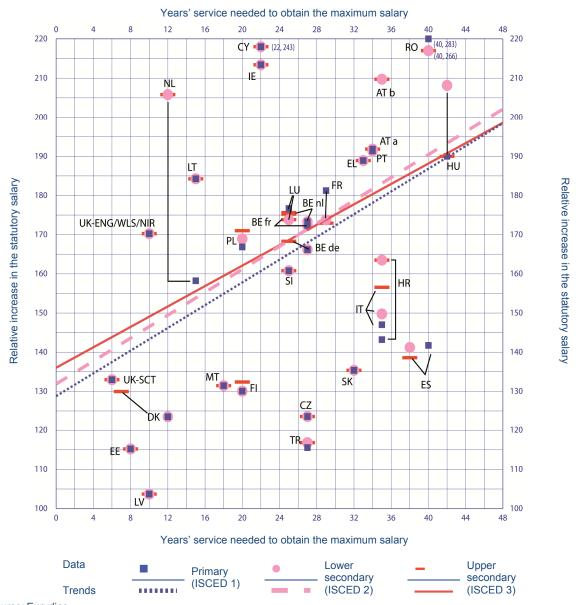
At all three education levels (ISCED 1, 2, and 3), the increase from the minimum to the maximum statutory salary is normally positively correlated to the length of service. The three countries with the greatest differences between the maximum and minimum salaries (more than 90 %) and the highest number of years needed to obtain it (34 years or more) are Hungary (secondary level), Austria and Romania.

Some countries do not have salary increases correlated to the number of years in the profession. This is the case, for example, in Sweden, where salaries are set after negotiations and are not specifically linked to the number of years in the profession. In Iceland, a combination of education, work experience and actual age determines the level of salaries. In Liechtenstein also, age is not the major factor in reaching the maximum basic statutory salary. Whilst a small proportion of the salary increase is based on age and years of service, the larger element is performance-based and index-related. In Montenegro, the average number of years needed to achieve the maximum salary is not prescribed by statute, but the length of service does contribute alongside other factors such as the level of teachers' education.

In the majority of countries, the relative increase in the statutory salary and the length of service needed to reach the maximum are the same for primary and secondary level. However, in some countries, while the number of years' service needed to obtain the maximum salary is the same, the relative increase in statutory salaries varies according to the education level.

The data shown in Figure 4 may partly explain why teaching may be more attractive at some stages of a career than others. Clearly, teachers whose salaries rise significantly throughout their entire career may be less inclined to leave the profession than those whose salaries do not progress much after the early years of teaching.

Figure 4: Relationship between the relative increase in statutory salaries in primary, lower secondary and upper secondary general education and the length of service needed to obtain the maximum salary (ISCED 1, 2 and 3), 2013/14



Source: Eurydice.

#### **Explanatory note**

The figure shows the relative increase in the statutory salary (calculated as the difference between the maximum and minimum values) and the number of years' service needed to obtain the maximum salary. The trend lines are obtained as a non-weighted linear regression between the two data sets. Only countries with both minimum and maximum statutory salaries and available data on the number of years' service needed to obtain the maximum salary are shown on the figure. Therefore, Germany, Sweden, Iceland, Liechtenstein, Montenegro, Former Yugoslav Republic of Macedonia and Norway are not shown.

#### Country specific notes

Ireland: Data shown are for teachers appointed on or after 1 February 2011.

**Spain**: The total amounts correspond to average salaries in public education, calculated as a weighted average of the salaries in the different Autonomous Communities. Only data on non *Catedráticos* teachers is shown.

**France**: At ISCED 1, the minimum and maximum salaries refer to the statutory wage of a *Professeur des écoles* and include an *indemnité de résidence*. At ISCED 2 or ISCED 3, minimum and maximum salaries refer to the statutory wage of a *Professeur certifié* and include a bonus for tutoring and bonus for extra teaching time.

Italy: Data is for teachers with a Laurea magistrale (Master's degree)

Austria: At ISCED 1, value is equal to Portugal (see rectangle instead of square for those two countries).

**Finland**: Maximum salaries may vary considerably depending on teachers' years of service and individual increments. The information shown provides an estimate of the annual basic gross maximum salary.

# Five years after the start of the economic crisis in Europe, the effects on teachers' salaries are still visible in many countries

Changes in statutory salaries are largely due to three factors: salary reforms in the education sector, adjustments to teachers' salaries to keep pace with the cost of living, and general salary changes across the whole public sector. However, the absolute change in salaries is not always translated into a real change due to simultaneous changes to the cost of living. Indeed, a real term change in teachers' statutory salaries is the main factors in determining whether they maintain their purchasing power.

By comparing salaries in 2009 with those of 2014 in real terms and in national currency, it is evident that teachers' minimum statutory salaries have been directly affected by the economic downturn in the majority of countries (see Figure 5). About half of European countries applied salary cuts or salary freezes for public employees during the period 2009-2014 for one or more years and as a consequence teachers registered a decrease in their purchasing power.

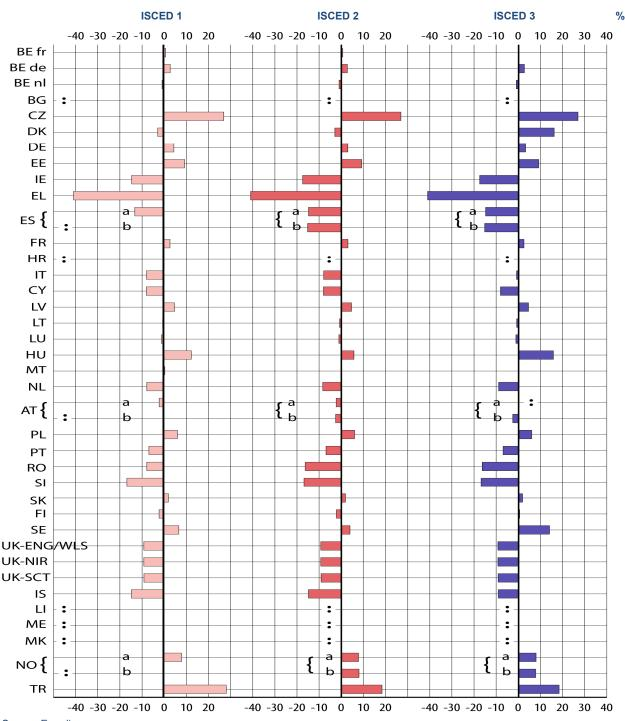
In few countries (Belgium – Flemish Community, Denmark (ISCED 1 and 2), Lithuania, Luxembourg, Austria, Finland (ISCED 1 and 2) and Italy (ISCED 3) the decrease is below 3 %. Cyprus, Italy (ISCED 1 and 2), the Netherlands, Portugal, Romania (ISCED 1) and the United Kingdom registered a decrease between 5 and 10 %. In Ireland, Spain, Romania (ISCED 2 and 3), Slovenia and Iceland, there is a greater decrease of between 13 and 17 %. Not surprisingly, the most significant falls are registered in the countries most affected by the economic crisis in recent years. This is the case particularly of Greece, the country with the greatest reduction (roughly 40 %).

These findings are mainly linked to the fact that in half of the European countries studied, governments applied the same policies in relation to teachers' salaries over the 2011/12 and 2012/13 academic years, with salary freezes and/or salary cuts being the tools most used by policy makers (<sup>6</sup>).

A third of the regions/countries studied registered an increase between 2009 and 2014. For nine regions/countries, namely Belgium (all three Communities), Germany (*Länder*), France, Latvia, Malta, Slovakia and Sweden (ISCED 2) the increase was below 5 %. Another four countries (Estonia, Sweden (ISCED 1), Poland and Norway) recorded an increase of between 5 and 10 %. The most significant positive changes are registered in Turkey (28,02 % for ISCED 1, 18,42 % for ISCED 2 and 3) and in the Czech Republic (22 % for ISCED 1, 2, and 3) as a result of the reform undertaken by the education authorities to merge the existing salary scales for teachers preserving the one with higher salary.

<sup>(6)</sup> See EACEA/Eurydice, 2013, Teachers' and School Heads' Salaries and Allowances in Europe. [Online] Available at: <a href="http://eacea.ec.europa.eu/education/eurydice/documents/facts">http://eacea.ec.europa.eu/education/eurydice/documents/facts</a> and figures/salaries.pdf [Accessed 01 July 2014].

Figure 5: Changes (in percentage) in the minimum gross annual statutory salary in real terms for teachers in primary, lower secondary and upper secondary general education (ISCED 1, 2 and 3), between 2009 and 2014



Source: Eurydice.

#### **Explanatory note**

National currencies	BE fr	BE de	BE nl	BG	CZ	DK	DE	EE	IE	EL	ES a	ES b	FR	HR	IT
ISCED 1 - 2009	30 137	29 787	31 125	:	192 350	320 885	41 101	8 478	32 599	22 193	31 997		24 098		25 050
ISCED 1 - 2014	30 335	30 598	30 820	:	244 200	311 567	42 891	9 260	27 814	13 104	27 754		24 724	8 692	23 048
Difference 2009 and 2014 ( %)	0.66	2.72	-0.98	:	26.96	-2.90	4.35	9.22	-14.68	-40.96	-13.26	:	2.60	:	-7.99
ISCED 2 - 2009	30 137	29 787	31 125	:	192 350	320 885	45 333	8 478	33 689	22 193	36 466	39 113	26 621		26 982
ISCED 2 - 2014	30 335	30 598	30 820	:	244 200	311 567	46 697	9 260	27 814	13 104	31 079	33 174	27 425	8 692	24 846
Difference 2009 and 2014 ( %)	0.66	2.72	-0.98	:	26.96	-2.90	3.01	9.22	-17.44	-40.96	-14.77	-15.18	3.02	:	-7.92
ISCED 3 - 2009	37 654	37 297	38 855	:	192 350	329 111	48 843	8 478	33 689	12 783	36 466	39 113	27 104		25 050
ISCED 3 - 2014	37 743	38 316	38 509	:	244 200	382 440	50 449	9 260	27 814	13 104	31 079	33 174	27 796	8 692	24 846
Difference 2009 and 2014 ( %)	0.24	2.72	-0.89	:	26.96	16.20	3.29	9.22	-17.44	-40.96	-14.77	-15.18	2.55		-0.81
National currencies	CY	LV	LT	LU	HU	MT	NL	AT a	AT b	PL	PT	RO	SI	SK	FI
ISCED 1 - 2009	25 976	4 387	13 124	71 300	1 712 236	18 198	34 969	30 494		21 523	23 043	13 926	20 211	6 606	32 452
ISCED 1 - 2014	23 885	4 610	13 030	70 450	1 922 004	18 254	32 225	29 802		22 805	21 458	12 833	16 810	6 732	31 699
Difference 2009 and 2014 ( %)	-8.05	4.62	-0.72	-1.19	12.25	0.31	-7.85	-2.27	:	5.95	-6.88	-7.85	-16.83	1.91	-2.32
ISCED 2 - 2009	25 976	4 387	13 124	80 714	1 817 495	18 198	37 336	30 494	33 612	24 233	23 043	16 311	20 211	6 606	34 993
ISCED 2 - 2014	23 885	4 610	13 030	79 844	1 922 004	18 254	34 230	29 802	32 767	25 687	21 458	13 655	16 810	6 732	34 235
Difference 2009 and 2014 ( %)	-8.05	4.62	-0.72	-1.08	5.75	0.31	-8.32	-2.27	-2.51	6.00	-6.88	16.28	-16.83	1.91	-2.17
ISCED 3 - 2009	25 976	4 387	13 124	80 714	1 817 496	18 198	37 565		33 612	27 383	23 043	16 311	20 211	6 606	36 083
ISCED 3 - 2014	23 885	4 610	13 030	79 844	2 105 928	18 254	34 230		32 767	29 043	21 458	13 655	16 810	6 732	36 303
Difference 2009 and 2014 ( %)	-8.05	4.62	-0.72	-1.08	15.87	0.31	-8.88		-2.51	6.06	-6.88	-16.28	-16.83	1.91	0.61
National currencies	SE	UK-I	NG/WLS	<b>3</b>	JK-NIR	UK-	SCT		IS	LI	ME	MK	NO a	NO b	TR
ISCED 1 - 2009	248 833	2	4 016		24 016	28	581		4 929 205		:	:	370 093		26 948
ISCED 1 - 2014	265 200	2	1 804		21 804	25	974		4 199 356	84 333	6 433	320 299	399 000		34 499
Difference 2009 and 2014 ( %)	6.58		-9.21		-9.21	-9	.12		-14.81	:	:	:	7.81	:	28.02
ISCED 2 - 2009	255 117	2	4 016		24 016	28	581		4 929 205		:	:	370 093	386 106	26 948
ISCED 2 - 2014	265 200	2	1 804		21 804	25	974		5 246 622	99 601	6 433	320 299	399 000	417 100	31 912
Difference 2009 and 2014 ( %)	3.95		-9.21		-9.21	-9.	.12		-14.81	:	:	:	7.81	8.03	18.42
ISCED 3 - 2009	257 630	2	24 016		24 016	28	581		4 975 906		:	:	386 106	418 874	26 948
ISCED 3 - 2014	294 000	2	1 804		21 804	25	974		4 527 264	91 971	6 433	334 270	417 100	451 800	31 912
Difference 2009 and 2014 ( %)	14.12		-9.21		-9.21	-9.	.12		-9.02	:	:	:	8.03	7.86	18.42
Source: Eurydico															

Source: Eurydice.

#### Country specific notes (Figure 5)

**Czech Republic**: Significant increases in the minimum salaries are due to the reform undertaken by the education authorities to merge the existing salary scales for teachers preserving the one with higher salary.

**Greece**: Statutory salaries for 2009 have been revised in Teachers' and School heads' Salaries and Allowances publication of 2011/12

Spain: (a) Data on salaries of non Catedráticos teachers; (b) Data on salaries at ISCED 2-3 of Catedráticos teachers.

France: At ISCED 3, the minimum salary refers to the statutory wage of a *Professeur certifié* and includes a bonus for tutoring and a bonus for extra teaching time.

Italy: At ISCED 3, (a) Data for teachers with a Laurea magistrale (Master's degree); (b) Data for teachers that have completed non-university studies.

Austria: At ISCED 2, (a) Data on salaries of Volksschule and Hauptschule teachers; (b) Data on salaries of Allgemeinbildende Höhere Schule teachers.

Finland: Salaries refer to 1 February 2010. Accordingly the deflator used refers to HICP in 2010 instead of 2009.

Sweden: Data are from the 2012/13 school year.

Liechtenstein: Data on HICP not available.

**Norway**: At ISCED 2, **(a)** Data on teachers with 4 years' initial training; **(b)** Data on teachers with 5 years' initial training. At ISCED 3, **(a)** Data on teachers with 5 years' initial training; **(b)** Data on teachers with 6 years' initial training.

#### The majority of countries registered an increase in teachers' salaries in 2013/14

In 2013/14 the majority of countries registered an increase in teachers' salaries compared with 2012/13, with salary reforms and adjustments to the cost of living cited as the main reasons. However in many countries teachers' salaries in real terms are still below 2009 levels (see previous section).

In 2013/14, thirteen countries had no significant change (less than 1 %). Of those thirteen, only few apply a salary freeze (Czech Republic, Ireland, Italy, Lithuania, the Netherlands and Liechtenstein). Spain registered a small decrease (less than 1 %) as a result of a new method of calculation used for teachers' salaries. In Slovenia, new measures introduced on 1 June 2013 and lasting until 31 December 2014 are intended to reduce the basic salaries of all public employees, reduce some salary allowances permanently, freeze promotions to higher salary grades and titles, and freeze some regular salary allowances. Furthermore, in 2013, teachers and school heads above a certain salary grade (41) received no holiday payment.

Three countries registered a salary decrease of more than 1 % (Greece, Cyprus and Portugal until May 2014). In Greece, teachers' statutory salaries decreased due to a general salary adjustment for all public employees agreed for the period 2012-2015. In Cyprus a 10 % reduction was imposed in 2013 (this is the reason why there is a 8.05 % reduction in the minimum annual statutory basic salaries compared to 2009). In Portugal, due to the economic crisis, teachers also suffered a salaries reduction, alike all public employees. However, in June 2014, these reductions were suspended due to a Decision of the Constitutional Court (Decision number 413/2014).

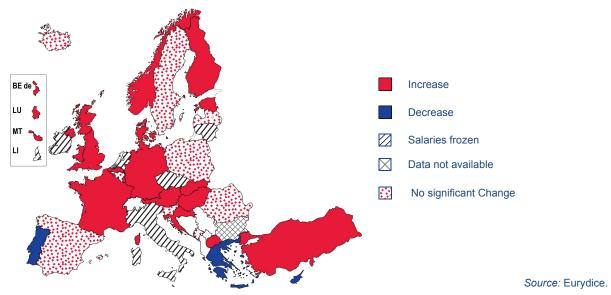
A quarter of countries granted an increase in salaries to all public employees in 2013/14, including teachers. Luxembourg implemented an automatic indexation of salaries. In Malta, the collective agreement for all public service employees that came into force in October 2012 granted a 2.5 % annual salary increase for the years between 2011 and 2016. In Finland, statutory salaries are based on a collective agreement that is valid for two years at a time. The last raise came into force in July 2014.

Salary increases in another quarter of countries are the result of specific reforms to teachers' salaries or other specific reasons. In Belgium – German-speaking Community, the starting salary of newly appointed teachers increased on 1 September 2013 (a total increase of 10 %, with 3 % in September 2009, 6 % in September 2013 and 1 % in September 2014). At the same time, however, the Parliament adopted a 'Crisis Decree' in July 2012, which included, amongst other education measures, a temporary reduction in salaries of 2 % (1 % in January 2013 and 1 % in January 2014). In Poland, although teachers' statutory salaries did not change in the 2013/14 school year, a small indirect increase in maximum salaries is registered due to the increase in the 13th month payment.

The increase in the 13th month payment is a consequence of the increase in teachers' salaries on 1 September 2012 by 3.8 % (the13th month payment is paid out for the previous year).

Five countries, namely, France, Croatia, Hungary, Austria, and the United Kingdom that had applied salary freezes in 2012/13 experienced an increase in 2013/14. In France although the salary freeze (in the sense of an index point freeze) has remained in force since 2010, an increase in teachers' salaries resulted from adjustments made to the bottom of the pay scale at the start of the teaching career (three slights adjustment since 2011). In Croatia, a government decision introduced in April 2014 increased the complexity coefficients for the calculation of teachers' salaries. In the United Kingdom, a 1 % pay uplift for all teachers in post on or after 1 September 2013, and a 1 % uplift in all allowances was also awarded. This 1 % uplift reflects the Government's average uplift, which applies across the public sector.

Figure 6: Changes in teachers' statutory salaries in absolute terms in the public sector in 2013/14 compared with the previous year (ISCED 0, 1, 2 and 3)



#### **Explanatory note**

The figure presents the absolute changes (increases and decreases) in the gross annual statutory salary for teachers in 2013/14 compared with the previous year without taking inflation into consideration. Only changes of 1 % or higher on a year to year basis are considered for increase or decrease.

The basic gross annual statutory salary is defined as the amount paid by the employer in a year. It includes the basic statutory salary together with any general increases to salary scales, the 13th month and holiday-pay (where applicable) excluding employers' social security and pension contributions. This salary <u>does not include other salary allowances or financial benefits</u> (related, for example, to further qualifications, merit, overtime, additional responsibilities, geographical location, teaching classes in challenging circumstances, or accommodation, health or travel costs).

For Portugal the decrease relates to the period from January until May 2014, since in June 2014, salary reductions were suspended due to a Decision of the Constitutional Court (Decision number 413/2014).

For information regarding decision-making levels, see Figure 1.

#### **Country specific notes**

For additional information and country specific notes please refer to the detailed national fiches under the section 'Salary increase/decrease' in Part II of the document.

#### Almost all European countries pay allowances to teachers

Teachers' basic salaries generally increase along with their length of service (see Figure 4). However, various allowances may be added to the basic salary, and these can make up a considerable proportion of teachers' take-home pay. Additional allowances may be granted for: extra qualifications; as a result of performance management procedures based on appraisals of teachers' work and/or students' examination results; for teaching in challenging circumstances or working with students with special needs; for teaching in remote or expensive geographical areas; as well as for overtime worked.

For ten countries (Belgium – all three communities, Greece, Spain, France, Croatia, Luxembourg, Malta, Hungary, the Former Yugoslav Republic of Macedonia and Turkey), the allowances are decided by the top/central level. Conversely, in Italy and in the Netherlands, the decision on allowances is taken at school level. In the remaining countries, decision-making is shared, involving the central/top level and/or local authorities and/or school.

Almost one third of countries/regions offer all or almost all of the types of allowances mentioned above. At the other end of the spectrum, in education systems such as in Belgium (French and Flemish Communities), Portugal, the United Kingdom (Scotland) and Liechtenstein, only one or two of these allowances exist. Since January 2013, Cyprus has no longer provided any allowances to teachers due to budgetary restrictions.

Allowances for **formal qualifications higher than the minimum required** for being a fully qualified teacher (i.e. Master's degree, research degree or Doctorate) are provided in the majority of education systems. Generally, the top-level education authorities define the types and amounts of allowances. However, in some countries, these allowances are established on the basis of local/school agreements. The highest annual allowances for extra qualifications can be seen in Ireland, where teachers appointed prior to 5 December 2011 can receive up to EUR 6 140, and those appointed from 5 December 2011 to 1 February 2012 up to EUR 4 416. However, no qualification allowances are payable to teachers appointed for the first time on or after 1 February 2012. In Belgium (French and German-speaking Communities), if teachers in primary and lower secondary education complete a specific Master's degree, they are paid at the same salary level as upper secondary school teachers, for whom the qualification is a requirement. In Turkey, teachers with a Master's degree move up one level on the salary scale and teachers with a Doctorate move up two levels.

**Continuing professional development** (CPD) is considered as a professional duty for teachers in the great majority of European countries. In some countries, for example in Lithuania, Poland, Romania and Slovenia, CPD participation is, moreover, a prerequisite for career advancement and salary increases (<sup>7</sup>). Only about a quarter of countries/regions provide teachers with financial allowances for obtaining further qualifications through CPD.

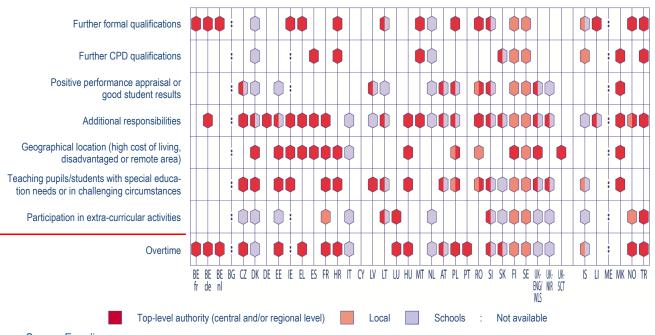
In more than a third of the countries/regions, teachers may be rewarded for the quality or value of their work by additional payments following a **performance appraisal or based on their students' examination results**. In the Czech Republic, this allowance is usually 2.9 % of the statutory salary. In Slovenia, the allowance, defined by law, is linked to work performance and it varies between 2 % and 5 % of the basic annual salary for regular work. However, as a consequence of the economic crisis, neither teachers nor school heads receive this. In the Former Yugoslav Republic of Macedonia, an allowance for excellent and outstanding teachers is paid in primary education (EUR 17-35) and in secondary (EUR 18-36). Austria also awards a bonus (lump sum) for outstanding performance or

24

<sup>(7)</sup> See EACEA/Eurydice, 2013, Key Data on Teachers and School Leaders in Europe. [Online] Available at: http://eacea.ec.europa.eu/education/eurydice/documents/key data series/151EN.pdf [Accessed 15 July 2013].

involvement in particularly successful projects. In Poland, a specific 'motivation incentive' is granted by the school head, in agreement with the local authorities, for good teaching, for introducing effective innovation into teaching practices, strong commitment to teaching activities and for exceptional performance in carrying out tasks and duties. Finally, in the United Kingdom (England, Wales and Northern Ireland), each school carries out a performance appraisal and, subject to this being satisfactory, teachers move up the pay scale. In cases of outstanding performance, they may move 2 points up the scale.

Figure 7: Salary allowances and complementary payments for teachers in public schools, with the levels of authority responsible for decision-making (ISCED 0, 1, 2 and 3), 2013/14



Source: Eurydice.

#### **Explanatory note**

See definitions of each type of allowance in Part III: Definitions.

#### **Country specific notes**

Belgium (BE fr): Overtime allowances only apply to teachers on courses in promotion sociale.

Spain: Salary allowances for geographical location apply only in some Autonomous Communities

**Poland**: Decisions on teachers' allowances for 'positive performance appraisal or good student results' and 'additional responsibilities' can also be taken at local level.

Sweden: Salary increases are negotiated on an individual basis. The criteria used may include those listed above or others; it is a matter decided at local level.

Almost all European countries give teachers financial allowances when they are willing to assume additional responsibilities. These activities can include the supervision of pupils after class, participation in school management, provision of support to other teachers, serving as a head of department, membership of selection or examination committees, participation in national or international bodies, or the organisation of teaching materials. Allowances for additional responsibilities are allocated both by the top-level authority for some of the regulated activities as well as at school level for specific tasks which fall within the scope of the school's autonomy for managing delegated budgets. In Finland and Sweden, they are allocated at local level.

Nearly half of the countries/regions examined provide financial allowances related to the **geographical location of the school** in which teachers work. These allowances, defined by central/top-level authorities, generally take the form of incentives intended to encourage teachers to accept posts in remote or rural areas (Denmark, Estonia, Greece, Spain, Poland, Romania, Finland

and the United Kingdom (Scotland); or socially disadvantaged regions with high levels of social exclusion, or a high proportion of pupils from minority ethnic or linguistic backgrounds (Ireland, Spain, France, Italy and Hungary). However, two countries (France and the United Kingdom (England)) provide allowances for economic reasons i.e. to compensate teachers for working in capital cities or other areas with an above average cost of living.

The majority of countries/regions provide financial allowances for teachers who teach pupils with learning difficulties or special educational needs in mainstream classes. While allowances for teaching pupils with SEN are the most common, other types of allowances are also available such as those for teaching children with language difficulties, children of different ages in the same class, or pupils with low levels of attainment. In Slovenia, for example, allowances are provided for teaching bilingual classes. In Sweden, the presence in a class of pupils with learning difficulties or special needs may be taken into account in individual salary negotiations. The allowances are sometimes calculated as a percentage of the statutory salary, as in Estonia, Croatia, Latvia, Lithuania, Hungary, Romania and Slovenia, or awarded as a lump sum (as in Austria). In the United Kingdom (all four jurisdictions), while the range of the amounts awarded (between EUR 2 466 and 4 850) are centrally determined, schools are free to appoint individuals to these roles and allocate an appropriate point on the range (8). Schools may also offer recruitment and retention points for those working in challenging circumstances for a fixed period of up to three years (minimum: EUR 1 468 and maximum: EUR 2 885).

In some countries, participation in extra-curricular activities is remunerated as overtime but in others specific allowances are granted for this type of work. For example, in Slovenia, teaching outdoor classes (šola v naravi) is remunerated by up to an extra 20 % of the basic salary for six hours per day in primary and lower secondary education. In addition, for workshops, sports and other extracurricular activities (interesne dejavnosti), EUR 11.94 per hour is paid at all levels of compulsory education.

Furthermore, teachers in many European countries (except Germany, Cyprus, Latvia, Lithuania, Malta, Romania, Sweden, the United Kingdom (Scotland), Republic of Macedonia and Liechtenstein), receive additional payments for working overtime, i.e. working time which exceeds the number of working hours specified in the contract of employment or conditions of service. In many cases, the hourly overtime rate is defined by top-level authorities as a specific percentage of the basic salary per hour. In Greece and Turkey, a specific fixed amount is determined by the top-level authorities. In the United Kingdom (England, Wales and Northern Ireland) the payment of overtime, decided at school level, is made only in very specific circumstances in relation to participation in CPD or learning activities outside the school day.

#### Conclusion

In almost all countries, top level authorities set teachers' basic statutory salaries in public schools. However, in nearly all Nordic countries, local authorities alone or together with top level authorities have this responsibility. Salaries in private grant-aided schools generally follow the rules applied in the public sector. In private independent schools, salaries are defined on an individual and contractual basis but always follow national labour legislation/codes of practice.

In the majority of countries/regions, teachers' minimum annual statutory salary for primary and lower secondary education levels is lower than the GDP per capita. For upper secondary education, this is also the case in half of the countries studied. With regard to maximum gross statutory salaries, they are higher than per capita GDP at all educational levels in most countries.

The minimum basic statutory salary for school heads in primary and lower secondary education is higher than the GDP per capita in almost all countries. The same is true for upper secondary education, where school heads are better remunerated than those in lower education levels, and only a few countries register a minimum salary lower than GDP per capita.

The relative increase in teachers' salaries is correlated to the number of years' service needed to reach the maximum salary in the majority of countries. Some countries such as Hungary (secondary level), Austria and Romania, reveal a large difference between maximum and minimum salaries, and the length of service needed to reach the maximum salary is very high; in others, like Denmark, Estonia, Latvia and the United Kingdom (Scotland), the difference between maximum and minimum salaries as well as the length of service needed to reach the maximum salary are both relatively small.

In almost all European countries, policies in relation to teachers' salaries changed between 2012/13 and 2013/14. Whereas in about half of the countries, salary freezes or salary cuts for public employees were applied during the period 2012/13 due to the effects of the financial and economic crisis and the pressure on public finances, in 2013/14 a majority of countries (two-third) registered an increase in teachers' salaries, citing salary reforms and adjustments for the cost of living as the main reasons.

However, the trend in the minimum gross annual statutory salary between 2009 and 2014 shows a decrease in statutory salaries in real terms in a large number of countries. Indeed, in the last few years, teachers' gross statutory salaries have been directly affected by the economic downturn in many countries.

Almost a third of the countries/regions examined offer salary allowances and complementary payments for all or nearly all of the following reasons: further formal qualifications, further CPD qualifications, positive performance appraisal or good student results, additional responsibilities, geographical location, teaching pupils with special educational needs or in challenging circumstances and participation in extra-curricular activities. The two reasons most often cited across Europe are 'additional responsibilities' and 'overtime', while 'further CPD qualifications' and 'positive performance appraisal or good students results' are the least common.

#### **PART II: NATIONAL DATA SHEETS**

Belgium (French Community)	30
Belgium (German-speaking Community)	32
Belgium (Flemish Community)	34
Czech Republic	36
Denmark	38
Germany/Länder, 2012/13	40
Estonia	42
Ireland	44
Greece	46
Spain	48
France	50
Croatia	52
Italy	54
Cyprus	56
Latvia	58
Lithuania	62
Luxembourg	64
Hungary	66
Malta	68
The Netherlands	70
Austria	72
Poland	74
Portugal	76
Romania	78
Slovenia	80
Slovakia	82
Finland	84
Sweden, 2012/13	86
United Kingdom (England and Wales)	88
United Kingdom (Northern Ireland)	90
United Kingdom (Scotland)	92
Iceland	94
Liechtenstein	96
Montenegro	98
Former Yugoslav Republic of Macedonia	100
Norway	102
Turkey	104

#### **BELGIUM (FRENCH COMMUNITY)**

#### **TEACHERS**

# Decision making levels for setting teachers' basic statutory salaries in public schools Pre-primary education Central level Primary education Central level General lower secondary education Central level General upper secondary education Central level The community level is referred to as the central level.

## Salaries in the private sector

Teachers' basic statutory salaries are defined for public and private grantaided schools using the same methods. Private independent schools determine their basic statutory salaries themselves.

# Annual gross salaries of full time fully qualified teachers in public schools

**Basic statutory salary** Average actual salary **Minimum Maximum EUR EUR EUR Pre-primary** 30 335 52 271 No data **Primary** 30 335 52 271 No data Lower secondary 30 335 52 271 No data 37 743 No data **Upper secondary** 66 140

The average number of years that a reference teacher must complete to obtain the maximum basic statutory salary is: 27 years for pre-primary, primary and lower secondary education and 25 years for upper secondary education.

Data on gross annual statutory salaries are from the Ministry of the French Community. The amounts for 2012/13 are the minimum and maximum basic statutory salaries implemented by the index of January 2013.

### Salary increase/decrease

#### 2013/14:

No change :

In 2013/14, no index has been implemented on the gross annual salary. Previous index has been implemented in January 2013, which increased the basic gross salary by 2 %.

However, an index has been implemented on the end of year allocation, which increased the fix part of this allocation by 5,4 euros.

for teachers	Decision making levels
Further formal qualifications	Central
Bachelor degree is required for pre-primary, primary and lower secondary school teachers complete in addition a specific master degree, they will defined for upper secondary school teachers for whom a master degree is rec	receive a salary that is
Not applicable	
Positive teaching performance appraisal or students' results	
Not applicable	
Additional responsibilities	
Not applicable	
Geographical location (high cost of living, disadvantaged or remote area	)
Not applicable	
Teaching pupils/students with special education needs or challengin	g circumstances
Not applicable	
Participation in extracurricular activities	
Not applicable	
Overtime	Central
Only for teaching in courses in social advancement education	

Salary allowances

#### **BELGIUM (FRENCH COMMUNITY)**

#### **SCHOOL HEADS**

#### **Decision making levels for setting** school heads' basic statutory salaries in public schools **Pre-primary education** Central level **Primary education** Central level **General lower secondary education** Central level General upper secondary education Central level The community level is referred to as the central level.

#### Salaries in the private sector

School heads' basic statutory salaries are defined for public and private grant-aided schools using the same methods. Private independent schools determine their basic statutory salaries themselves.

Annual gross salaries of full time fully qualified school heads in public schools			
	Basic statutory salary	Ave	

rage actual Minimum Maximum salary **EUR EUR EUR** Pre-primary, < 72 pupils 34 576 59 225 No data Pre-primary, 72-140 pupils 36 014 60 663 No data Pre-primary, 141-209 pupils 37 451 62 100 No data Pre-primary, > 209 pupils 38 889 63 537 No data Primary, < 72 pupils 34 576 59 225 No data Primary, 72-140 pupils 36 014 60 663 No data Primary, 141-209 pupils 37 451 62 100 No data Primary, > 209 pupils 38 889 63 537 No data Secondary D1 only 38 882 66 140 No data Secondary D1+D2+D3 or D2+D3 49 436 78 921 No data

Data on gross annual statutory salaries are from the Ministry of the French Community. The amounts for 2012/13 are the minimum and maximum basic statutory salaries implemented by the index of January 2013.

Salary allowances for school heads	Decision making levels
Further formal qualifications	
Not applicable	
Further CPD qualifications	
Not applicable	
Positive teaching/management performance appraisal	
Not applicable	
Additional responsibilities	
Not applicable	
Geographical location (high cost of living, disadvantaged or remote area)	
Not applicable	
Teaching/coordinating classes with pupils/students with special education needs or challenging circ	cumstances
Not applicable	
Participation in extracurricular activities	
Not applicable	
Overtime	
Not applicable	

#### **BELGIUM (GERMAN-SPEAKING COMMUNITY)**

#### **TEACHERS**

# Decision making levels for setting teachers' basic statutory salaries in public schools Pre-primary education Primary education Central level General lower secondary education General upper secondary education The community level is referred to as the central level.

# Salaries in the private sector

Teachers' basic statutory salaries are defined for public and private grant-aided schools using the same methods.

Annual gross salaries of full time fully qualified teachers in public schools		The average number of years that a reference teacher must complete to obtain the maximum			
	Basic statutory salary		Average actual	basic statutory salary is: 27 years for pre-primary, primary and	
	Minimum	Maximum	salary	lower secondary education and 25 years for upper secondary	
	EUR	EUR	EUR	education.	
Pre-primary	30 598	50 850	No data	Data on gross annual statutory	
Primary	30 598	50 850	No data	salaries are from the Ministry of the German-speaking Commu-	
Lower secondary	30 598	50 850	No data	nity and correspond to the indexed gross salary on January	
Upper secondary	38 316	64 491	No data	2013 (index = 1.6084).	

#### Salary Salary allowances increase/decrease for teachers **Decision making levels** 2013/14: Further formal qualifications Bachelor degree is required for pre-primary, primary and lower secondary school teachers. If these ↑: General salary adjustment to school teachers complete in addition a master degree, they will receive a salary that is defined for the rise in cost of living for all public upper secondary school teachers for whom master degree is required. and private employees **Further CPD qualifications** I.: Reform of teachers' salaries Not applicable Positive teaching performance appraisal or students' results In accordance to the Decree to Not applicable upgrade the teacher profession of 21 April 2008, the starting salary of Central Additional responsibilities new arrived teachers increased on 1 September 2013 (increase of 10 % in total: 3 % in September Fixed amounts Geographical location (high cost of living, disadvantaged or remote area) 2009, 6 % in September 2013 and 10 % in September 2014). At the Not applicable same time however due to the Reform of teachers' salaries, on 16 Teaching pupils/students with special education needs or challenging circumstances July 2012, the Parliament of the Not applicable German-speaking Community of Belgium has adopted a 'Crisis Participation in extracurricular activities decree' which includes, within other Not applicable measures in the education sector, a temporary reduction of salaries. **Overtime** Central They are reduced by a total of 2 % (1 % in January 2013 and 1 % in % of the basic salary January 2014). The reduction shall be taken back in two stages in January 2018 and January 2019.

#### **BELGIUM (GERMAN-SPEAKING COMMUNITY)**

#### **SCHOOL HEADS**

Decision making levels for setting school heads' basic statutory salaries in public schools			
Pre-primary education	Central level		
Primary education	Central level		
General lower secondary education	Central level		
General upper secondary education Central level			
The community level is referred to as the central level.			

# Salaries in the private sector

Teachers' basic statutory salaries are defined for public and private grant-aided schools using the same methods.

school heads in public schools			
	Basic state	Average actual	
	Minimum Maximum		salary
	EUR	EUR	EUR
Pre-primary	39 035	64 490	No data

64 490

77 239

77 239

39 035

47 830

47 830

**Primary** 

Lower secondary

**Upper secondary** 

Annual gross salaries of full time fully qualified

Data on gross annual statutory salaries are from the Ministry of the German-speaking Community. School heads of secondary education institutions receive an additional bonus depending on the number of students in the school:

- schools with more than 600 pupils: EUR 424.20 x 12 months x 1.6084 (index) = EUR 8 187.40 per year;
- schools with less than 600 pupils: EUR 282.74 x 12 months x 1.6084 (index) = EUR 5 457.11 per year.

Nursery school and primary school constitute the so-called elementary school (Grundschule). Each elementary school has a school head. In secondary school, the school head is responsible for lower and upper secondary school. The minimum salary for school heads in secondary school is very high, as it takes at least 19 years in service to become a school head.

#### Salary allowances for school heads **Decision making levels Further formal qualifications** Not applicable **Further CPD qualifications** Not available Positive teaching/management performance appraisal Not applicable **Additional responsibilities** Central Fixed amounts Geographical location (high cost of living, disadvantaged or remote area) Not applicable Teaching/coordinating classes with pupils/students with special education needs or challenging circumstances Not applicable Participation in extracurricular activities Not applicable **Overtime** Not applicable

No data

No data

No data

#### **BELGIUM (FLEMISH COMMUNITY)**

#### **TEACHERS**

# Decision making levels for setting teachers' basic statutory salaries in public schools

Pre-primary education

Central level

Primary education

Central level

General lower secondary education

Central level

General upper secondary education

Central level

The community level is referred to as the central level.

### Salaries in the private sector

Teachers' basic statutory salaries are defined for public and private grant-aided schools using the same methods. Private independent schools determine their basic statutory salaries themselves. Information on the basic statutory salary used in private independent schools not available.

# Annual gross salaries of full time fully qualified teachers in public schools

**Basic statutory salary** Average actual Minimum Maximum salary **EUR EUR EUR** 30 820 53 409 44 375 **Pre-primary** 30 820 44 908 **Primary** 53 409 Lower secondary 30 820 53 409 43 980 57 294 **Upper secondary** 38 509 67 631

The average number of years that a reference teacher must complete to obtain the maximum basic statutory salary is: 27 years for pre-primary, primary and lower secondary education and 25 years for upper secondary education.

Data on gross annual statutory salaries are calculated for the school year 2013/14. The data contain the gross payments as regulated by decrees and resolutions (and multiplied by the index of January 2014).

Data on average salaries are from the Database of the Ministry of Education. Only full-time teachers aged 25 to 64 in public schools with a permanent appointment in school year 2012/13 are taken into account in the overall annual actual gross salary. For secondary education, teachers with a permanent appointment in general education in public schools are taken into account.

### Salary increase/decrease

#### 2013/14:

↑: General salary adjustment to the rise in cost of living for all public and private employees

In 2013/14, an index has been implemented on the end of year allowance.

#### Salary allowances for teachers **Decision making levels** Central Further formal qualifications Different fixed amounts according to different qualifications: min EUR 43,05 per month; max EUR 129,17 per month **Further CPD qualifications** Not applicable Positive teaching performance appraisal or students' results Not applicable Additional responsibilities Not applicable Geographical location (high cost of living, disadvantaged or remote area) Teaching pupils/students with special education needs or challenging circumstances Not applicable Participation in extracurricular activities Not applicable **Overtime** Central Maximum - 140 % of the basic salary Nothing has been changed in the regulation of getting salary allowances for the teachers since the school year 2010/11.

#### **BELGIUM (FLEMISH COMMUNITY)**

#### **SCHOOL HEADS**

## Decision making levels for setting school heads' basic statutory salaries in public schools

Pre-primary education

Central level

Primary education

Central level

General lower secondary education

Central level

Central level

Central level

The community level is referred to as the central level.

or not

## Salaries in the private sector

School heads' basic statutory salaries are defined for public and private grant-aided schools using the same methods. Private independent schools determine their basic statutory salaries themselves. We do not have information on the school heads' basic statutory salary in private independent schools.

## Annual gross salaries of full time fully qualified school heads in public schools

ļ!	Basic stati	utory salary	Average
	Minimum	Maximum	actual salary
	EUR	EUR	EUR
Pre-primary	40 405	68 333	63 181
Primary (in Brussels, (< 180 pupils/100 pupils)	40 405	62 993	62 982
Primary (>= 350 pupils)	45 745	68 333	62 982
Lower secondary	45 745	68 333	64 751
Upper secondary	53 434	82 556	76 500

Data on gross annual statutory salaries are for the school year 2013/14. For pre-primary and primary schools, there are different school heads' basic salaries for schools with less than 180 pupils (less than 100 pupils in Brussels), from 180 to 349 pupils (from 100 to 349 pupils in Brussels) and equal to or more than 350 pupils.

In lower and upper secondary schools, there are different scales depending on whether or not the school head has teaching responsibilities. The scales mentioned are those without teaching responsibility. There is also a distinction between schools with specific profiles in vocational education, artistic education, etc. The data contain the brute payments as regulated by the decrees and resolutions (and multiplied by the index of January 2014). Data on average actual salaries are from the Database of the Ministry of Education for salary payments. Ref. year: 2012/13 school year. Only school heads aged 25 to 64 in public schools with a fulltime are taken into account in the overall annual actual gross salary. Information on the basic or actual statutory salaries used in the independent private schools not available.

#### Salary allowances for school heads Decision making levels **Further formal qualifications** Central Different fixed amounts according to different qualifications: min EUR 43.05 per month; max EUR 129.17 per month **Further CPD qualifications** Not applicable Positive teaching/management performance appraisal Not applicable Additional responsibilities Not applicable Geographical location (high cost of living, disadvantaged or remote area) Teaching/coordinating classes with pupils/students with special education needs or challenging circumstances Participation in extracurricular activities Not applicable **Overtime** Not applicable School heads that get the gualification from 1 September 2010 on do not get the allowances anymore. If they have got it before 1 September 2010, the allowance can still be granted. According to the individual situation of the school head, the school head is awarded a salary allowance

CZECH REPUBLIC TEACHERS

## Decision making levels for setting teachers' basic statutory salaries in public schools

## Pre-primary educationCentral levelPrimary educationCentral levelGeneral lower secondary educationCentral levelGeneral upper secondary educationCentral level

## Salaries in the private sector

Teachers' salaries in private schools are contractual. However, they are regulated by the Labour Code and the minimum level of pay defined by Government is guaranteed.

Annual gross	salaries of full time fully qualified teachers in public schools						The average number of
		Basic st mum	atutory sala Maxin			e actual ary	years that a reference teacher must complete to obtain the maximum basic
	CZK	EUR	CZK	EUR	CZK	EUR	statutory salary is: 27 years.
Pre-primary	180 000	6 557	279 000	10 164	267 594	9 748	Data on gross annual
Primary	244 200	8 896	301 800	10 995	311 663	11 354	statutory salaries are from Nařízení vlády o platových
Lower secondary	244 200	8 896	301 800	10 995	311 054	11 332	poměrech zaměstnanců ve
Upper secondary	244 200	8 896	301 800	10 995	327 248	11 922	veřejných službách a správě

(Nařízení vlády) [Government regulation on pay terms of employees in public services and administration (Government regulation)]: 6. 12. 2006, 564/2006 Sbírka zákonů ČR, částka sbírky 184/2006, příloha 5. (http://portal.gov.cz/app/zakony/?path=/portal/obcan/). Statutory salaries are based on salary scales 8-11 for ISCED 0 and salary scales 11-12 for ISCED 1-3. Ref. date: April 2014.

Data on average actual salaries are from the National information system of salaries (Ministry of Finance of the Czech Republic). Ref. year: 2013. The data concerned are provided within the statistical survey by public schools and school facilities twice a year.

## Salary increase/decrease

#### 2013/14:

No change: salaries frozen

No cuts or increase were applied to the statutory salaries in 2013/14. However. there was an increase of financial budget for teachers' salaries allocated from central level for 2014. This results in a growth of teachers' individual salary allowances, respectively in a growth of average actual teachers' salaries. The actual increase for teacher depends on the lower decision making levels.

#### Salary allowances for teachers

Decision making levels

#### **Further formal qualifications**

Not applicable

#### **Further CPD qualifications**

Not applicable

#### Positive teaching performance appraisal or students' results

Central | School

Individual allowance, up to 50 % (in exceptional cases up to 100 %) of the highest salary steps in the given category (usually the individual allowance amounts to 2.9 % of the gross salary).

#### **Additional responsibilities**

Central

- 1) Leadership of other employees set in a percentage of the highest salary steps in the given category: 5-40 % according to the level of leadership.
- 2) Supervision of pupils who are exposed to a heightened risk of injury due to use of machines, tools and apparatus: CZK 400-1 000 monthly.
- 3) Allowance for a 'class teacher': CZK 400-1 000 monthly.
- 4) Performance of specialized activities which requires further qualifications (coordination in the area of ICT, developing and co-ordination of School Framework Programmes, prevention of socially pathologic phenomena and activities related to the environmental education and to the spatial orientation of visually disabled children and pupils): CZK 1 000-2 000 monthly.

Geographical location (high cost of living, disadvantaged or remote area)

Not applicable

#### Teaching pupils/students with special education needs or challenging circumstances

Central

- 1) Teachers working with pupils/students with special educational needs in special schools, classes or groups (i.e. in those specially designed for these pupils/students): CZK 600-2 000 monthly.
- 2) Teachers working in classes with pupils of different age: CZK 600-2 000 monthly

#### Participation in extracurricular activities

School

Individual allowance

#### Overtime

Central

An allowance equal to a double of the hourly average earnings for every hour of direct teaching.

The definition of a system of additional salary components is the responsibility of the central government. School heads are responsible for duties allocation among teachers and for the individual allowances and bonuses. Teachers working with pupils with special educational needs integrated to a mainstream school do not have a legal right to any special allowance compared to the teachers of special classes and schools, but the school head can grant them an individual allowance.

#### CZECH REPUBLIC SCHOOL HEADS

## Decision making levels for setting school heads' basic statutory salaries in public schools Pre-primary education Central level General lower secondary education General upper secondary education Central level Central level Central level

## Salaries in the private sector

School heads' basic statutory salaries in private schools are contractual and are the responsibility of the school owner.

## Annual gross salaries of full time fully qualified school heads in public schools

	SCHOOL	neaus m	public 5	CHOOLS		
	Ва	asic statu	ıtory sala	ry	Average	e actual
	Mini	mum	Maxi	mum	sal	ary
	CZK	EUR	CZK	EUR	CZK	EUR
Pre-primary	180 000	6 557	279 000	10 164	388 040	14 136
Primary	244 200	8 896	325 200	11 847	481 395	17 537
Lower secondary	244 200	8 896	325 200	11 847	481 395	17 537
Upper secondary	244 200	8 896	325 200	11 847	524 823	19 119

Statutory salaries are based on fully qualified teachers' salary scales 8-11 for ISCED 0 and salary scales 11-13 for ISCED 1-3. School heads receive in addition allowance for leadership (5-60 % of a teachers' salary according to the level of leadership), which is not included in the table.

Data on average actual salaries are from the National information system of salaries (Ministry of Finance of the Czech Republic). Ref. year: 2013. The data concerned are provided within the statistical survey by public schools and school facilities twice a year. There is a change in data collection methodology: due to the implementation of classification CZ-ISCO, it is not possible to divide salaries of school heads and deputy directors.

#### Salary allowances for school heads

**Decision making levels** 

#### **Further formal qualifications**

Not applicable

#### **Further CPD qualifications**

Not applicable

#### Positive teaching/management performance appraisal

Central | Regional | Local

Individual allowance for particular school heads set by the founder of the school: up to 50 % (in exceptional cases up to 100 %) of the highest salary steps in the given category (usually the individual allowance amounts to 9.0 % of the gross salary).

#### Additional responsibilities

- 1) Supervision of pupils who are exposed to a heightened risk of injury due to the use of machines, tools and apparatus: CZK 400-1 000 monthly.
- 2) Allowance for a 'class teacher': CZK 400-1 000 monthly.
- 3) Performance of specialized activities which requires further qualifications (coordination in the area of ICT, developing and co-ordination of School Framework Programmes, prevention of socially pathologic phenomena and activities related to the environmental education and to the spatial orientation of visually disabled children and pupils): CZK 1 000-2 000 monthly.

Geographical location (high cost of living, disadvantaged or remote area)

Not applicable

#### Teaching/coordinating classes with pupils/students with special education needs or challenging circumstances

Central

Central

Central

- 1) Teachers working with pupils/students with special educational needs in special schools, classes or groups (i.e. in those specially designed for these pupils/students): CZK 600-2 000 monthly.
- 2) Teachers working in classes with pupils of different age: CZK 600-2 000 monthly.

#### Participation in extracurricular activities

Central | Regional | Local

Individual allowance

Overtime

An allowance equal to the double of the house everage earnings for every bour of direct teaching.

An allowance equal to the double of the hourly average earnings for every hour of direct teaching.

School heads' allowances are set by the body which appoints them to the position.

**DENMARK** TEACHERS

## Decision making levels for setting teachers' basic statutory salaries in public schools

## Pre-primary educationCentral levelPrimary educationCentral levelGeneral lower secondary educationCentral levelGeneral upper secondary educationCentral level

## Salaries in the private sector

The teachers' basic statutory salaries are defined using the same methods for public, private grant-aided and private independent upper secondary schools. Teachers at private primary and lower secondary schools have to negotiate their salaries individually, but can obtain help from the Danish Union of Teachers (Danmarks Lærerforening) or another trade union if they are members.

Annual gross	s salaries o	f full time	fully qua	lified teac	hers in publi	c schools
	Ва	asic statu	tory salar	у	Average	e actual
	Minin	num	Maxi	mum	sal	ary
	DKK	EUR	DKK	EUR	DKK	EUR
Pre-primary	296 562	39 724	332 408	44 525	408 234	54 682
Primary	311 567	41 734	384 873	51 553	477 684	63 985
Lower secondary	311 567	41 734	384 873	51 553	477 684	63 985
Upper secondary	382 440	51 227	497 040	66 577		

The average number of years that a reference teacher must complete to obtain the maximum basic statutory salary is: 12 years for pre-primary, primary and lower secondary education and 7 years for upper secondary education.

Data on gross annual statutory salaries are from the Danish Union of Teachers (Danmarks Lærerforening - http://www.dlf.org/arbejdsliv/loen-og-penge/ansat-i-en-kommune/) for ISCED 0, 1, 2 and from the National Union of Upper Secondary School Teachers (Gymnasieskolernes Lærerforening - http://www.gl.org/loenogans/loen/Sider/Hvadtjenerengymnasielaerer.aspx) for ISCED 3.

The period of reference is 2013/14. For Upper Secondary school the period of reference is from 1 august 2013. Earning-related pension is included.

#### Salary increase/ decrease

#### 2013/14:

↑: General salary adjustment for all public employees

Based on the general agreement concluded in 2013.

#### Salary allowances for teachers

#### **Decision making levels**

#### **Further formal qualifications**

According to the local agreements

#### **Further CPD qualifications**

According to the local agreements

#### Positive teaching performance appraisal or students' results

According to the local agreements

#### Additional responsibilities

Central | School

ISCED 0, 1 and 2 as replacement for the school head - DKK 1 628.43 per month; ISCED 3 by local agreement

#### **Geographical location** (high cost of living, disadvantaged or remote area)

Central

School

School

School

Denmark is divided into five geographical areas. Each municipality has been assigned to an area depending on whether the size of the main town or whether it is close to a bigger city.

#### Teaching pupils/students with special education needs or challenging circumstances

Central

ISCED 0, 1 and 2: between DKK 19.03 and DKK 41.50 per hour.

Teachers at independent schools (ISCED 0, 1 and 2) for pupils with special needs receive a yearly allowance of DKK 19 666.80.

#### Participation in extracurricular activities

School

According to the local agreements

#### Overtime

School

According to the local agreements

ISCED 0, 1 and 2: supplement to pre-primary teachers for teaching between 751 and 835 hours, supplement to pre-primary teachers for teaching more than 835 hours and primary and lower secondary teachers for more than 751 hours. Supplement for working inconvenient hours.

DENMARK SCHOOL HEADS

## Decision making levels for setting school heads' basic statutory salaries in public schools Pre-primary education Primary education Central level General lower secondary education General upper secondary education Central level Central level Central level

## Salaries in the private sector

The school heads' basic statutory salaries are defined using the same methods for public, private grant-aided and private independent upper secondary schools. Data are not available for school heads' basic salaries in private independent pre-primary, primary and lower secondary schools.

Ann	_		f full time f public sch		ied	
		Basic statı	utory salar	У	Average	e actual
	Minir	num	Maxir	num	sal	ary
	DKK	EUR	DKK	EUR	DKK	EUR
Pre-primary	410 547	54 992	493 818	66 146	678 768	90 919
Primary	410 547	54 992	493 818	66 146	678 768	90 919
Lower secondary	410 547	54 992	493 818	66 146	678 768	90 919
Upper secondary (> 700 full-time students) Upper secondary	603 087	80 782	No data	No data	No data	No data
(≤ 700 full-time students)	530 037	70 997	No data	No data		

School heads are generally teachers and therefore the same regulations as for teachers are applied to them. Depending on the size of the school, school receive reduction of the teaching load which can be 100 % at big schools. However, they are still allowed to teach and can also receive all allowances that can be attributed to teachers.

Data are from the Danish Union of School Heads (Skolelederforeningen) for ISCED 0, 1, 2 based on the Salary negociations of 2013 (Forlængelse af overenskomst for ledere m.fl. inden for undervisningsområdet) and from the Danish Union of Lawyers and Economists (DJØF) for ISCED 3.

Data on average actual salaries for ISCED 0, 1 and 2 are from: http://fldnet.dk/statistik/kommuneloenstat. The period of reference: January 2014. Earning-related pension included. Data on average actual salaries for ISCED 3 are from the Danish Union of Lawyers and Economists (DJØF). The period of reference: third quarter 2012. Earning-related pension excluded.

Salary allowances for school heads Decisi	on making levels
Further formal qualifications	Local
According to the local agreements	
Further CPD qualifications	Local
According to the local agreements	
Positive teaching/management performance appraisal	Local
According to the local agreements	
Additional responsibilities	Central   Local
Central for upper secondary schools only	
Geographical location (high cost of living, disadvantaged or remote area)	Central
For pre-primary, primary and lower secondary schools only	
Teaching/coordinating classes with pupils/students with special education needs or challenging circumstances	
Not applicable	
Participation in extracurricular activities	
Not applicable	
Overtime	
Not applicable	

### **GERMANY/LÄNDER, 2012/13**

#### **TEACHERS**

Decision making teachers' basic statutory s	_
Pre-primary education	Central level
Primary education	Central level
General lower secondary education	Central level
General upper secondary education	Central level
The individual Länder are responsible for the de	finition of the basic statutory salaries.

Salaries in the private sector	

	oss salaries of ful teachers in publi	ll time fully qualifi c schools	ed	The average number of years that a reference teacher must complete to obtain the maximum
	Basic statu	ıtory salary	Average actual	basic statutory salary is: data not available.
	Minimum	Maximum	salary	The statutory salaries represent a
	EUR	EUR	EUR	weighted average of the data available at Länder level for civil
Pre-primary	No data	No data	No data	servants and include general
Primary	42 891	55 465	No data	post allowances where applicable and special annual payments.
Lower secondary	46 697	61 497	No data	Ref. year: 2012/13.
Upper secondary	50 449	69 646	No data	

Salary increase/decrease	Salary allowances for teachers	Decision making levels
2013/14:	Further formal qualifications	
† : General salary adjustment for all public employees	Further CPD qualifications	
	Positive teaching performance appraisal or students' results	
	Additional responsibilities	Central (Länder)
	Data not available.	
	Geographical location (high cost of living, disadvantaged or remote area)	
	Teaching pupils/students with special education needs or challenging	g circumstances
	Participation in extracurricular activities	
	Overtime	

### **GERMANY/LÄNDER, 2012/13**

#### **SCHOOL HEADS**

	naking levels for setting statutory salaries in public schools the private se				
Pre-primary education	Central level				
Primary education	Central level				
General lower secondary education	Central level				
General upper secondary education	Central level				

Annual gross salaries of full time fully qualified schools						
	Basic state	Basic statutory salary Average actual				
	Minimum	Maximum	salary			
	EUR	EUR	EUR			
Pre-primary	No data	No data	No data			
Primary	No data	No data	No data			
Lower secondary	No data	No data	No data			
Upper secondary	No data	No data	No data			

Salary allowances for school heads	Decision making levels
Further formal qualifications	
Not applicable	
Further CPD qualifications	
Not applicable	
Positive teaching/management performance appraisal	
Not applicable	
Additional responsibilities	
Not applicable	
Geographical location (high cost of living, disadvantaged or remote area)	
Not applicable	
Teaching/coordinating classes with pupils/students with special education needs or challenging cir	cumstances
Not applicable	
Participation in extracurricular activities	
Not applicable	
Overtime	
Not applicable	

**ESTONIA** TEACHERS

## Decision making levels for setting teachers' basic statutory salaries in public schools

Pre-primary education Local level/municipality

Primary education Central level

General lower secondary education Central level

General upper secondary education Central level

The Government, local authorities and authorised representatives of registered teachers' unions agree upon the minimum salary rate of municipal teachers according to occupational grades. If no agreement is reached, the Government will determine the minimum salary rate. Government determines also minimum salary rate of state school teachers.

## Salaries in the private sector

Private independent schools determine their salaries themselves.

## Annual gross salaries of full time fully qualified teachers in public schools

**Basic statutory salary** Average actual **Minimum Maximum** salary **EUR EUR EUR** 7 720 **Pre-primary** Not applicable Not applicable **Primary** 9 260 10 668 11 204 Lower secondary 9 260 10 668 11 204 **Upper secondary** 9 260 10 668 11 204

The average number of years that a reference teacher must complete to obtain the maximum basic statutory salary is: 7-8 years.

## Salary increase/decrease

#### 2013/14:

↑: Reform of teachers' salaries

Increase of minimum salary starting from 2013.

Salary allowances for teachers	Decision making levels
Further formal qualifications	
Not applicable	
Further CPD qualifications	
Not applicable	
Positive teaching performance appraisal or students' results	School
According to the local agreements	
Additional responsibilities	Central   School
10 % of the basic salary and according to the local agreements	
Geographical location (high cost of living, disadvantaged or remote area)	Central
Beginners' allowance for teachers who start working in rural areas: EUR 12 782.32 (EEK 200 000) during 3-year period	
Teaching pupils/students with special education needs or challenging circ	<b>umstances</b> Central
10-20 % of the basic salary	
Participation in extracurricular activities	School
According to the local agreements	
Overtime	Central
Time off equal to overtime or 150 % of normal wage, regulated by the Employment	Contracts Act

ESTONIA SCHOOL HEADS

Decision making levels for setting school heads' basic statutory salaries in public schools		Salaries in the private sector
Pre-primary education	Local level/municipality	No data
Primary education	Local level/municipality	
General lower secondary education	Local level/municipality	
General upper secondary education	Local level/municipality	
An employment contract with the head of a mayor or an official authorised by the mayor.	unicipal school will be concluded by the rural municipality or city	ty

Annual gross salaries of full time fully qualified schools			
	Basic statutory salary Average actual		
	Minimum Maximum		salary
	EUR	EUR	EUR
Pre-primary	No data	No data	11 414
Primary	No data	No data	14 833
Lower secondary	No data	No data	14 833
Upper secondary	No data	No data	14 833

Salary allowances for school heads	Decision making levels
Further formal qualifications	-
Data not available	
Further CPD qualifications	
Data not available	
Positive teaching/management performance appraisal	
Data not available	
Additional responsibilities	
Data not available	
Geographical location (high cost of living, disadvantaged or remote area)	
Data not available	
Teaching/coordinating classes with pupils/students with special education needs or challenging cir	cumstances
Data not available	
Participation in extracurricular activities	
Data not available	
Overtime	
Data not available	

IRELAND TEACHERS

## Decision making levels for setting teachers' basic statutory salaries in public schools Pre-primary education Primary education Central level General lower secondary education Central level General upper secondary education Central level

## Salaries in the private sector

No data

#### Annual gross salaries of full time fully qualified teachers in public schools

	Basic statı	Average actual	
	Minimum	Maximum	salary
	EUR	EUR	EUR
Pre-primary	Not applicable	Not applicable	No data
Primary	27 814	59 359	No data
Lower secondary	27 814	59 359	No data
Upper secondary	27 814	59 359	No data

The average number of years that a reference teacher must complete to obtain the maximum basic statutory salary is: 22 years for secondary level teachers and 23 years for primary teachers appointed prior to 1 January 2011, 25 years for teachers appointed in the period from 1 January 2011 to 1 February 2012. It is currently 22 years for teachers appointed on or after 1 February 2012.

Data on gross annual statutory salaries are from Department Circulars. The latest Circular is 8/2013. The previous Circulars were 40/2011 and 4/2010 (www.education.ie). There are three different pay scales in existence depending on the time of first appointment to teaching. Teachers appointed prior to 1 January 2011 are on the scale EUR 30 904 to EUR 59 359. Teachers appointed in the period 1 January 2011 to 1 February 2012 are on the scales quoted in the table. Teachers appointed on or after 1 February 2012 are on the scale EUR 30 702 to EUR 53 423.

## Salary increase/decrease

#### 2013/14:

No change : salaries frozen

Qualification allowances payable to teachers ceased for teachers appointed for the first time after 1 February 2012. Salary scales for teachers appointed after that date were increased to compensate for the loss of the allowances.

Salary allowances for teachers	Decision making levels
Further formal qualifications	Central
For teachers appointed prior to 5 December 2011, qualification allowances version EUR 6 140. Allowances were capped at EUR 4 416 in the period from 5 December No qualification allowances are payable to teachers appointed for the first time on or <b>Further CPD qualifications</b>	r 2011 to 1 February 2012.
Data not available	
Positive teaching performance appraisal or students' results	Data not available
Data not available	
Additional responsibilities	Central
Could be one of: Deputy Principal post scale point: EUR 3 769 to EUR 18 966 (ISCED 1)/ EUR 27 217 (ISCED 2/3); Assistant Principal post EUR 8 520; Special duties post EUR 3 769  Geographical location (high cost of living, disadvantaged or remote area)	Centra
EUR 1 658-EUR 1 842 Island allowance; Gaeltacht (Irish-speaking areas) allowance	EUR 3,063
Teaching pupils/students with special education needs or challenging circle EUR 2 193-EUR 2 437	<b>umstances</b> Central
Participation in extracurricular activities	Data not available
Overtime	Data not available

IRELAND SCHOOL HEADS

Decision making levels for setting school heads' basic statutory salaries in public schools		Salaries in the private sector
Pre-primary education	Central level	No data
Primary education	Central level	
General lower secondary education	Central level	
General upper secondary education	Central level	
Schools heads are paid Principals' Allowand school.	ee and this allowance is based on the size of the	е

Annual gross salaries of full time fully qualified schools			Data on gross annual statutory salaries are from Department Circulars. The latest Circular is 8/2013. The previous Circulars	
		itory salary Maximum EUR	Average actual salary EUR	were 40/2011 and 4/201 (www.education.ie). For all school headbasic gross annual statutory salary is the same as that of a teacher and grow
Pre-primary level (only ISCED 0) Primary level Lower secondary level Upper secondary level	Not applicable 37 124 37 124 37 124	Not applicable 100 135 101 828 101 828	No data No data No data No data	according to the incremental scale (called the Common Basic Scale), with the same entitlement to allowances. School size determines separate additional remuneration.

Salary allowances for school heads	Decision making levels
Further formal qualifications For teachers appointed prior to 5 December 2011 varied from EUR 1 842 to EUR 6 140. Allowances were cappered from 5 December 2011 to 1 February 2012. No qualification allowances payable to teachers appointed after 1 February 2012.  Further CPD qualifications	
No data	
Positive teaching/management performance appraisal	
No data	
Additional responsibilities	
No data	
Geographical location (high cost of living, disadvantaged or remote area)	Centra
EUR 1 658-EUR 1 842 Island allowance; Gaeltacht (Irish-speaking areas) allowance EUR 1 583.	
Teaching/coordinating classes with pupils/students with special education needs or challenging cir	cumstances
No data	
Participation in extracurricular activities	
No data	
Overtime	
No data	

**GREECE** TEACHERS

## Decision making levels for setting teachers' basic statutory salaries in public schools

## Pre-primary education Central level Primary education Central level General lower secondary education Central level General upper secondary education Central level

## Salaries in the private sector

Teachers' basic statutory salaries are defined using the same methods for public and private independent schools.

## Annual gross salaries of full time fully qualified teachers in public schools

	Basic sta	Average actual	
	Minimum	Maximum	salary
	EUR	EUR	EUR
Pre-primary	13 104	24 756	15 732
Primary	13 104	24 756	
Lower secondary	13 104	24 756	15 332
Upper secondary	13 104	24 756	

The average number of years that a reference teacher must complete to obtain the maximum basic statutory salary is: 33 years.

Data on gross annual statutory salaries are calculated on the basis of the provisions of Law 4024/2011, regarding the categories of teachers having completed university education (the majority of teachers in Greece) and they refer to the initial and ending salary after 35 years of employment.

## Salary increase/decrease

#### 2013/14:

4024/2011 'Pension Law arrangements, single payroll ranking, job redundancy and other provisions for the implementation of the medium term fiscal policy framework 2012-2015' introduced a new system for calculating salaries for all public employees and it provided for the abolishment of the majority of bonuses and allowances. Last, law 4093/2012 'Approval of the medium term fiscal policy framework 2013-2016 -Emergency measures Implementation of Law 4046/2012 and of the medium term fiscal 2013-2016 policy framework provided for the abolishment of the holiday (Christmas and Easter) and leave allowances.

## Salary allowances for teachers

**Decision making levels** 

#### Further formal qualifications

Central

There is no fixed amount and the Law 4024/2011 does not provide for a specific allowance regarding further formal qualifications. However, a Master's degree gives a two year of service precedence over other teachers, while a PhD a six year precedence. Years of service result to upgrading from one grade to the other or upscaling within the grade. This results to an increase in salary. Holders of both degrees get a seven year precedence. However, the promotion from grade to grade has not yet been implemented.

#### **Further CPD qualifications**

Not applicable

Positive teaching performance appraisal or students' results

Not applicable

#### Additional responsibilities

Central

Allowance for position held: head of regional education directorate EUR 10 800 per year; school advisor EUR 4 800 per year; head of directorate of primary or secondary education EUR 6 600 per year; deputy school heads EUR 1 800 per year

Geographical location (high cost of living, disadvantaged or remote area)

Central

EUR 1 200 per year. This kind of allowance is applicable for problematic and remote areas.

Teaching pupils/students with special education needs or challenging circumstances

Not applicable

Participation in extracurricular activities

Not applicable

Overtime Central

EUR 10 per hour, for up to 20 hours per month

GREECE SCHOOL HEADS

Decision making levels for setting school heads' basic statutory salaries in public schools		Salaries in the private sector
Pre-primary education	Central level	School heads' basic statutory salaries defined using the same methods for public
Primary education	Central level	private independent schools.
General lower secondary education	Central level	
General upper secondary education	Central level	

school heads in public schools						
	Basic statu Minimum EUR	itory salary Maximum EUR	Average actual salary EUR	lev upp yea low		
Pre-primary Primary	17 772 17 772	25 956 28 356	19 387	yea prii prii		
Lower secondary Upper secondary	19 572 20 172	28 356 28 956	21 306	pos		

Annual gross salaries of full time fully qualified

Data on gross annual statutory salaries are calculated on the basis of the provisions of Law 4024. School heads' allowances depend on level of education and size of school: upper secondary level EUR 3 600-4 200 per

upper secondary level EUR 3 600-4 200 per year;

lower secondary level EUR 3 000-3 600 per vear:

primary level EUR 3 000-3 600 per year; primary education schools with limited teaching posts (1-3) receive EUR 1 200 per year. pre-primary level EUR 1 200 per year.

Teachers who apply for the position of a school head must have at least 8 years of teaching experience. On the scale of wages, at the end of 8 years of service, teachers are classified to grade 4 (the system has six grades).

For the calculation of the minimum school head salary, the following methodology is used: basic salary after 8 years of service plus minimum allowance for position of responsibility, depending on the education level. For example:  $\le$  17 772 =  $\le$  1 381\*12 months + $\in$  100\*12 months
For the calculation of the maximum school head salary, the following methodology is used: basic salary after 35 years of service plus maximum allowance for position of responsibility, depending on the education level. For example:  $\le$  28 956 =  $\le$  2 063\*12 months + $\le$  350\*12 months

Salary allowances for school heads	Decision making levels
Further formal qualifications  There is no fixed amount and the Law 4024/2011 does not provide for a specific allowance regarding Further for Master's degree gives a two year of service precedence over other teachers, while a PhD a six year precede upgrading from one grade to the other or upscaling within the grade. This results to an increase in salary. Holder year precedence. However, the promotion from grade to grade has not yet been implemented.	ence. Years of service result to
Further CPD qualifications	
Not applicable	
Positive teaching/management performance appraisal	
Not applicable	
Additional responsibilities	
Not applicable	
Geographical location (high cost of living, disadvantaged or remote area)	Central
EUR 1 200 per year. This kind of allowance is applicable for problematic and remote areas.	
Teaching/coordinating classes with pupils/students with special education needs or challenging cir	cumstances
Not applicable	
Participation in extracurricular activities	
Not applicable	
Overtime	Central
EUR 10 per hour, for up to 20 hours per month	

SPAIN TEACHERS

## Decision making levels for setting teachers' basic statutory salaries in public schools

Pre-primary education Central level | Regional level

Primary education Central level | Regional level

In Spain, decisions regarding teachers' and school heads' salaries are made by the Central Government and by the education authorities of the 17 Autonomous Communities (top/central level). The national authority establishes the basic salary, the extra pays, the amount for seniority and the allowance related to the level of the civil servant position held; the Autonomous Communities, by their part, establish the allowances related to the teaching profession, to in-service training and other salary supplements.

## Salaries in the private sector

The economic modules to fund the salaries of teachers in private grantaided schools are established in the General State Budget yearly, and can then be increased by each Autonomous Community. The actual salaries of these teachers are the result of negotiations between the employers' organizations and the teachers unions and appear in the revised salary tables based on the VI Collective Agreement of private schools completely or partially subsidized with public funds, of 30 july 2013. The minimum salary comprises basic salary, bonus linked to length of service, additional allowances (such as geographical location) and extra payments (paid twice a year). These teachers are directly paid by the competent education authority on behalf of the schools' owners. The salaries of teachers in private independent schools depend on the IX National Collective Agreement for mainstream educational private institutions without any public funding, signed in May 2011, and public education authorities have no role in their establishment.

#### Annual gross salaries of full time fully qualified teachers in public schools

	Basic stat	tutory salary	Average actual		
	Minimum	Maximum	salary		
	EUR	EUR	EUR		
Pre-primarv	27 754	39 340	No data		
Primarv	27 754	39 340	No data		
Lower secondary	31 079	43 883	No data		
Lower secondary (Catedráticos)	33 174	45 978	No data		
Upper secondary	31 079	43 883			
Upper secondary (Catedráticos)	33 174	45 978			

The average number of years that a reference teacher must complete to obtain the maximum basic statutory salary is: 39 years.

Data on gross annual statutory salaries are from the Departments of Education of the Autonomous Communities and the Subdirectorate General of Staff of the Ministry of Education, Culture and Sport for the Autonomous Cities of Ceuta and Melilla.

Primary education teachers who are teaching in the first two grades of lower secondary education have basic gross annual statutory salaries between EUR 29 371 and

EUR 40 834. Vocational education teachers teach at Secondary Schools and their basic gross annual statutory salaries are between EUR 29 190 and EUR 40 780. Due to a new method of calculation of teachers'salaries, a reduction of 0.8 % is registered in comparison to 2012/13.

#### Salary increase/ decrease

#### 2013/14:

No change

The 2013 General State Budget did not establish any salary reduction or increment of civil servants' salaries during 2013. This affects the basic salary and the length of service supplement. The small variations observed in the 2013 total amounts in relation to previous years are due to some adjustments produced in the Autonomous Communities which have an effect in the weighted average.

#### Salary allowances for teachers

**Decision making levels** 

#### **Further formal qualifications**

#### **Further CPD qualifications**

Central

Fixed amounts. Every five-six years, teachers who have done at least a minimum number of hours of recognised CPD activities receive a new extra-salary supplement. This supplement is different for the different five/six-year periods and may be different for the educational levels.

Positive teaching performance appraisal or students' results

#### Additional responsibilities

Central

Fixed amounts (different for each level of education and by the number of students of the school). These responsibilities are mainly: headteacher, deputy headteacher, secretary, head of department, but also additional responsibilities at school level (eg. sports leagues, etc.).

#### Geographical location (high cost of living, disadvantaged or remote area)

Central

Fixed amounts (they may be different for each level of education). Geographical location refers to Canary Islands, Balearic Islands and the cities of Ceuta and Melilla, as well as to some areas with a specific dialect. They consist of allowances given to all teachers working in those regions or areas, but not of personal allowances.

Teaching pupils/students with special education needs or challenging circumstances

Participation in extracurricular activities

#### Overtime

Not applicable

SPAIN SCHOOL HEADS

## Decision making levels for setting school heads' basic statutory salaries in public schools

## Pre-primary education Central level | Regional level Primary education Central level | Regional level General lower secondary education Central level | Regional level General upper secondary education Central level | Regional level

The salaries of school heads are partly established by the national authority which establishes the basic salary, the extra pays, the amount for seniority and the allowance related to the level of the civil servant position held. The Autonomous Communities, by their part, establish the allowances related to the teaching profession, to in-service training and other salary supplements, as well as the allowance for exercising the responsibility as school head. Both levels of responsibility are considered as top/centra level.

## Salaries in the private sector

School heads' salaries in private grant-aided schools consist of basic salary, allowance for length of service, regional allowances and individual allowance as school heads, which were approved in the VI Collective Agreement and are periodically updated. Actual salaries are the result of the negotiations between the employers' organizations and the teachers unions. In private independent schools, salaries are established in the IX National Collective Agreement of private schools, signed in 2011, without any participation of the education administrations, being the salary tables regularly updated.

## Annual gross salaries of full time fully qualified school heads in public schools

	Basic statu	Average actual						
	Minimum	Maximum	salary					
	EUR	EUR	EUR					
Pre-primary (type A)	36 285	47 968	No data					
Pre-primary (type F)	30 214	41 897	No data					
Primary (type A)	36 285	47 968	No data					
Primary (type F)	30 214	41 897	No data					
Lower secondary (type A)	41 671	56 796						
Lower secondary (type F) Type D	38 833	53 958						
Upper secondary (type A)	41 671	56 796						
Upper secondary (type D)	38 833	53 958						

The type of school is defined by the number of students or units (groups of students) it has. The education administration of each Autonomous Community establishes the number of students or units characterizing each school type. In any case, the schools 'type A' are the biggest ones and, therefore, where the school heads receive a higher individual allowance, which decreases as we advance in the classification till 'type F' for preprimary and primary education and 'type D' for secondary education. Data on gross annual statutory salaries are from the Departments of Education of the Autonomous Communities and the Subdirectorate General of Staff of the Ministry of Education, Culture and Sport for the Autonomous Cities of Ceuta and Melilla.

#### Salary allowances for school heads

Decision making levels

#### **Further formal qualifications**

#### **Further CPD qualifications**

Central

Fixed amounts (they may different for each level of education). Every five-six years, teachers who have done at least a minimum number of hours of recognised CPD activities receive a new extra-salary supplement. This supplement is different for each five/six-year period and may be different for the different educational levels.

#### Positive teaching/management performance appraisal

Central

Fixed amounts. School heads are assessed at the end of their term of office. Those who have a positive assessment, have a personal and professional recognition, and also an economic recognition consisting of part of the school heads' allowance during the rest of their active life.

#### Additional responsibilities

Central

Fixed amounts (individual allowance). Concerning the working hours, school heads work officially the same number of hours as teachers. Their

#### Geographical location (high cost of living, disadvantaged or remote area)

tasks as school heads are included within their working time, so their teaching load is reduced.

Central

Fixed amounts (they may be different for each level of education). Geographical location allowances apply in Canary Islands, Balearic Islands and the cities of Ceuta and Melilla, as well as in some areas with a specific dialect. They consist of allowances given to all teachers working in those regions or areas, but not of personal allowances.

Teaching/coordinating classes with pupils/students with special education needs or challenging circumstances

#### Participation in extracurricular activities

#### Overtime

Not applicable

FRANCE TEACHERS

## Decision making levels for setting teachers' basic statutory salaries in public schools

Pre-primary education Central level
Primary education Central level

General lower secondary education Central level

General upper secondary education Central level

## Salaries in the private sector

Teachers' basic statutory salaries are defined for public and private grant-aided schools using the same methods. Private independent schools determine their basic statutory salaries themselves.

## Annual gross salaries of full time fully qualified teachers in public schools

	Basic statu	Average actual		
	Minimum	Maximum	salary	
1	EUR	EUR	EUR	
Pre-primary	24 724	44 811	31 625	
Primary	24 724	44 811	31 625	
Lower secondary	27 425	47 663	36 913	
Upper secondary (Lycées)	27 796	48 071	36 913	
Upper secondary (Lycées professionnels)	27 851	48 131		

The average number of years that a reference teacher must complete to obtain the maximum basic statutory salary is: For the major qualification (called 'professeur certifié'), the average duration to the top scale can be estimated at 29 years.

At primary level, minimum and maximum statutory salaries refer to the statutory wage of a Professeur des écoles and include accommodation allowance. At secondary level, minimum and maximum statutory salaries refer to the statutory wage of a Professeur certifié and include bonus for tutoring and bonus for extra teaching time.

Sources: decrees, administrative data.

## Salary increase/decrease

#### 2013/14:

↑ : Reform of teachers' salaries

The index point is stable since 1 September 2010; no improvement in the different indemnities, neither for the teachers nor the school heads since 1 July 2010. But the level of wages has been adjusted at the start of the teaching career. The rate of supplementary hours are stable and their volume vary quite little.

for teachers	Decision making levels
Further formal qualifications	
Not applicable	
Further CPD qualifications	
Not applicable	
Positive teaching performance appraisal or students' results	
Not applicable	
Additional responsibilities	Central
Director of primary schools (which are teachers and paid as teachers) benefit from the size of the school, for instance around EUR 4 000 a year for a school between	
Geographical location (high cost of living, disadvantaged or remote area)	Central
1) Geographical location: 1 % of the basic statutory salary in province, 3 % of the lie de France. 2) Working in Areas for priority education (ZEP): EUR 1 156 as of	
Teaching pupils/students with special education needs or challenging c	ircumstances Central
Fixed amount: EUR 929	
Participation in extracurricular activities	Local
Paid as overtime hours: more precisely, these activities lead to compensation of	teaching hours.
Overtime	Central
Paid as overtime hours	

Salary allowances

FRANCE SCHOOL HEADS

Pre-primary education Central level Sc	
Primary education Central level pri	School heads' basic statutory salaries are defined using the same methods for public and private government pre- primary/primary schools; both remain under their teacher status, with extra bonuses.

Annual gross salaries of full time fully qualified schools							
	Basic sta	Average actual salary					
	EUR	Maximum EUR	EUR				
Pre-primary	31 285	49 741	No data				
Primary	31 285	49 741	No data				
Lower secondary	38 081	65 380	57 143				
Upper secondary (Lycées)	41 797	70 312	57 143				
Upper secondary (Lycées professionnels)	38 081	65 380					

School heads' statutory salaries in pre-primary and primary schools are based on teachers' salaries plus allowances which vary according to the size of the school (number of classes), between EUR 2 103 to EUR 4 549 per year, the average being around EUR 3.400 per year. Data for school heads in secondary schools take into account the basic salary, the compensation for living in Paris or in other expensive areas, and two specific allowances for the school heads function, called 'indemnité de responsabilité des personnels de direction' and 'indemnités pour sujetions spéciales des personnels de direction'. Sources: decrees and administrative data. The gap (increase) for the heads in preprimary and primary schools in 2013/14 at the start of the career, in comparison with the last year, comes from a more realistic hypothesis about the access to this level of responsability: teachers have already at least ten years experience as teacher, before managing a school.

Salary allowances for school heads	Decision making levels
Further formal qualifications	
Not applicable	
Further CPD qualifications	
Not applicable	
Positive teaching/management performance appraisal	
Not applicable	
Additional responsibilities	Central
Fixed amounts	
Geographical location (high cost of living, disadvantaged or remote area)	Central
% of the gross statutory salary	
Teaching/coordinating classes with pupils/students with special education needs or challenging circ	cumstances Central
Fixed amounts	
Participation in extracurricular activities	
Not applicable	
Overtime	
Not applicable	

CROATIA TEACHERS

## Decision making levels for setting teachers' basic statutory salaries in public schools

Pre-primary education Local level/municipality

Primary education Central level
General lower secondary education Central level
General upper secondary education Central level

For primary and lower secondary schools, teacher transport costs - which make a part of teachers' and other school staff members monthly salary - are covered from the central budget whereas for upper secondary schools these costs are covered from the regional budget.

In addition to regular funds that central government provides for teacher's salaries at primary and secondary levels, municipalities/cities or counties may provide additional funds to schools in order to employ teaching staff who will support students with disabilities. The amount of these additional funds is however highly dependent on the general availability of public funds on local/regional level on local/regional governments' political priorities.

For primary and lower secondary schools, cities/municipalities may furthermore provide some funds to schools in order to employ staff dedicated to afternoon daycare.

## Salaries in the private sector

For public schools all elements of teacher salaries are determined by the collective agreements between the government and school trade unions. In privately owned schools, teachers' basic statutory salaries are determined autonomously by the owner.

#### Annual gross salaries of full time fully qualified teachers in public schools

	Bas	ic stati	utory sa	lary	Average actual			
	Minin	num	Maxi	Maximum salary				
	HRK	EUR	HRK	EUR		HRK	EUR	
Pre-primary	No data	No data	No data	No data	Pre-primary level (ISCED0)	85 752	11 244	
Primary	66 292	8 692	94 942	12 449	Primarylevel	82 296	10 791	
Lower secondary	66 292	8 692	108 388	14 212	Lower secondary level	82 296	10 791	
Upper secondary	66 292	8 692	108 388	14 212	Upper secondary level	88 944	11 662	

The average number of years that a reference teacher must complete to obtain the maximum basic statutory salary is: 35 years.

Data on gross statutory

Data on gross statutory salaries are calculated based on the coefficients from governmental document regulating salaries of teachers and

headmasters (as well as all the other public sector employees), available at <a href="http://narodne-novine.nn.hr/clanci/sluzbeni/2014\_03\_40\_692.html">http://narodne-novine.nn.hr/clanci/sluzbeni/2001\_03\_27\_472.html</a>) the basic statutory salary (S) in public sector in Croatia is calculated as the product of the national baseline salary amount (B), job complexity factor (C) and length-of-service increment (L) which is initially equal to one and increases by 0.005 for each year of service (Y): S = B \* C \* (1 + 0.005 \* Y).

## Salary increase/decrease

#### 2013/14:

↑: Reform of teachers salaries

Since april 2014 the new

Regarding Job Complexity

Decision

Governmental

Coefficients in Public Sector is implemented (http://narodne-novine.nn.hr/clanci/sluzbeni /2014\_03\_40\_692.html) according to which the complexity coefficients for teachers was increased.

## Salary allowances for teachers

Decision making levels

#### **Further formal qualifications**

An increase of 8 % of the basic statutory salary for additional qualification at Master level and an increase of 15 % of the basic statutory salary for additional qualification at Doctorate level.

#### **Further CPD qualifications**

Central

Job complexity factor increases through three levels (1. level: novice; 2. level: mentor; 3. level: counsellor).

#### Positive teaching performance appraisal or students' results

Not applicable

#### **Additional responsibilities**

Not applicable

**Geographical location** (high cost of living, disadvantaged or remote area)

Central

The basic statutory salary is increased by 10 %.

#### Teaching pupils/students with special education needs or challenging circumstances

Central

Central

The hourly fee for each class held with pupils with special needs is increased by 7-10 % from the regular hourly fee, depending on the structure of the class and the number of pupils with special needs.

#### Participation in extracurricular activities

Not applicable

Overtime

Each hour of overtime work is paid as 1.5 regular working hour.

#### CROATIA SCHOOL HEADS

# Decision making levels for setting school heads' basic statutory salaries in public schools Pre-primary education Primary education Central level General lower secondary education Central level General upper secondary education Central level

## Salaries in the private sector

In privately owned schools, school heads' basic statutory salaries are determined autonomously by the owner.

Annual gross salaries of full time fully qualified schools						Data on gross statutory salaries are calculated		
	Ва	asic statı	ıtory sala	ıry	Avera	Average actual		
	Mini	mum	Maxi	mum	sa	salary		
	HRK	EUR	HRK	EUR	•	HRK	EUR	legislative docu- ment regulating
Pre-primary	No data	No data	No data	No data	Pre-primary level (ISCED0)	85 752	11 244	salaries of teachers and
Primary (medium-sized)	124 966	16 385	141 188	18 512	Primary level	82 296	10 791	headmasters (as
Primary (big)	135 083	17 712	152 617	20 011				well as all the other public
Primary (small)	114 871	15 062	129 782	17 017				sector
Lower secondary (medium-sized)	124 966	16 385	141 188	18 512	Lower secondary level	82 296	10 791	employees), available at
Lower secondary (big)	135 083	17 712	152 617	20 011				http://narodne-
Lower secondary (small)	114 871	15 062	129 782	17 017				novine.nn.hr/clan ci/sluzbeni/2014
Upper secondary (medium-sized)	124 966	16 385	141 188	18 512	Upper secondary level	88 944	11 662	03_40_692.html). According to the
Upper secondary (big)	135 083	17 712	152 617	20 011				Law on Salaries
Upper secondary (small)	114 871	15 062	129 782	17 017				in Public Sector (available at

http://narodne-novine.nn.hr/clanci/sluzbeni/2001\_03\_27\_472.html) the basic statutory salary (S) in public sector in Croatia is calculated as the product of the national baseline salary amount (B), job complexity factor (C) and length-of-service increment (L) which is initially equal to one and increases by 0.005 for each year of service (Y): S = B \* C \* (1 + 0.005 \* Y).

Salary allowances for school heads	Decision making levels
Further formal qualifications	Central
An increase of 8 % of the basic statutory salary for additional qualification at Master level and an salary for additional qualification at Doctorate level.	increase of 15 % of the basic statutory
Further CPD qualifications	
Not applicable	
Positive teaching/management performance appraisal	
Not applicable	
Additional responsibilities	
Not applicable	
Geographical location (high cost of living, disadvantaged or remote area)	Central
Basic statutory salary increased by 10 %	
Teaching/coordinating classes with pupils/students with special education needs or chall	enging circumstances
Not applicable	
Participation in extracurricular activities	
Not applicable	
Overtime	
Not applicable	

**ITALY** TEACHERS

Salaries in the

private sector

No data

# Decision making levels for setting teachers' basic statutory salaries in public schools Pre-primary education Central level Primary education Central level General lower secondary education Central level General upper secondary education Central level Central level

Annual gross sala teacher	The average number of years that a reference teacher			
	Basic stat	utory salary	Average actual	must complete to obtain the maximum
l .	Minimum Maximum		salary	basic statutory salary is: 35 years.
l .	EUR	EUR	EUR	Data on statutory
Pre-primary	23 048	33 885	27 700	salaries are from the
Primary	23 048	33 885	27 700	National Collective Contract.
Lower secondary	24 846	37 212	29 207	
Upper secondary (teachers obtained Laurea/Master's degree)	24 846	38 902	31 622	
Upper secondary (teachers completed non-university studies)	23 048	34 867		

Salary increase/decrease	Salary allowances for teachers Deci	sion making levels
2013/14:	Further formal qualifications	
No change: salaries frozen	Not applicable	
	Further CPD qualifications	
	Not applicable	
	Positive teaching performance appraisal or students' results	
	Not applicable	
	Additional responsibilities	School
	It depends on the number of hours.	
	Geographical location (high cost of living, disadvantaged or remote area)	School
	Schools participating in so-called 'disadvantaged areas' projects, autonomously alloca budget between all involved teachers.  Teaching pupils/students with special education needs or challenging circum.  Not applicable	·
	Participation in extracurricular activities	School
	It depends on the number of hours.	
	Overtime	School
	It depends on the number of hours.	

ITALY SCHOOL HEADS

Decision ma school heads' basic sta	Salaries in the private sector	
Pre-primary education	Central level	No data
Primary education	Central level	
General lower secondary education		
General upper secondary education		

Annua	Data on statutory salaries are from the National Collective Contract and are referred only at the fixed part.				
	Basic statutory salary Average actual			Data on actual salaries are from the	
	Minimum	Maximum	salary	national administrative register of all the monthly payrolls of individual	
	EUR	EUR EUR		school managers. As each school	
Pre-primary	Not applicable	Not applicable	Not applicable	generally comprises several levels, it	
Primary	47 167	47 167	63 030	not possible to give actual figure separately for each level. The annu- amount is estimated from the availab	
Lower secondary	47 167	47 167	63 030		
Upper secondary	47 167	47 167	63 030	payrolls until December 2013.	

Salary allowances for school heads	Decision making levels
Further formal qualifications	
Not applicable	
Further CPD qualifications	
Not applicable	
Positive teaching/management performance appraisal	Regional
Each region shares between school managers 15/85th of the sum of basic salaries and other allowances o region.	f every school manager of the
Additional responsibilities	
Not applicable	
Geographical location (high cost of living, disadvantaged or remote area)	
Not applicable	
Teaching/coordinating classes with pupils/students with special education needs or challenging cir	cumstances
Not applicable	
Participation in extracurricular activities	
Not applicable	
Overtime	
Not applicable	
In addition, there are allowances that depend on the complexity of schools and are defined at regional level.	

CYPRUS TEACHERS

# Decision making levels for setting teachers' basic statutory salaries in public schools Pre-primary education Central level Primary education Central level General lower secondary education Central level Central level Central level Central level

23 885

## Salaries in the private sector

Teachers' salaries in private schools are contractual.

Annual gr	The average number of years that a reference teacher must complete to obtain the maximum			
	Basic statu	ıtory salary	Average actual	basic statutory salary is: 22 years.
	Minimum	inimum Maximum		Data on gross annual statutory
	EUR	EUR	EUR	salaries are from the Government Budget.
Pre-primary	23 885	58 107	39 837	244900
Primary	23 885	58 107	39 297	
Lower secondary	23 885	58 107	40 077	

58 107

## Salary increase/decrease

#### 2013/14:

**Upper secondary** 

All retirement benefits (pension, redundancy payments, etc.) and all the deductions referring to social security and pension contribution are calculated on the basis of basic gross annual statutory salaries that are frozen. The statutory salaries for new teachers entering the profession appointed after January 2012 were reduced by 10 %. In addition, due to economic crises, the following gradual deductions have been enforced with progressive rates: (a) Special Salaries Deduction. As from October 2011 starting from 2.5 % for gross monthly salaries between EUR 1 501 and EUR 2 500 rising to 3 5 % for salaries higher than EUR 3 501. (b) Emoluments' Deduction. As from January 2014 starting from 3,8 % for salaries up to EUR 1.000, rising to 17.5 % for salaries higher than EUR 4 001. Those deductions are not reflected in the budget and are considered temporary.

Salary allowances for teachers	Decision making levels
Further formal qualifications	(-)
Not applicable	
Further CPD qualifications	(-)
Not applicable	
Positive teaching performance appraisal or students' results	(-)
Not applicable	
Additional responsibilities	(-)
Not applicable	
Geographical location (high cost of living, disadvantaged or remote area)	(-)
Not applicable	
Teaching pupils/students with special education needs or challenging	g circumstances (-)
Not applicable	
Participation in extracurricular activities	(-)
Not applicable	
Overtime	(-)
Not applicable	
The above mentioned allowance has been terminated as from January 2 restrictions.	2013 due to budgetary

40 077

CYPRUS SCHOOL HEADS

# Decision making levels for setting school heads' basic statutory salaries in public schools Pre-primary education Primary education Central level General lower secondary education Central level General upper secondary education Central level Central level

Annual g	Data on gross annual statutory salaries are from the Government Budget. Pre-			
	Basic statu Minimum EUR	itory salary Maximum EUR	Average actual salary EUR	primary and primary school heads' basic salaries are based on salary scale A12 and annual increments up to the amount of
Pre-primary Primary Lower secondary Upper secondary	48 724 48 724 57 694 57 694	69 220 69 220 71 359 71 359	No data 60 267 70 695 70 695	EUR 48 176. Secondary school heads' basic salaries are based on salary scale A13.

Salary allowances for school heads	Decision making levels
Further formal qualifications	
Not applicable	
Further CPD qualifications	
Not applicable	
Positive teaching/management performance appraisal	
Not applicable	
Additional responsibilities	
Not applicable	
Geographical location (high cost of living, disadvantaged or remote area)	
Not applicable	
Teaching/coordinating classes with pupils/students with special education needs or challenging circ	cumstances
Not applicable	
Participation in extracurricular activities	
Not applicable	
Overtime	
Not applicable	

LATVIA TEACHERS

## Decision making levels for setting teachers' basic statutory salaries in public schools

Pre-primary education

Central level

Primary education

Central level

General lower secondary education

Central level

General upper secondary education

Central level

Central level

Central level sets the lowest salary rate and school heads are responsible for the definition of teachers' salaries taking into account monthly salary rate and workload. This must be coordinated with the founder of the education institution (municipality or the Ministry of Education, or the Ministry of Culture). According to the regulation in force (Regulation No 836, 28 July 2009; http://www.likumi.lv/doc.php?id=195578), the local governments decide on salaries for teachers, not lower than it is stated in the Regulation. Minimum salary rate for teachers who work with pre-primary education programmes for 5 and 6 year old children is set at central level as for all other teachers in the Latvian education system and salaries for teachers who realise educational programme for 5 and 6 years old children are financed by the Central budget, but for teachers who realise programme for 1-5 year olds – by the local government budget.

## Salaries in the private sector

Methods for the calculation are the same for all schools where licensed education programmes are offered. In the private sector, the school board decides about salaries taking into account the Regulation of the Cabinet of Ministers No 836, because many of the private schools (with the exception of the International school) receive state earmarked subsidy for salaries of teaching staff.

## Annual gross salaries of full time fully qualified teachers in public schools

	Basic stat	utory salary	Average actual		
	Minimum	Maximum	oum salary		
	EUR	EUR		EUR	
Pre-primary	4 610	4 781	Pre-primary level (ISCED0)	6 697	
Primary	4 610	4 781	Primary level	9 534	
Lower secondary	4 610	4 781	Lower secondary level	9 534	
Upper secondary	4 610	4 781	Upper secondary level	10 492	

The average number of years that a reference teacher must complete to obtain the maximum basic statutory salary is: More than 10 years.

The Cabinet of Ministers (Regulation No 836, 28 July 2009) sets lowest salary rates per month for teachers with work experience less than 5 years (4 610), from 5 to 10 years (4 695), and more than 10 years (4 781). Data on actual gross salary are from the Ministry of Education and Science, the State Education Information System. Ref. year: 2013/14 school year. Data are taken on October 2013, taking into account the respective type of education institution and position.

Average salary (including state social insurance mandatory contributions) of integrated primary and lower secondary education teacher comprises EUR 794 per month. Average salary (including state social insurance mandatory contributions) of general upper secondary education teacher comprises EUR 874 per month. It is calculated taking into account salaries of those teachers who work from 1 to 1.9 workload (1 workload includes 21 hours, maximum allowable working time in one institution is 40 working hours per week). Average teacher salary includes payment for teaching work, including all additional responsibilities, additional pedagogic work, as for instance additional work of extra-curricular activities (interest-related or hobby education), boarding-school teacher responsibilities. The funding includes public funding in total. Because of several changes in the State Education Information System, data may not be comparable to the previous years.

#### Salarv Salary allowances increase/decrease for teachers Decision making levels 2013/14: **Further formal qualifications** Not applicable No change **Further CPD qualifications** Not applicable Positive teaching performance appraisal or students' results Central | School Teachers who in the framework of European Social Fund project "Promotion of Educators' Competitiveness within the Optimization of Educational System" have obtained 3rd, 4th and 5th quality level are entitled to get an allowance of 8 %, 20 % and 25 % respectively, calculated from the minimum salary rate. (Directors of general and vocational schools, their deputies, heads of units and methodologists are entitled to this allowance for their pedagogical work calculated from the minimums salary rate of teachers). Additional allowance up to 7 % of teachers' salary fund of the institution. Additional responsibilities 1) Additional payment for additional teaching/pedagogic work (except substitution of absent teacher), up to 20 % of the monthly basic salary or hourly tariff rate. 2) A teaching workload includes also individual work with a pupil, marking/correcting of written tests/works, a class upbringing work: (a) class upbringing work has tarriffed as up to six hours per week; (b) correcting/marking of written works in languages, literature and mathematic -up to six hours per one work rate in a week, in other subjects - up to one hour in a week per work rate; (c) preparation to the lessons - up to two hours in a week per work rate; (d) individual work with pupils has tarrified up to two work hours in a week par work rate (for teachers in state gymnasiums - more than two hours per work rate in a week). Geographical location (high cost of living, disadvantaged or remote area) Not applicable Teaching pupils/students with special education needs or challenging circumstances Central 10-30 % of the monthly basic salary Participation in extracurricular activities Not applicable **Overtime** Not applicable There are, in addition, allowances for: 1) Teachers of state gymnasiums and vocational education competence centres: 10 % of monthly salary; 2) Divided day for teachers whose workload does not exceed one work rate and who agree to divide working day in two parts, if a break is longer than two hours: 20 % of teacher monthly salary rate or according to hourly rate proportionally to number of work hours for working time of divided working day. Salary rate per hour is calculated by dividing monthly salary rate with 84 for 21 hours per week; with 96 for 24 hours per week; with 120 for 30 hours per week; with 144.7 for 36 hours per week; with 168.7 for 40 hours per week; with 64 for 640 hours per year; with 75.6 for 756 hours per year; with 96 for 960 hours per year. Teacher's work load - total amount of tariffied hours per week (year) should not exceed 40 hours working week (except substitution of absent colleague)

LATVIA SCHOOL HEADS

Decision m school heads' basic st	Salaries in the private sector		
Pre-primary education	Central level   Local level/municipality	In the private sector, the school	
Primary education	Central level   Local level/municipality	board decides about salaries taking into account the Regulation of the Cabinet of Ministers because many	
General lower secondary education	lower secondary education Central level   Local level/municipality		
General upper secondary education	Central level   Local level/municipality	of the private schools (with the exception of the International school) receive state earmarket	
For pre-primary education institutions' heads local authorities. For primary, lower secondar set by central authority while their salaries defauthority or the ministry.	Stall.		

school heads in public schools					Since September 2012, there are 16 minimum monthly salary rate categories according to the size of
	Basic statu	itory salary	Average actual		the education institution, between
	Minimum	Maximum	salary		EUR 700 per month for schools with less than 100 pupils and
	EUR	EUR		EUR	EUR 1 371 per month for schools
Pre-primary	NA	No data	Pre-primary level (ISCED0)	9 879	with more than 2 601 pupils. Source: Regulation of the Cabinet of Ministers No 836, 28 July, 2009;
Primary (between 251 and 400 pupils)	9 135	No data	Primary level	12 379	http://likumi.lv/doc.php?id=195578. In the table, only three reference values are indicated.
Primary (between 601 and 800 pupils)	10 125	No data			Data on average actual salaries are from the Ministry of Education
Primary (between 1 001 and 1 200 pupils)	11 201	No data			and Science, the State Education Information System. Ref. year: 2013/14 school year. Data are taken on October 2013, taking into
Lower secondary (between 251 and 400 pupils)	9 135	No data	Lower secondary level	12 003	account the respective type of education institution and position.  Upper secondary level includes
Lower secondary (between 601 and 800 pupils)	10 125	No data			school heads' salaries of gymnasiums, state gymnasiums and evening schools.
Lower secondary (between 1 001 and 1 200 pupils)	11 201	No data			
Upper secondary (between 251 and 400 pupils)	9 135	No data	Upper secondary level	13 455	
Upper secondary (between 601 and 800 pupils)	10 125	No data			
Upper secondary (between 1 001 and 1 200 pupils)	11 201	No data			

#### Salary allowances for school heads

**Decision making levels** 

#### **Further formal qualifications**

Not applicable

#### **Further CPD qualifications**

Not applicable

#### Positive teaching/management performance appraisal

Central | Local

Teachers who in the framework of European Social Fund project 'Promotion of Educators' Competitiveness within the Optimization of Educational System' have obtained 3rd, 4th and 5th quality level are entitled to get an allowance of 8 %, 20 % and 25 % respectively, calculated from the minimum salary rate. Directors of general and vocational schools, their deputies, heads of units and methodologists are entitled to this allowance for their pedagogical work calculated from the minimums salary rate of teachers.

Additional responsibilities Central | Loca

Amount of additional teaching work together with tariffied head's work rate may not exceed 1.3 of work rate. Monthly salary is calculated as following: monthly salary rate multiplied by actual workload per week and divided by number of hours per week, which corresponds to one monthly salary rate. School head may teach up to 12 contact hours. The allowance for this additional responsibility is calculated according to the teachers' salary calculation principle (21 contact hours). The allowances funding is from both the state and municipality budget, but in some cases (low number of pupils in school) only from municipality budget.

Geographical location (high cost of living, disadvantaged or remote area)

Not applicable

#### Teaching/coordinating classes with pupils/students with special education needs or challenging circumstances

10-30 % of the monthly basic salary. Amount of additional teaching work together with tariffied head's work rate may not exceed 1.3 of work rate

#### Participation in extracurricular activities

Not applicable

**Overtime** 

Not applicable

**LITHUANIA TEACHERS** 

#### **Decision making levels for setting** teachers' basic statutory salaries in public schools

3 774

#### **Pre-primary education** Central level **Primary education** Central level General lower secondary education Central level General upper secondary education Central level

13 030

Lower secondary **Upper secondary** 

#### Salaries in the private sector

Teachers' basic statutory salaries are defined for public and private grant-aided schools using the same methods. Private independent schools determine their basic statutory salaries themselves.

Aiman gross salaries of fair time fairy qualified teachers in public schools									
	Ва	asic stat	Average actual						
	Minin	num	Maxim	salary					
	LTL	EUR	LTL	LTL EUR		EUR			
Pre-primary	16 104	4 664	29 573	8 565	No data	No data			
Primary	13 030	3 774	24 010	6 954	No data	No data			
Lower secondary	13 030	3 774	24 010	6 954	No data	No data			

24 010

Annual gross salaries of full time fully qualified teachers in public schools

The average number of years that a reference teacher must complete to obtain the maximum basic statutory salary is: 15 years and more.

Data on gross annual statutory salaries are from the Procedure of Salary Payment to the Staff of Educational Institutions and Educational Staff of Other Institutions, approved by the Minister of Education and Science (order No V-1245, 19 December 2013) and from the Improvement o remuneration arrangements of budgetary institutions and organizations workers, approved by the Government of the Republic of Lithuania (resolution No 511, 8 July 1993).

6 954

No data

No data

The specific size of the salary coefficient depends on the teachers' education, experience and his/her qualification category. The salary coefficien is determined by the school head in agreement with employee representatives. The minimum and the maximum basic gross annual statutory salaries are calculated on the basis of 18 pedagogical hours per week. The tariff-based salaries for teachers may also include 0,5-5 hours (in the event that a teacher has 18 class contact hours per week) for these activities: checking of pupils' written work, preparation for lessons of laboratory work, class management, practical training and research, work planning, event organization, preparation of projects and participation in these projects and other additional activities.

Salary increase/ decrease	Salary allowances for teachers	Decision making levels
2013/14:	Further formal qualifications	Central   School
No change : salaries frozen	Teachers who are holders of a scientific degree or a pedagogical (academic) title and their specialisation may be paid monthly premiums equal to 1 basic monthly salary.  Further CPD qualifications	who teach in the field of
	Not applicable  Positive teaching performance appraisal or students' results  Percentage of the basic salary	School
	Additional responsibilities  Percentage of the basic salary	Central   School
	Geographical location (high cost of living, disadvantaged or remote area)  Not applicable	
	Teaching pupils/students with special education needs or challenging circums  Percentage of the basic salary	stances Central   School
	Participation in extracurricular activities  Additional tariff-based hours	Central   School
	Not applicable	
	Schools heads has the right to determine other payments.	

LITHUANIA SCHOOL HEADS

## Decision making levels for setting school heads' basic statutory salaries in public schools Pre-primary education Primary education Central level General lower secondary education Central level Central level Central level Central level

## Salaries in the private sector

School heads' basic statutory salaries are defined for public and private grant-aided schools using the same methods. Private independent schools determine their basic statutory salaries themselves.

Annual gross salaries of full time fully qualified school heads in public schools									
	Basic statutory salary Average actual								
	Minin	num	salary						
	LTL	EUR	LTL	EUR	LTL	EUR			
Pre-primary	26 279	7 611	58 853	17 045	No data	No data			
Primary	32 574	9 434	63 538	18 402	No data	No data			
Lower secondary	32 574	9 434	63 538	18 402	No data	No data			
Upper secondary	32 574	9 434	63 538	18 402	No data	No data			

Data on gross annual statutory salaries are from the Procedure of Salary Payment to the Staff of Educational Institutions and Educational Staff of Other Institutions, approved by the Minister of Education and Science (order No V-1245, 19 December 2013) and from the Improvement of remuneration arrangements of budgetary institutions and organizations workers, approved by the Government of the Republic of Lithuania (resolution No 511, 8 July 1993).

The specific size of the salary coefficient depends on the number of pupils in the school and the school heads' managerial qualification category and teaching experience. School heads are required to have five contact hours per week. The salary coefficients for school heads include payment for preparation for lessons and checking of written work.

Salary allowances for school heads	Decision making levels
Further formal qualifications	Central   Municipal
The founder may establish a premium that is equal to one basic salary, 0.5 - for school heads without managerial qua	lification category.
Further CPD qualifications	
Not applicable	
Positive teaching/management performance appraisal	Central   Municipal
Percentage of the basic salary	
Additional responsibilities	Central   Municipal
Percentage of the basic salary	
Geographical location (high cost of living, disadvantaged or remote area)	
Not applicable	
Teaching/coordinating classes with pupils/students with special education needs or challenging circumstances	Central   Municipal
Percentage of the basic salary	
Participation in extracurricular activities	
Not applicable	
Overtime	
Not applicable	
Schools founder has the right to determine other payments.	

LUXEMBOURG TEACHERS

# Decision making levels for setting teachers' basic statutory salaries in public schools Pre-primary education Central level Central level General lower secondary education Central level Central level Central level Central level

## Salaries in the private sector

Private grant-aided and private independent schools determine their teachers' basic statutory salaries themselves.

Annual gr	The average number of years that a reference teacher must complete to obtain the maximum			
	Basic statu	basic statutory salary is: 25 years.		
	Minimum	Maximum	salary	Data on basic gross annual
	EUR	EUR	statutory salaries and data on average actual salaries are	
Pre-primary	70 450	124 462	No data	based on the teacher
Primary	70 450	124 462	No data	remuneration tables of the Ministry of Education. Ref. year:
Lower secondary	79 844	138 787	No data	1/10/2013.
Upper secondary	79 844	138 787	No data	

#### Salary Salary allowances increase/decrease for teachers **Decision making levels** 2013/14: **Further formal qualifications** Not applicable ↑: Adjustment to the cost of living for employees in **Further CPD qualifications** the education sector Not applicable Positive teaching performance appraisal or students' results Automatic indexation of salaries Not applicable **Additional responsibilities** Not applicable **Geographical location** (high cost of living, disadvantaged or remote area) Teaching pupils/students with special education needs or challenging circumstances Not applicable Participation in extracurricular activities Central Reducation in the number of classes per week Central **Overtime** Pre-primary and primary level - lump sum Secondary level - calculation based on the career points

LUXEMBOURG SCHOOL HEADS

# Decision making levels for setting school heads' basic statutory salaries in public schools Pre-primary education Primary education Central Level Primary education Central Level General lower secondary education Central level Central level There are no school heads in pre-primary and primary education institutions.

Annual gr sc	Data on basic gross annual statutory salaries and data on average actual salaries are from			
	Basic state Minimum EUR	utory salary Maximum EUR	the teacher remuneration tables of the Ministry of Education. Ref. year: 1/10/2013 (minimum based on 540 pts and maximum on 650	
Pre-primary Primary Lower secondary Upper secondary	Not applicable Not applicable 126 811 126 811	Not applicable Not applicable 152 642 152 642	No Data No Data No Data No Data	pts).

Salary allowances for school heads	Decision making levels
Further formal qualifications	
Not applicable	
Further CPD qualifications	
Not applicable	
Positive teaching/management performance appraisal	
Not applicable	
Additional responsibilities	
Not applicable	
Geographical location (high cost of living, disadvantaged or remote area)	
Not applicable	
Teaching/coordinating classes with pupils/students with special education needs or challenging cir	cumstances
Not applicable	
Participation in extracurricular activities	
Not applicable	
Overtime	
Not applicable	

HUNGARY TEACHERS

## Decision making levels for setting teachers' basic statutory salaries in public schools Pre-primary education Primary education Central level General lower secondary education General upper secondary education Central level Central level

## Salaries in the private sector

Regulations stipulate the same promotion system for all teachers regardless of the employer

	The average number of years that a reference teacher must complete to						
Basic statutory salary Average actual							obtain the maximum basic
	Minim	num	Maximum				statutory salary is: 42
	HUF	EUR	HUF	EUR	HUF	EUR	years.
Pre-primary	1 443 336	4 696	3 651 804	11 881	2 187 800	7 118	Source: Act on Public
Primary	1 922 004	6 253	3 651 804	11 881	2 440 800	7 941	Education (CXC, 2011); Gov. Decree No 483/2013
Lower secondary	1 922 004	6 253	4 001 268	13 018	2 440 800	7 941	(XII.17.)
Upper secondary	2 105 928	6 851	4 001 268	13 018	2 781 700	9 050	(7411-17-)

#### Salary Salary allowances increase/decrease for teachers **Decision making levels** 2013/14: **Further formal qualifications** ↑: Reform of teachers' **Further CPD qualifications** salaries Positive teaching performance appraisal or students' results Teachers' salaries have been increased in order to motivate young people to be a teacher and to Additional responsibilities Central motivate teachers for 1) Allowance for leadership: 20-40 % of HUF 120 278, 160 167 or 175 494 /month (for the deputy school professional development head/s), 5-10 % of HUF 120 278, 160 167 or 175 494 /month (for the team leaders of working groups of teachers) .20-40 % of HUF 120 278, 160 167 or 175 494 /month (for the school/kindergarten division head/s ) 20 % of HUF 120 278, 160 167 or 175 494 /month (for the deputy head/s of school/kindergarten division/s) 2) Allowance for form teachers: 10-30 % of HUF 160 167 or 175 494 /month 3) Allowance for teaching ethnic minority classes in an ethnic minority language: 10 % of 120 278, 160 167 or 175 494 /month 4) Allowance for former school head/s working at the same school: 25 % of his/her former school head allowance (only after more than 10 year leadership) Central Geographical location (high cost of living, disadvantaged or remote area) 1) Allowance for teaching SEN pupils/students: 5-10 % of 120 278, 160 167 or 175 494/month Teaching pupils/students with special education needs or challenging circumstances Allowance for teaching at schools in disadvantaged areas: 10-30 % of HUF 120 278, 160 167 or 175 494/month Participation in extracurricular activities Central **Overtime** Hourly pay rate for overtime: the basic salary is divided by 138.5

HUNGARY SCHOOL HEADS

# Decision making levels for setting school heads' basic statutory salaries in public schools Pre-primary education Primary education Central level General lower secondary education Central level Central level Central level Central level Central level

Salaries in the private sector						
No data						

school heads in public schools							School heads' basic gross annual statutory salaries shown in this figure
Basic statutory salary Average actual							correspond to the statutory
	Minimum Maximum salai					ary	salaries of teachers plus the
	HUF	EUR	HUF	EUR	HUF	EUR	allowance for school head leadership (40-80 % of HUF
Pre-primary	3 267 408	10 630	5 189 412	16 883	No data	No data	160 167 or 175 494 /month).
Primary	3 267 408	10 630	5 189 412	16 883	No data	No data	
Lower secondary	3 267 408	10 630	5 686 008	18 499	No data	No data	
Upper secondary	3 580 080	11 647	5 686 008	18 499	No data	No data	

Salary allowances for school heads	Decision making levels
Further formal qualifications	
Further CPD qualifications	
Positive teaching/management performance appraisal	
Additional responsibilities	Central
Allowance for teaching ethnic minority classes in an ethnic minority language: 10 % of 160 167 or 175 494 /mc	nth
Geographical location (high cost of living, disadvantaged or remote area)	Central
1) Allowance for teaching SEN pupils/students: 5-10 % of 160 167 or 175 494 /month	
Teaching/coordinating classes with pupils/students with special education needs or challenging	circumstances Central
Allowance for teaching at schools in disadvantaged areas: 10-30 % of HUF 160 167 or 175 494 /month	
Participation in extracurricular activities	
Overtime	Central
Hourly pay rate for overtime: the basic salary is divided by 138.5	

MALTA TEACHERS

## Decision making levels for setting teachers' basic statutory salaries in public schools Pre-primary education Primary education Central level General lower secondary education Central level General upper secondary education N/A Central level

## Salaries in the private sector

Teachers' basic statutory salaries are defined using the same methods for public, private grantaided and private independent schools.

## Annual gross salaries of full time fully qualified teachers in public schools

To the state of th								
	Basic statu	Average actual						
	Minimum	Minimum Maximum						
	EUR	EUR	EUR					
Pre-primary (Kindergarten Assistant 1)	12 457	16 184	No data					
Pre-primary (Kindergarten Assistant 2)	15 106	19 582	No data					
Primary	18 254	23 997	No data					
Lower secondary	18 254	23 997	No data					
Upper secondary	18 254	23 997						

The average number of years that a reference teacher must complete to obtain the maximum basic statutory salary is: Kindergarten Assistant 1 (preprimary teacher): 12 years Kindergarten Assistant 2 (preprimary teacher): 7 years Teacher (primary, lower secondary and upper secondary): 18 years

Data on basic gross annual statutory salaries are from the Financial Estimates for 2014 presented by the Ministry for Finance. https://www.gov.mt/en/Pages/budget2014.aspx [Budgetary Estimates 2014 - Financial Estimates 2014 - 25 Appendices - I. Schedule Grades.pdf]. Teachers' salaries for upper secondary education refer to the institutions that fall under the direct responsibility of the Education Directorates.

## Salary increase/decrease

#### 2013/14:

†: General salary adjustment for all public employees

In October 2012 a Collective Agreement for all public service employees came into force granting them a 2.5 % annual salary increase for the years between 2011 and 2016.

## Salary allowances for teachers

**Decision making levels** 

#### **Further formal qualifications**

A single, fixed allowance depending on the qualification achieved as long as the degree/diploma is not a prerequisite qualification for appointment in the relevant grade. Only one allowance is granted that to the highest additional qualification obtained.

Diploma: EUR 349 per annum; Degree: EUR 466 per annum; Master: EUR 699 per annum; Doctorate: EUR 932 per annum

#### **Further CPD qualifications**

Central

EUR 11.65 per hour. This payment refers to three two-hourly compulsory professional development sessions held after school hours during each school year.

#### Positive teaching performance appraisal or students' results

Not applicable

#### **Additional responsibilities**

Central

Kindergarten Assistants (pre-primary level) receive a EUR 300 allowance per annum.

Teachers from primary to upper secondary level receive an allowance of EUR 600, EUR 650 or EUR 800 per annum depending on the number of years of service. Heads of department receive a EUR 1 100 annual allowance.

Geographical location (high cost of living, disadvantaged or remote area)

Not applicable

Teaching pupils/students with special education needs or challenging circumstances

Not applicable

#### Participation in extracurricular activities

Not applicable

#### **Overtime**

Not applicable

MALTA SCHOOL HEADS

#### **Decision making levels for setting** Salaries in school heads' basic statutory salaries in public schools the private sector **Pre-primary education** Central level School heads' basic statutory salaries are defined using the same methods for public, Central level **Primary education** private grant-aided and private independent schools. General lower secondary education Central level General upper secondary education Central level School heads' salaries for upper secondary education refer to the institutions that fall under the direct responsibility of the Education Directorates.

Annual gross salaries of full time fully qualified schools				Data on basic gross annual statutory salaries are from the Financial Estimates for 2014 presented by the Ministry for Finance.
	Basic state Minimum EUR	utory salary Maximum EUR	Average actual salary EUR	https://www.gov.mt/en/Pages/budget2014.aspx [Budgetary Estimates 2014 - Financial Estimates 2014 - 25 Appendices - I. Schedule Grades.pdf].  Teachers' salaries for upper secondary education refer to the institutions that fall under the direct responsibility of the Education Directorates.
Pre-primary Primary Lower secondary Upper secondary	22 268 22 268 22 268 22 268	25 846 25 846 25 846 25 846	No data No data No data No data	

Salary allowances for school heads	Decision making levels
Further formal qualifications  A single, fixed allowance depending on the qualification achieved as long as the degree/diploma is not a appointment in the relevant grade. Only one allowance is given, that to the highest additional qualification obtained Diploma: EUR 349 per annum  Degree: EUR 466 per annum  Master: EUR 699 per annum  Doctorate: EUR 932 per annum	
Further CPD qualifications	Central
EUR 11.65 per hour. This payment refers to three two-hourly compulsory professional development sessions each school year.	held after school hours during
Positive teaching/management performance appraisal	
Not applicable	
Additional responsibilities	Central
EUR 2 500, EUR 3 000, EUR 3 500 or EUR 4 000 per year depending upon the number of pupils. The minimedads of school with less than 500 pupils while the maximum allowance is attributed to heads of school with mor	
Geographical location (high cost of living, disadvantaged or remote area)	
Not applicable	
Teaching/coordinating classes with pupils/students with special education needs or challenging cir	cumstances
Not applicable	
Participation in extracurricular activities	
Not applicable	
Overtime	
Not applicable	

N/A

THE NETHERLANDS TEACHERS

## Decision making levels for setting teachers' basic statutory salaries in public schools

## Pre-primary education Central level Primary education Central level General lower secondary education Central level General upper secondary education Central level Not applicable

Upper secondary level (LB) (ISCED 3; only general secondary

education included)

## Salaries in the private sector

School heads' basic statutory salaries are defined following the same methods for public, private government dependent schools. No data available for private independent schools, which are only a few.

#### Annual gross salaries of full time fully qualified teachers in public schools The average number of years that a reference teacher must complete to obtain the **Basic statutory salary** Average actual maximum basic statutory salary is: Primary level 15 **Minimum** Maximum salary years and 12 years in (upper) **EUR EUR EUR** Secundary level since 2014 **Pre-primary** No data No data No data 32 225 50 993 No data **Primary level** Secondary level (ISCED2) 34 230 70 458 No data

70 458

No data

34 230

Salary increase/decrease	Salary allowances for teachers	Decision making levels			
2013/14:	Further formal qualifications	School			
No Change: Salaries frozen	Information on method of calculation and reference values not available				
	Further CPD qualifications	School			
	Information on method of calculation and reference values not available				
	Positive teaching performance appraisal or students' results	School			
	Information on method of calculation and reference values not available				
	Additional responsibilities	School			
	Information on method of calculation and reference values not available				
	Geographical location (high cost of living, disadvantaged or remote area)				
	Not applicable				
	Teaching pupils/students with special education needs or challenging circumstances				
	Not applicable				
	Participation in extracurricular activities	School			
	Information on method of calculation and reference values not available				
	Overtime	School			
	Information on method of calculation and reference values not available	· 			
	Primary education: a teacher gets an allowance of EUR 850 a year (paid monthly) and an allowance of EUR 715.21 (paid in August), as soon as he/she has reached the maximum salary.  Secondary education: a teacher gets an allowance of EUR 1 331 a year (paid in August), as soon as he/she has reached the maximum salary.  Other salary allowances are possible but are hardly used by schools.				

## THE NETHERLANDS

## **SCHOOL HEADS**

Decision school heads' basid	Salaries in the private sector	
Pre-primary education	Central level	School heads' basic statutory
Primary education	Central level	School heads' basic statutory salaries are defined following the same methods for public,
General lower secondary education	Central level	private government dependent schools. No data
General upper secondary education	Central level	available for private independent schools, which
Not applicable		are only a few.

Annual gross salaries of full time ful	School leader in secondary education refers to the fact			
	Basic statutory salary  Minimum Maximum salary			that a school head works only within the school. A Chairman Central Board is
Pre-primary Primary Secondary level (ISCED 2) Upper secondary level (ISCED 3; only general secondary education included)	no data 39 945 44 367 44 367	no data 74 169 90 315 90 315	No data No data No data No data No data	not only responsible for one school but has broader responsibilities for more schools within the same Board.

Salary allowances for school heads	Decision making levels
Further formal qualifications	School
Information on method of calculation and reference values not available	
Further CPD qualifications	School
Information on method of calculation and reference values not available	
Positive teaching/management performance appraisal	School
Information on method of calculation and reference values not available	
Additional responsibilities	School
Information on method of calculation and reference values not available	
Geographical location (high cost of living, disadvantaged or remote area)	
Not applicable	
Teaching/coordinating classes with pupils/students with special education needs or challenging circ	cumstances
Not applicable	
Participation in extracurricular activities	School
Information on method of calculation and reference values not available	
Overtime	School
Information on method of calculation and reference values not available	
Every school leader in primary education gets an allowance of EUR 298 a month and an allowance of EUR 238 in Other salary allowances are possible but are hardly used by schools.	n August.

AUSTRIA TEACHERS

# Decision making levels for setting teachers' basic statutory salaries in public schools

Pre-primary education Regional level
Primary education Central level
General lower secondary education Central level
General upper secondary education Central level
Basic statutory salaries are regulated by Federal Remuneration Act.

## Salaries in the private sector

The same regulations apply for public and private grant-aided schools. At private independent schools, in general, the owner of the school defines the teachers' basic statutory salaries.

# Annual gross salaries of full time fully qualified teachers in public schools

**Basic statutory salary** Average actual Minimum **Maximum** salary **EUR EUR EUR** No data No data No data **Pre-primary Primary** 29 802 57 032 No data 59 639 32 767 68 730 Lower secondary (Academic schools) Lower secondary (General schools) 29 802 57 032 No data 32 767 68 730 59 639 **Upper secondary (Academic schools)** 

The average number of years that a reference teacher must complete to obtain the maximum basic statutory salary is: 34 years.

Data on basic statutory salaries are from the Federal Remuneration Act. Ref. year: 2014 (March-December)
Average actual salaries are calculated using SAP data. Only teachers at the academic secondary schools were considered. School heads are included. Ref. year: 2013.

## Salary increase/decrease

#### 2013/14:

†: General salary adjustment for all public employees

A reform of teachers' salaries was decided in 2013 and will become effective from 1 September 2015.

It was agreed upon higher initial salaries and a change of the salary progression scheme (away from the strong tendency towards higher salaries for longer service).

# Salary allowances for teachers

Decision making levels

### **Further formal qualifications**

Not applicable

## **Further CPD qualifications**

Not applicable

#### Positive teaching performance appraisal or students' results

Central | Regional | School

Lump sum bonus for outstanding performance or involvement in particularly successful projects

#### Additional responsibilities

Central | Regional | School

These allowances are in general defined as fixed amounts. However, the allowance for additional management responsibilities (department head in vocational education) is based on the teacher's length of service and the number of classes which fall into his or her responsibility.

**Geographical location** (high cost of living, disadvantaged or remote area)

Not applicable

## Teaching pupils/students with special education needs or challenging circumstances

Central | Regional | School

These allowances are in general defined as fixed amounts. However, the allowance for additional management responsibilities (department head in vocational education) is based on the teacher's length of service and the number of classes which fall into his or her responsibility.

### Participation in extracurricular activities

Not applicable

#### Overtime

Central | Regional | School

Teachers receive extra payment for overtime if they exceed their fixed legally defined teaching load. The calculation is based on a fixed percentage of the gross salary. Detailed regulations apply if teachers fall ill or are not able to give lessons as foreseen because of other reasons.

All allowances are regulated by federal laws. The decision on which particular teacher receives a certain allowance is made at regional and school level.

AUSTRIA SCHOOL HEADS

#### **Decision making levels for setting** Salaries in school heads' basic statutory salaries in public schools the private sector School heads' basic statutory salaries are defined using the same methods for public and **Pre-primary education** Regional level **Primary education** Central level private grant-aided schools. At private independent schools, in general, the owner of the school defines the school heads' basic General lower secondary education Central level statutory salaries. General upper secondary education Central level Basic statutory salaries are regulated by Federal Remuneration Act.

Annual gross salaries of full time fully qualified schools						
	Basic stat	Average actual	Federal Remuneration Act.			
	Minimum	Maximum	salary	Act.		
	EUR	EUR	EUR			
Pre-primary Pre-primary	No data	No data	No data			
Primary (big)	40 594	65 950	No data			
Primary (small)	35 736	60 441	No data			
Lower secondary (> 4 classes, General schools)	40 594	65 950	No data			
Lower secondary (small)	35 736	60 441				
Upper secondary (> 12 classes, Academic secondary schools)	53 136	80 891				
Upper secondary (small)	48 850	76 024				

Salary allowances for school heads	Decision making levels
Further formal qualifications	
Not applicable	
Further CPD qualifications	
Not applicable	
Positive teaching/management performance appraisal	Central   Regional   School
Lump sum bonus for outstanding performance or involvement in particular successful projects	
Additional responsibilities	Central   Regional   Schoo
These allowances are in general defined as fixed amounts. However, the allowance for additional management head in vocational education) is based on the teacher's length of service and the number of classes which fall into	
Geographical location (high cost of living, disadvantaged or remote area)	
Not applicable	
Teaching/coordinating classes with pupils/students with special education needs or challenging circumstances	Central   Regional   Schoo
These allowances are in general defined as fixed amounts. However, the allowance for additional management head in vocational education) is based on the teacher's length of service and the number of classes which fall into	
Participation in extracurricular activities	
Not applicable	
Overtime	Central   Regional   Schoo
School heads receive extra payment for overtime if they exceed their fixed legally defined teaching load. The percentage of the gross salary. Detailed regulations apply if the school head falls ill or is not able to give lesson reasons.	
Depending on the size of the school, school heads are granted a reduction of the teaching load (up to 100 % give lessons, they are eligible for all teachers' allowances.	at big schools). If school heads

POLAND TEACHERS

# Decision making levels for setting teachers' basic statutory salaries in public schools

# Pre-primary education Central level Primary education Central level General lower secondary education Central level General upper secondary education Central level

## Salaries in the private sector

Teachers' basic statutory salaries at private grantaided and private independent schools are defined in accordance with the Labour Code as well as in the remuneration rules applicable in particular school statutes.

# Annual gross salaries of full time fully qualified teachers in public schools

	Ва	sic stat	Average actual			
	Minimum		Maximum		salary	
	PLN	EUR	PLN EUR		PLN	EUR
Pre-primary	22 805	5 449	38 054	9 092	49 005	11 709
Primary	22 805	5 449	38 054	9 092	56 168	13 420
Lower secondary	25 687	6 137	43 390	10 367	57 079	13 638
Upper secondary	29 043	6 939	49 666	11 867	55 821	13 337

The average number of years that a reference teacher must complete to obtain the maximum basic statutory salary is: 20 years.

Data on gross annual statutory salaries are from the Act of 26 January 1982 Teachers' Charter (with further amendments) plus executive regulations related to salaries. Minimum and maximum teacher's gross annual statutory salaries for primary and lower secondary education are calculated for teachers with minimum full qualifications. However, approximately 90 % of teachers have higher levels of qualification and receive higher remuneration. The reference year for actual salaries is 2012/13 (Source: School Education Information System (SIO), March 2012).

## Salary increase/decrease

#### 2013/14:

No change:

Statutory salaries of teachers have not changed in the school year 2013/14. The small increase in maximum salaries is due to the increase in the 13th month payment. The increase in the 13th month payment is due to the increase in teacher salaries on the 1 September 2012 by 3.8 %. (The13th month payment is disbursed for previous year.)

## Salary allowances for teachers

**Decision making levels** 

Central

#### **Further formal qualifications**

The amount specified in the regulation for different levels of education obtained.

#### **Further CPD qualifications**

Not applicable

#### Positive teaching performance appraisal or students' results

Central | Local | School

Motivation incentive (teaching and pedagogical achievements, introducing effective teaching innovations, involvement in the teaching work, exceptionally effective in fulfilling tasks and duties and implementing into the school life educational priorities of the school governing body in accordance with local education policy): the amount specified in the regulations adopted by the local governments and upon a decision of the school head. In addition, awards may be granted for outstanding assessment in the evaluation of teacher's performance and for outstanding educational and pedagogical achievements.

#### **Additional responsibilities**

Central | Local | School

The amount specified in the regulations adopted by the local self-governments and upon a decision of the school head.

#### Geographical location (high cost of living, disadvantaged or remote area)

Central | Local

10 % of basic gross annual statutory salary lowered by the amount of seniority allowance and the 13th month salary for working in a rural area or in a town of a population of less than 5 000. Accommodation allowance: the amount specified in the regulations adopted by the local governments.

## Teaching pupils/students with special education needs or challenging circumstances

Central | Local

The amount specified in the regulations adopted by the local governments.

#### Participation in extracurricular activities

Not applicable

Overtime Central

Payment for one hour overtime = personal rate of basic monthly salary (seniority allowance and the 13th month salary excluded) divided by (4.16 x compulsory teaching hours weekly)

Other awards can be granted for different activities.

## POLAND SCHOOL HEADS

# Decision making levels for setting school heads' basic statutory salaries in public schools Pre-primary education Central level Central level General lower secondary education Central level Central level Central level Central level

## Salaries in the private sector

School heads' basic statutory salaries at private grant-aided and private independent schools are defined in accordance with the Labour Code as well as in the remuneration rules applicable in particular school statutes.

# Annual gross salaries of full time fully qualified school heads in public schools

school fleads in public schools							
	Ва	asic statu	Average actual				
	Minimum Maximum				salary		
	PLN	EUR	PLN	EUR	PLN	EUR	
Pre-primary	29 015	6 933	38 054	9 092	71 982	17 199	
Primary	29 015	6 933	38 054	9 092	76 530	18 286	
Lower secondary	32 910	7 863	43 390	10 367	78 441	18 742	
Upper secondary	37 606	8 985	49 666	11 867	79 039	18 885	

Data on gross annual statutory salaries are from the Act of 26 January 1982 Teachers' Charter (with further amendments) plus executive regulations related to salaries. The reference year for actual salaries is 2012/2013 (Source: School Education Information System (SIO), March 2012).

#### Salary allowances for school heads

**Decision making levels** 

Central

#### **Further formal qualifications**

The amount specified in the regulation for different levels of qualification obtained.

#### **Further CPD qualifications**

Not applicable

#### Positive teaching/management performance appraisal

Central | Local | School

Motivation incentive (teaching and pedagogical achievements, introducing effective teaching innovations, involvement in the teaching work, exceptionally effective in fulfilling tasks and duties and implementing into the school life educational priorities of the school governing body in accordance with local education policy): the amount specified in the regulations adopted by the local governments and upon a decision of the school head. In addition, awards may be granted for outstanding assessment in the evaluation of teacher's performance and for outstanding educational and pedagogical achievements.

#### Additional responsibilities

Central | Local | School

Additional responsibilities including managerial responsibilities, class headship, methodological advisory role or supervision and consultation for trainee teachers. The amount of this allowance depends on a decision of the school running body.

#### Geographical location (high cost of living, disadvantaged or remote area)

Central | Local

10 % of basic gross annual statutory salary lowered by the amount of seniority allowance and the 13th month salary for working in a rural area or in a town of a population of less than 5 000. Accommodation allowance: the amount specified in the regulations adopted by the local governments.

## Teaching/coordinating classes with pupils/students with special education needs or challenging circumstances

Central | Local

The amount specified in the regulations adopted by the local governments.

## Participation in extracurricular activities

Not applicable

#### Overtime

Central

Payment for one hour overtime = personal rate of basic monthly salary (seniority allowance and the 13th month salary excluded) divided by (4.16 x compulsory teaching hours weekly). School heads are entitled to overtime in the case when they teach full-time.

Other awards can be granted for different activities.

PORTUGAL TEACHERS

# Decision making levels for setting teachers' basic statutory salaries in public schools

# Pre-primary educationCentral levelPrimary educationCentral levelGeneral lower secondary educationCentral levelGeneral upper secondary educationCentral level

# Salaries in the private sector

Private schools regulate their teachers' salaries in function of a pay scale which is different from the pay scale used at public schools. This pay scale is a guideline for private schools but is not binding.

# Annual gross salaries of full time fully qualified teachers in public schools

	Basic s sal	Average actual	
	Minimum	salary	
	EUR	EUR	EUR
Pre-primary	21 458	41 164	No data
Primary	21 458	41 164	No data
Lower secondary	21 458	41 164	No data
Upper secondary	21 458	41 164	No data

The average number of years that a reference teacher must complete to obtain the maximum basic statutory salary is: about 34 years in the case of a regular career. Teachers stay, at least, four years in each echelon, except in the 5th echelon where they may stay only two years. Nevertheless there are no teachers in the last echelon.

The law in force, which defines a teacher's career, does not distinguish teacher's salaries by the level of education: is unicategorial. The teacher's career is divided into 10 steps (teacher's progress within these steps overtime and in function of their evaluation, among other factors) and each one of the steps has a wage interval associated. Moreover, teachers in the autonomous regions (Açores and Madeira), and because the tax income (IRS) is lower, teachers receive a little bit more in terms of net income (but they also have the career divided into the same 10 steps).

Data on gross annual statutory salaries are from the Directorate-General for Planning and Financial Management of the Portuguese Ministry of Education and Science.

## Salary increase/decrease

## 2013/14:

Due to the economic crisis, teachers' salaries (as well as salaries of all public employees) had suffered a reduction. Until May teachers' salaries were equal to 20 939 EUR. However these reduction was suspended from June onwards due to the Decision of the Constitutional Court (Decision number 413/2014), the new data are shown in the table above.

for teachers	Decision making levels
Further formal qualifications	
Not applicable	
Further CPD qualifications	
Not applicable	
Positive teaching performance appraisal or students' results	
Not applicable	
Additional responsibilities	
Not applicable	
Geographical location (high cost of living, disadvantaged or remote area)	
Not applicable	
Teaching pupils/students with special education needs or challenging	g circumstances
Not applicable	
Participation in extracurricular activities	
Not applicable	
Overtime	Central
Between September and December 2013 (Law nº 66-B/2012 from 31 December teaching service are compensated in accordance with the following percenta weekly hour of daytime extra work; 18.75 % for the subsequent hours of ex 2014 the percentages are:: 25 % for the first weekly hour of daytime extra subsequent hours of extra work	ges: 12.5 % for the first tra work. From January

Salary allowances

## PORTUGAL SCHOOL HEADS

# Decision making levels for setting school heads' basic statutory salaries in public schools Pre-primary education Central level Primary education Central level General lower secondary education Central level Central level Central level

# Salaries in the private sector

Private schools regulate their teachers' salaries in function of a pay scale which is different from a pay scale used at public schools. This pay scale is a guideline role for private schools but is not binding. School heads' salaries should also be calculated according to years of service, position, number of students (in each school cluster or school), as well as school policies regarding teachers' salaries.

# Annual gross salaries of full time fully qualified school heads in public schools

Consor neads in public consors						
	Basic s sa	Average actual				
	Minimum	Maximum	salary			
	EUR	EUR	EUR			
Schools with less than 301 students	23 858	43 564				
Schools between 301 and 600 students	25 058	44 764				
Schools between 601 and 900 students	26 858	46 564				
Schools between 901 and 1 200 students	29 258	48 964				
Schools between 1 201 and 1 500 students	29 858	49 564				
Schools with more than 1 500 students	30 458	50 164				

School heads are teachers in the position or that have duties of a school head. There is no difference between school heads at different education levels. The amount that they receive is calculated according to their career position and number of pupils in their school cluster or school. The allowances are only paid twelve times per year, i.e., school heads do not receive the supplement at the end of the year and holiday payment (Dispacth no. 5/2010, 24 December). All school heads receive a salary allowance besides their salary which is defined in accordance with the number of pupils of each school cluster or school. This allowance varies between EUR 200 per month for schools with less than 301 students to EUR 750 per month for schools with more than 1 500 students. A school head may be the head of a school or a head of a school cluster that may have all levels of education. Data on gross annual statutory salaries are from the Directorate-General for Planning and Financial Management of the Portuguese Ministry of Education and Science.

## Salary allowances for school heads **Decision making levels Further formal qualifications** Not applicable **Further CPD qualifications** Not applicable Positive teaching/management performance appraisal Not applicable Additional responsibilities Not applicable Geographical location (high cost of living, disadvantaged or remote area) Teaching/coordinating classes with pupils/students with special education needs or challenging circumstances Not applicable Participation in extracurricular activities Not applicable **Overtime** Not applicable

ROMANIA TEACHERS

# Decision making levels for setting teachers' basic statutory salaries in public schools

Pre-primary educationCentral levelPrimary educationCentral levelGeneral lower secondary educationCentral levelGeneral upper secondary educationCentral level

# Salaries in the private sector

Private grant-aided and private independent schools are autonomous in the definition of their salaries, but teachers are employed in accordance with the Law of National Education 1/2011, art. 60 (3), [Legea Educatiei Nationale 1/2011, art. 60 (3)].

# Annual gross salaries of full time fully qualified teachers in public schools

The average number of years that a reference teacher must complete to obtain the maximum basic statutory salary is: 40 years.

Data on gross annual statutory salaries are from Law

63/10.05.2011 about salaries of teachers and staff in

**Basic statutory salary** Average actual Minimum Maximum salary RON EUR RON EUR RON | EUR **Pre-primary** 12 833 2 876 36 287 8 132 24 564 5 505 12 833 36 287 24 564 5 505 **Primary** 2 876 8 132 Lower secondary 13 655 3 060 36 287 8 132 24 972 5 597 13 655 3 060 36 287 8 132 24 972 5 597 **Upper secondary** 

education in 2011, Annex 2 [Legea 63/10.05.2011 privind salarizarea in anul 2011 a personalului didactic si auxiliar din invatamant, Anexa 2].

Data on average actual salaries are from Ministry of National Education, Human Resources Department. Ref. year: 2013/14 school year; calculation method: the coefficient of indexing 1.08x1.074 was applied for each month on the average annual actual gross salary in

national currency from 2011/12.

# Salary increase/decrease

2013/14:

No change

Starting with 1 January 2014, the basic salaries were increased by 10 %, for the new teachers, according to the OUG 103 / 2013 (around 38 000 teachers, from the total of 223 000 teachers from pre-primary, primary, lower secondary and upper secondary levels education. which corresponds to 17 % of teachers).

Salary allowances for teachers	Decision making levels
Further formal qualifications	Centra
Fixed pay scale, according to the professional situation and years of teaching exper	rience.
Further CPD qualifications	
Not applicable	
Positive teaching performance appraisal or students' results	Central   Local
Merit Graduation: 25 % of the basic salary granted 5 years consecutively and a Inspectorates to 16 % of all teachers in the county (methodology defined centrally a	and applied locally).
Additional responsibilities	Centra
20-25 % of the basic salary of a teacher for the position of a deputy head	
Geographical location (high cost of living, disadvantaged or remote area)	Loca
Up to 20 % of the basic salary for working in a remote area.	
Teaching pupils/students with special education needs or challenging circumstances	Central   Loca
Up to 15 % of the basic salary (methodology defined centrally and applied locally).	
Participation in extracurricular activities	
Not applicable	
Overtime	
Not applicable	

## ROMANIA SCHOOL HEADS

# Decision making levels for setting school heads' basic statutory salaries in public schools Pre-primary education Central level Central level General lower secondary education Central level Central level Central level Central level Central level

## Salaries in the private sector

Private grant-aided and private independent schools are autonomous in the definition of their salaries, but school heads are employed in accordance with the Law of National Education 1/2011 [Legea Educatiei Nationale 1/2011].

# Annual gross salaries of full time fully qualified school heads in public schools

	Basic statutory salary				Averaç	ge actual
	Minimum		Maximum		salary	
	RON	EUR	RON	EUR	RON	EUR
Pre-primary	14 752	3 306	45 359	10 166	No data	No data
Primary	14 752	3 306	45 359	10 166	No data	No data
Lower secondary	17 068	3 825	48 987	10 979	No data	No data
Upper secondary	17 068	3 825	48 987	10 979	No data	No data

School heads' basic salaries are set by Law 63/10.05.2011 about salaries of teachers and staff in education in 2011, Annex 4.2 [Legea 63/10.05.2011 privind salarizarea in anul 2011 a personalului didactic si auxiliar din invatamant, Anexa 4.2]. School heads' statutory salaries correspond to the statutory salaries of teachers plus allowances for the school head position. Allowances are calculated as follows: 15-25 % of the basic salary of educators or primary school teachers; 25-35 % of the basic salary of secondary school teachers.

#### Salary allowances for school heads

**Decision making levels** 

#### Further formal qualifications

Central

Fixed pay scale, according to the professional situation, years of teaching experience, number of classes and number of students.

#### **Further CPD qualifications**

Not applicable

#### Positive teaching/management performance appraisal

Central | Local

Merit graduation: 25 % of the basic salary granted 5 years consecutively and applied by County School Inspectorates to 16 % of all teachers in the county (methodology defined centrally and applied locally).

#### **Additional responsibilities**

Not applicable

Geographical location (high cost of living, disadvantaged or remote area)

Up to 20 % of the basic salary for working in a remote area.

Teaching/coordinating classes with pupils/students with special education needs or challenging circumstances

Central | Local

Up to 15 % of the basic salary (methodology defined centrally and applied locally).

#### Participation in extracurricular activities

Not applicable

#### Overtime

Not applicable

The allowances are regulated by the rules set for teachers. There are in addition allowances for school head positions.

**SLOVENIA TFACHERS** 

## **Decision making levels for setting** teachers' basic statutory salaries in public schools

#### **Pre-primary education** Central level **Primary education** Central level General lower secondary education Central level Central level General upper secondary education

## Salaries in the private sector

Teachers' basic statutory salaries are defined using the same methods for public, private grantaided and private independent schools if they get funding from nublic authorities

#### Annual gross salaries of full time fully qualified teachers in public schools

	Basic statu	tory salary	Average actual
	Minimum Maximum		salary
	EUR	EUR	EUR
Pre-primary	16 810	25 050	18 060
Primary	16 810	27 029	24 132
Lower secondary	16 810	27 029	24 612
Upper secondary	16 810	27 029	26 616

The average number of years that a reference teacher must complete to obtain the maximum basic statutory salary is: 25 years.

The gross annual statutory salaries are determined by the Public Sector Salary System Act, which specifies common salary bases of all employees in the public sector. Teachers are assigned on a wage grade between 30 to 43 (out of 65 grades).

Data on average actual salaries are from the Statistical Office of the Republic of Slovenia (SORS). The data on the average monthly gross earnings are temporary for year 2012. The calculations are based on the pays of teachers who worked for the same employer the entire year and had full-time employment. Holidays payment is not included. For pre-primary level, the actual gross salaries of pre-primary teacher assistants are also included. The teacher assistants must have completed at least a four-year upper secondary education and are assigned on a wage grade between 19 to 29. For upper secondary level, only teachers of general subjects and educators at residence halls for students are included.

#### Salary increase/decrease

#### 2013/14:

No change: General salary adjustment for all public employees (change below 1 %)

May 2013, Government and public sector unions have reached the agreement that has enabled the implementation of additional measures targeting salaries and other labour costs in the public sector in order to achieve greater fiscal balance from 1 June 2013 to 31 December 2014. Measures refer to reduction of basic salaries of public employees, decrease of some salary allowances permanently, freeze of promotion to higher wage grades and titles and freeze of some regular salary allowances. In accordance with the Intervention Acts (adopted in 2010, 2011, 2012) and the Agreement (2013), with the aim to balance public finances there has been no adjustment to the cost of living since 2011.

Salary allowances	
for teachers	Dec

#### **Further formal qualifications**

cision making levels Central | School

Fixed amounts per month: 1) academic specialization: EUR 23.27; 2) research master's degree: EUR 36.21; 3) doctor's degree: EUR 59.47.

#### **Further CPD qualifications**

Not applicable

#### Positive teaching performance appraisal or students' results

Central | School

- 1) Regular work performance: between 2 and 5 % of the basic annual salary
- 2) Work performance from increased workload additional teaching work: 100-130 % of the basic salary hour rate per teaching hour (not more than 5 hours weekly)

#### Additional responsibilities

Central | School

- 1) Head of a smaller branch unit: 9-10 % of the basic salary
- 2) Support to beginning teachers: 20 % of the basic salary for 4 teaching hours per week (ISCED 1, 2, 3) 3) Assuming teaching responsibility for a certain class: 7-13 % of the basic salary for 0.5-1 teaching hour per week (ISCED 1, 2, 3)

#### Geographical location (high cost of living, disadvantaged or remote area)

Not applicable

#### Teaching pupils/students with special education needs or challenging circumstances

Central | School

- 1) Teaching classes of pupils/students with special education needs: 8-18 % of the basic salary for teaching hours
- 2) Teaching at in-hospital classes: 7 % of the basic salary for teaching hours
- 3) Additional teaching assistance offered to a pupil or a group of pupils with special education needs integrated in mainstream class: EUR 11.94 per hour (ISCED 1, 2, 3)
- 4) Bilingual classes: 12-15 % of the basic salary
- 5) Teaching in multi-grade classes: 7-10 % of the basic salary for teaching hours
- 6) Long service bonus: for each year of service, 0.33 % of the basic salary

#### Participation in extracurricular activities

Central | School

- 1) Outdoor education: 20 % of the basic salary for 6 hours per day (ISCED 1, 2)
- 2) Workshops, sports and other extracurricular activities for pupils: EUR 11.94 per hour (ISCED 1, 2, 3)

Central | School

Up to 130 % of the basic salary hour rate per teaching hour

Allowances are specified by law and collective agreement. The decision to assign a particular allowance to a particular teacher is made at school level. Regular work performance allowances are provisionally taken out of teachers' salaries following circumstances of economic crisis. Payment for overtime is extremely rare and realised in exceptional cases only

## SLOVENIA SCHOOL HEADS

# Decision making levels for setting school heads' basic statutory salaries in public schools Pre-primary education Central level Primary education Central level General lower secondary education Central level General upper secondary education Central level

## Salaries in the private sector

School heads' basic statutory salaries are defined using the same methods for public, private grant-aided and private independent schools if they get funding from public authorities.

# Annual gross salaries of full time fully qualified school heads in public schools

	Basic statu	Average actual	
	Minimum	salary	
	EUR	EUR	EUR
Pre-primary	25 050	35 258	No data
Primary	26 020	39 366	33 716
Lower secondary	26 020	33 716	
Upper secondary	26 020	40 877	35 286

The gross annual statutory salaries are determined by the Public Sector Salary System Act, which specifies common salary bases of all employees in the public sector. School heads are assigned to a wage grade between 41 to 54 (out of 65 grades) according to the Decree on salaries of directors within public sector and the Rules on the classification of posts of directors in education and sport into wage groups within wage group ranges. The relevant criteria are: level of education, number of students, classes, programmes, etc.

Data on actual salaries are from the administrative record for allocation of funds of Ministry of Education, Science and Sport. Ref. year: school year 2012/13. For upper secondary level, allowance for work performance from increased workload (additional teaching work) is not included.

#### Salary allowances for school heads

**Decision making levels** 

#### **Further formal qualifications**

Central

Fixed amounts per month: 1) academic specialization: EUR 23.27; 2) research master's degree: EUR 36.21; 3) doctor's degree: EUR 59.47.

#### **Further CPD qualifications**

Not applicable

## Positive teaching/management performance appraisal

Central

- 1) Regular work performance: up to two month's payments
- 2) Work performance from increased workload additional teaching work: fixed amount depending on the number of teaching hours (not more than 5 hours weekly) and promotion to titles.

## Additional responsibilities

Not applicable

Geographical location (high cost of living, disadvantaged or remote area)

Not applicable

#### Teaching/coordinating classes with pupils/students with special education needs or challenging circumstances

Central

- 1) Managing a bilingual school: 6 % of the basic salary
- 2) Long service bonus: for each year of service 0.33 % of the basic salary

#### Participation in extracurricular activities

Not applicable

**Overtime** Central

Regular work performance allowances are provisionally taken out of school heads' salaries following circumstances of the economic crisis.

SLOVAKIA TEACHERS

# Decision making levels for setting teachers' basic statutory salaries in public schools Pre-primary education Primary education Central level General lower secondary education Central level Central level Central level

# Salaries in the private sector

Teachers' basic statutory salaries are defined using the same methods for public, private grantaided and private independent schools.

Annual gr	The average number of years that a reference teacher mus complete to obtain the maximum			
	Basic statı	basic statutory salary is: 32 years.		
	Minimum	Maximum	salary	Data on minimum and maximum
	EUR	EUR	EUR	gross annual statutory salaries are in accordance with the
Pre-primary	5 430	7 464	8 104	Regulation of the Government
Primary	6 732	9 114	10 994	No. 341/2004 of the Law Code amended and Act No. 553/2003
Lower secondary	6 732	9 114	10 994	of the Law Code amended.
Upper secondary	6 732	9 114	10 938	

# Salary increase/decrease 2013/14: ↑: Reform of teachers' salaries

Change the pay scales of teachers and professional employees in education with effect from 1 January 2014 ( Act No. 441/2013 Coll.).

Salary allowances for teachers	Decision making levels
Further formal qualifications	
Not applicable	
Further CPD qualifications	Central   School
Fixed amount	
Positive teaching performance appraisal or students' results	
Not applicable	
Additional responsibilities	Central   School
The allowances in fixed percentage can be for responsibility as a class teacher a education staff.	and induction of starting
Geographical location (high cost of living, disadvantaged or remote area)	
Not applicable	
Teaching pupils/students with special education needs or challenging circur	mstances School
In case when in the class there are at least 30 % individually integrated pupils a assistant. Individual allowances are accounted following internal school regulation.	and there is no teacher
Participation in extracurricular activities	School
Individual allowances	
Overtime	Central   School
Individual allowances for substitution of long absented colleagues	

## SLOVAKIA SCHOOL HEADS

# Decision making levels for setting school heads' basic statutory salaries in public schools Pre-primary education Central level Primary education Central level General lower secondary education Central level Central level Central level

# Salaries in the private sector

School heads' basic statutory salaries are defined using the same methods for public, private grant-aided and private independent schools.

# Annual gross salaries of full time fully qualified school heads in public schools

Basic state	utory salary	Average actual		
Minimum FUR	Maximum FUR	salary EUR		
8 076	11 526	8 104		
9 882	14 100	10 994		
9 882	14 100	10 994		
9 882	14 514	10 938		
	Minimum EUR 8 076 9 882 9 882	EUR         EUR           8 076         11 526           9 882         14 100           9 882         14 100		

Data on minimum and maximum gross annual statutory salaries are in accordance with the Regulation of the Government No. 341/2004 of the Law Code amended and Act No. 553/2003 of the Law Code amended. A teacher with at least 5 years of experience can become a school head. School heads' statutory salaries correspond to the statutory salaries of a teacher with a minimum required qualifications and at least 32 years of experience plus allowances for management. Management allowances are stipulated in percentage of teachers' basic salaries and increased by percentage in scope from 12 to 42, which depends on the level and size of school (number of students). They are regulated by the Act No. 317/2009 on pedagogical and professional employees.

Salary allowances for school heads	Decision making levels
Further formal qualifications	
Not applicable	
Further CPD qualifications	
Not applicable	
Positive teaching/management performance appraisal	
Not applicable	
Additional responsibilities	
Not applicable	
Geographical location (high cost of living, disadvantaged or remote area)	
Not applicable	
Teaching/coordinating classes with pupils/students with special education needs or challenging circumstances	Regional   Local
Individual allowances	
Participation in extracurricular activities	Regional   Local
Individual allowances	
Overtime	
Not applicable	

FINLAND TEACHERS

# Decision making levels for setting teachers' basic statutory salaries in public schools

Pre-primary education

Primary education

Local level/municipality

Local level/municipality

General lower secondary education

Local level/municipality

General upper secondary education

Teachers' salaries are agreed nationally as part of collective agreements for state and municipal civil servants for the educational sector, which are concluded at intervals of 1-3 years. The negotiations are conducted between the Trade Union of Education and Local Authority Employers in Finland.

Local level/municipality

# Salaries in the private sector

The salary scale and agreements for teachers in private grant-aided schools are different from those in public schools. The differences in salaries are however small. Private independent schools that have the right to give certificates of completed education do not exist in Finland.

# Annual gross salaries of full time fully qualified teachers in public schools

**Basic statutory salary** Average actual salary **Maximum** Minimum **EUR EUR EUR Pre-primary Pre-primary** 27 424 29 617 32 295 **Primary Primary** 31 699 41 227 43 919 Lower 34 235 44 526 Lower 48 377 Upper Upper 36 303 48 064 54 324 secondary secondary level

The average number of years that a reference teacher must complete to obtain the maximum basic statutory salary is: 20 years.

The maximum gross annual statutory salary is a minimum salary with all age increments as the agreements do not define a maximum statutory salary. The salaries do not include any extra teaching hours. Ref. year: 2013. Data on average actual salaries are from Statistics Finland. The annual salary is calculated as 12.5 times the monthly salary (including holidays payment). Ref. period: October 2011.

# Salary increase/decrease

## 2013/14:

No change

The statutory salaries are based on a collective agreement that is valid for two years at the time. The new raises came into force in July 2014 and it is not reflected in the data provided

Salary allowances for teachers	Decision making levels
Further formal qualifications	Local
According to the local agreements	
Further CPD qualifications	Local
According to the local agreements	
Positive teaching performance appraisal or students' results	Local
According to the local agreements	
Additional responsibilities	Local
Reduction in teaching load or remuneration based on calculated amounts. The according to responsibility	e formulas for these vary
Geographical location (high cost of living, disadvantaged or remote area)	Central
2.37 % of the basic salary	
Teaching pupils/students with special education needs or challenging	g circumstances Local
According to the local agreements	
Participation in extracurricular activities	Local
According to the local agreements	
Overtime	Local
The formulas for these vary according to responsibility.	

FINLAND SCHOOL HEADS

Decision m school heads' basic s	Salaries in the private sector	
Pre-primary education	Local level/municipality	The salary scale and
Primary education	Local level/municipality	agreements for school heads in private grant-aided schools are
General lower secondary education	Local level/municipality	different from those in public schools. The differences in
General upper secondary education	Local level/municipality	salaries are however small. Private independent schools that
	as part of collective agreements for state and municipal civilare concluded at intervals of 1-3 years. The negotiations are ion and Local Authority Employers in Finland.	

Annual gross salaries of full time fully qualified schools				In upper secondary education, school size does not affect	
	Basic state	utory salary	Average actua	al	the statutory salary.
	Minimum	Maximum	salary		Data on average actual salaries are
	EUR	EUR		EUR	from Statistics
Pre-primary	28 162	30 415	Pre-primary level (ISCED 0)	39 808	Finland. Ref. year: October 2013.
Primary (big)	48 372	58 663			October 2013.
Primary (small)	45 041	54 623	Primary level	60 207	
Lower secondary (<=6 groups of 32 pupils)	46 526	56 425			
Lower secondary 7-14 groups of 32 pupils)	50 320	61 026	Lower secondary level	68 294	
Lower secondary (15-19 groups of 32 pupils)	52 509	63 680			
Lower secondary (> 20 groups of 32 pupils)	54 742	66 388			
Upper secondary	53 224	64 548	Upper secondary level	72 382	

Salary allowances for school heads  Decis	sion making levels
Further formal qualifications	Local
Autonomy	
Further CPD qualifications	Local
Autonomy	
Positive teaching/management performance appraisal	Local
Autonomy	
Additional responsibilities	Local
Autonomy	
Geographical location (high cost of living, disadvantaged or remote area)	Central
2.37 % of the basic salary. Local and national level refers to additional duties that have been agreed on in collective agreements.	
Teaching/coordinating classes with pupils/students with special education needs or challenging circumstances	Local
Autonomy	
Participation in extracurricular activities	Local
Autonomy	
Overtime	
Not applicable	

SWEDEN, 2012/13 TEACHERS

# Decision making levels for setting teachers' basic statutory salaries in public schools

Pre-primary education

Primary education

Local level/municipality

General lower secondary education

General upper secondary education

Local level/municipality

Local level/municipality

There are no statutory salaries. Teachers' salaries are agreed between the trade unions and the local authorities for teachers employed by the municipalities.

# Salaries in the private sector

Salaries are negotiated between the trade unions and the school organisers for independent or grant-aided independent schools.

# Annual gross salaries of full time fully qualified teachers in public schools

	Basic statutory salary				Average actual	
	Minimum		Maximum		salary	
	SEK	EUR	SEK	EUR	SEK	EUR
Pre-primary	258 000	28 562	334 800	37 065	296 400	32 813
Primary	265 200	29 359	369 600	40 917	318 000	35 205
Lower secondary	265 200	29 359	369 600	40 917	318 000	35 205
General upper secondary	294 000	32 548	396 000	43 840	344 400	38 127

The average number of years that a reference teacher must complete to obtain the maximum basic statutory salary is: Salaries are set after negotiations and are not specifically linked to the number of years in the profession.

There are no salary scales or statutory salaries. The indicated data for minimum and maximum salaries corresponds to the 10th and 90th percentiles of the actual teachers' salaries for the school year 2012/13. Sweden has single structure compulsory education, hence data for primary and lower secondary are not separated.

Data on average actual salaries are from Statistics Sweden (Statistiska centralbyrån, SCB, www.scb.se) Ref. year: 2012; data last updated on 20 June 2013. Taux de conversion 20 June 2013. http://www.scb.se/Statistik/AM/AM0110/\_dokument/AM0110\_BS\_2012.pdf, in Swedish http://www.ssd.scb.se/databaser/makro/Produkt.asp?produktid=AM0110&lang=2, in English.

# Salary increase/decrease

#### 2013/14:

†: Increase in actual salaries is the result of negotiations between the employer and the employees (or their respective representatives)

Salaries are set after negotiations.

Salary allowances for teachers	Decision making levels
Further formal qualifications	Local
Information on method of calculation and reference values not available	
Further CPD qualifications	Local
Information on method of calculation and reference values not available	
Positive teaching performance appraisal or students' results	Local
Information on method of calculation and reference values not available	
Additional responsibilities	Local
Information on method of calculation and reference values not available	
Geographical location (high cost of living, disadvantaged or remote area)	Local
Information on method of calculation and reference values not available	
Teaching pupils/students with special education needs or challenging circum	nstances Local
Information on method of calculation and reference values not available	
Participation in extracurricular activities	Local
Information on method of calculation and reference values not available	
Overtime	Local
Normally overtime is included in all agreements for all employees.	
All the given variables are eligible but not exhaustive grounds for salary negotiations.	

## **SWEDEN, 2012/13**

## **SCHOOL HEADS**

# Decision making levels for setting school heads' basic statutory salaries in public schools Pre-primary education Primary education Local level/municipality General lower secondary education Local level/municipality General upper secondary education Local level/municipality There are no statutory salaries. Salaries are negotiated on an individual basis.

# Salaries in the private sector

Salaries are negotiated between the trade unions and the school organisers for independent or grant-aided independent schools.

Annual gross salaries of full time fully qualified schools										
	Ва	Basic statutory salary								
	Minin	num	salary		year					
	SEK	EUR	SEK	EUR	SEK	EUR	avail of a			
Pre-primary			589 200	65 228	406 800	45 035	year			
Primary			589 200	65 228	406 800	45 035	Swe			
Lower secondary Upper secondary			589 200	65 228	406 800	45 035	http:/			
oppor cocomusity			589 200	65 228	406 800	45 035	http:/			

re are no salary scales or statutory ries. The indicated data for maximum ries correspond to the 90th percentile of actual school heads' salaries for the school 2012/13. There are no reliable data lable on minimum salaries (10th percentile ctual salaries) as of April 2014 for school 2012/13. No data available on different gories (level, size, etc.). Source: Statistics eden (Statistiska centralbyrån, SCB, v.scb.se). Ref. year 2012, data last ated on 20 June 2013. ://www.ssd.scb.se/databaser/makro/Produ sp?produktid=AM0110&lang=2, in English; ://www.scb.se/Statistik/AM/AM0110/ doku t/AM0110\_BS\_2012.pdf, in Swedish.

Salary allowances for school heads Decision	n making levels
Further formal qualifications	Local
Information on method of calculation and reference values not available	
Further CPD qualifications	Local
Information on method of calculation and reference values not available	
Positive teaching/management performance appraisal	Local
Information on method of calculation and reference values not available	
Additional responsibilities	Local
Information on method of calculation and reference values not available	
Geographical location (high cost of living, disadvantaged or remote area)	Local
Information on method of calculation and reference values not available	
Teaching/coordinating classes with pupils/students with special education needs or challenging circumstances	Local
Information on method of calculation and reference values not available	
Participation in extracurricular activities	Local
Information on method of calculation and reference values not available	
Overtime	Local
Normally overtime is included in all agreements for all employees.	
All the given variables are eligible but not exhaustive grounds for individual salary negotiations.	

## **UNITED KINGDOM (ENGLAND AND WALES)**

### **TEACHERS**

# Decision making levels for setting teachers' basic statutory salaries in public schools

Pre-primary education Central level
Primary education Central level
General lower secondary education Central level
General upper secondary education Central level

Public schools (known in England and Wales as maintained schools) are bound by centrally-determined pay scales common for all levels of education, which are set on an England and Wales basis.

# Salaries in the private sector

In England, approximately half of secondary schools and about 10 per cent of primary schools are now academies (government-dependent private schools) and as such have the power to set their own pay scales if they so wish. In Wales, there are no government-dependent private schools. In England and Wales, private independent schools set their own pay scales. Salary arrangements for staff in sixth form colleges who are not paid on the scales outlined in the 'School Teachers' Pay and Conditions Document' are not included; their pay and conditions of service are negotiated nationally through the National Joint Council (NJC) for Sixth Form Colleges.

Annual gross salaries of full time fully qualified teachers in public schools								
	Basi	ic statu	tory sa	lary	Average actual			
	Minir	num	Maxi	mum	salary			
	GBP	EUR	GBP	EUR	GBP	EUR		
Pre-primary	21 804	25 123	37 124	42 775	36 600	42 172		
Primary level (maintained schools)	21 804	25 123	37 124	42 775	36 600	42 172		
Primary academies (England only)	N/A	N/A	N/A	N/A	35 800	41 250		
Secondary level (maintained schools)	21 804	25 123	37 124	42 775	39 600	45 628		
Secondary academies (England only)	N/A	N/A	N/A	N/A	39 000	44 937		

The average number of years that a reference teacher must complete to obtain the maximum basic statutory salary is: 10 years (six years on the main salary scale and an additional four years on the upper salary scale after positive assessment against national standards).

Data on minimum and maximum gross annual statutory salaries are from the Department for Education, School Teachers' Pay and Conditions Document 2013, https://www.gov.uk/government/uploads/system/uploads/attachment\_data/file/271 275/130806\_2013\_st pcd\_master\_final.pdf. Statutory salaries are not broken down by phase.

Data on Actual salaries refer only to England and are taken from School Workforce in England: November 2013 (Statistical First Release, 10/4/14) https://www.gov.uk/government/publications/school-workforce-in-england-november-2013)

#### Salary inc./ dec.

#### 2013/14:

↑ : General Salary adjustment for all public employees

A 1 % pay uplift for all teachers in post on or after 1 September 2013 and a 1 % uplift for all allowances has also been awarded through the School Teachers' Pay and Conditions Document. This 1 per cent uplift reflects Goverment's average 1 % pay uplift policy which applies across the public sector (Source: School Teachers' Review Body Twenty Second Report 2013 https://www.gov.uk/go vernment/uploads/syst em/uploads/attachmen t data/file/208618/Sch ool\_Teachers\_Review Body -\_22nd\_report.pdf)

## Salary allowances for teachers

Decision making levels

#### Further formal qualifications

Do not attract salary allowances.

#### **Further CPD qualifications**

Do not attract salary allowances.

#### Positive teaching performance appraisal or students' results

Central | School

Fixed incremental amounts on the main and upper pay scale. School carries out performance appraisal and subject to this being satisfactory, teachers move up the pay scale. In cases of outstanding performance, they may move 2 points up the scale.

#### Additional responsibilities

Central | School

Teaching and Learning Responsibility (TLR) payments (England and Wales): between GBP 2 561 and GBP 12 517 per year. There are centrally determined pay ranges for these TLR payments but schools themselves appoint candidates to specific roles / responsibilities with TLRs and have some flexibility in deciding how much to award.

There is a separate pay scale for 'leading practitioners' whose primary purpose is to model and lead the improvement of teaching skills in the school. The minimum salary for a leading practitioner is GBP 37,836 and the maximum GBP 57 520. Schools may also decide to award teachers additional payment for activities relating to the provision of initial teacher training as part of the ordinary conduct of the school.

From September 2013, the separate salary scales for Advanced Skills Teachers and Excellent Teachers (England only) have been removed. Salaries, for those who were paid on those scales, are subject to safeguarding in accordance with the 2012 School Teachers' Pay and Conditions Document.

#### Geographical location (high cost of living, disadvantaged or remote area)

Central

There are separate pay scales for schools in inner London, outer London and the fringe area. Minimum on main pay scale for teachers in inner London: GBP 27 270; maximum on upper pay scale for teachers in inner London: GBP 45 450.

#### Teaching pupils/students with special education needs or challenging circumstances

Central | School

Teachers may be paid a SEN allowance in the range GBP 2 022- GBP 3 994 per year. Schools may offer recruitment and retention points for those working in challenging circumstances for a fixed period (determined by the school).

#### Participation in extracurricular activities

School

Schools make such payments at their discretion.

#### Overtime

School

Schools may decide to award teachers additional payment for participation in continuing professional development undertaken outside the school day. Schools make such payments at their discretion.

## **UNITED KINGDOM (ENGLAND AND WALES)**

## **SCHOOL HEADS**

# Decision making levels for setting school heads' basic statutory salaries in public schools

Pre-primary education
Central level
Central level
General lower secondary education
General upper secondary education
Central level
Central level

Public schools (known in England and Wales as maintained schools) are bound by centrally-determined pay scales common for all levels of education, which are set on an England and Wales basis.

## Salaries in the private sector

In England, approximately half of secondary schools and 10 per cent of primary schools are now academies (government-dependent private schools) and as such have the power to set their own pay scales if they so wish. In England and Wales, private independent schools set their own pay scales.

## Annual gross salaries of full time fully qualified school heads in public schools

30110013								
	В	asic statı	Average actual					
	Mini	mum	Maxi	mum	salary			
	GBP	GBP EUR		GBP EUR		EUR		
Group 1 (L6 - L18)	42 803	49 319	57 520	66 276	52 400	60 377		
Group 2 (L8 - L21)	44 971	51 817	61 901	71 324	52 400	60 377		
Group 3 (L11 - L24)	48 505	55 889	66 623	76 765	53 000	61 068		
Group 4 (L14 - L27)	52 131	60 067	71 701	82 616	61 400	70 747		
Group 5 (L18 - L31)	57 520	66 276	79 081	91 120	62 300	71 784		
Group 6 (L21 - L35)	61 901	71 324	87 229	100 508				
Group 7 (L24 - L39)	66 623	76 765	96 166	110 806				
Group 8 (L28 - L43)	73 480	84 666	106 148	122 307				

The statutory salary scales for headteachers apply maintained schools only Headteachers salaries' based on the leadership group spine (also paid on this spine deputy/assistant headteachers). Every school is assigned to one of eight 'groups' according to the number, age and SEN status of pupils. Within the group, a 7-point 'individual school range' (ISR) is calculated with reference to the pay of other senior staff in the school.

Heads move up the 7 salary points subject to satisfactory performance assessment. Due to the tendency for primary schools to be much smaller than secondary schools, in practice salaries set at the lowest points in the scale are likely only to be paid to heads in very small primary schools, and salaries at the highest points to heads of very large secondary schools. Although the annual gross statutory salaries are displayed in terms of school groups, the average actual salaries concern, respectively: pre-primary, primary maintained, primary academy, secondary maintained and secondary academy heads, and apply to England only." (The source is Department for Education, School Workforce in England: November 2013 (Statistical First Release, 10/4/14), https://www.gov.uk/government/publications/school-workforce-in-england-november-2013).

## Salary allowances for school heads

Decision making levels

#### Further formal qualifications

Do not attract salary allowances.

#### **Further CPD qualifications**

Do not attract salary allowances. In Wales a leadership qualification is essential for appointment to headship; in England this is no longer compulsory but it is nevertheless encouraged.

#### Positive teaching/management performance appraisal

School

School governing body carries out performance appraisal and subject to this being satisfactory, heads move up the pay scale which consists of 7 consecutive points. In cases of outstanding performance, they may move 2 points up the scale.

#### Additional responsibilities

School

School governing bodies may decide to award school heads additional payment for activities relating to the provision of initial teacher training as part of the ordinary conduct of the school and for additional responsibilities and activities due to, or in respect of, the provision of services by the headteacher relating to the raising of educational standards to one or more additional schools.

#### Geographical location (high cost of living, disadvantaged or remote area)

Central

There are separate pay scales for headteachers in schools in inner London, outer London and the fringe area. Minimum at point 6 (the lowest point from the leadership pay spine used to determine groups for headteacher salaries) for inner London: GBP 49 961; Maximum: GBP 113 303.

#### Teaching/coordinating classes with pupils/students with special education needs or challenging circumstances

School

School governing bodies may offer recruitment and retention points to recruit and retain heads to challenging schools. Schools make such payments at their discretion. With regard to recruitment and retention of school heads, in limited circumstances (school causing concern, and substantial difficulties in recruiting or retaining a school head) the governing body has discretion to move the pay range for school heads up by up to two school groups (these are determined according to the size of the school), and has the possibility of exceeding the maximum of the spine.

#### Participation in extracurricular activities

School

School governing bodies make such payments at their discretion.

#### Overtime

School

School governing bodies may decide to award school heads additional payment for participation in out-of-school hours learning activity. They make such payments at their discretion.

School governing bodies may also decide to award school heads additional payment for continuing professional development undertaken outside the school day.

## UNITED KINGDOM (NORTHERN IRELAND)

#### **TFACHERS**

# Decision making levels for setting teachers' basic statutory salaries in public schools

Pre-primary educationCentral levelPrimary educationCentral levelGeneral lower secondary educationCentral levelGeneral upper secondary educationCentral level

Public schools (known in Northern Ireland as grant-aided schools) are bound by centrally determined pay scales common for all levels of education, which are determined by the Department of Education Northern Ireland but are guided by the arrangements in England and Wales.

# Salaries in the private sector

Private independent schools set their own pay scales for teachers.

## Annual gross salaries of full time fully qualified teachers in public schools

	Ва	asic statu	Average actual					
	Minin	num	Maxim	num	salary			
	GBP	EUR	GBP	EUR	GBP	EUR		
Pre-primary	21 804	25 123	37 124	42 775	36 785	42 385		
Primary	21 804	25 123	37 124	42 775	36 789	42 390		
Secondary Schools	21 804	25 123	37 124	42 775	38 478	44 336		
Grammar schools	21 804	25 123	37 124	42 775	39 327	45 314		

The average number of years that a reference teacher must complete to obtain the maximum basic statutory salary is: 10 years (six years on the main salary scale and an additional four years on the upper salary scale after positive assessment against national standards).

Source: Department of Education Northern Ireland, Circular 2014/13: Teachers' Pay and Allowances from 1 September 2013 (http://www.deni.gov.uk/2014-13\_-\_teachers\_\_pay\_and\_allowances\_from\_1\_september\_2013.pdf).

Data on Actual salaries from the Department of Education, Northern Ireland Teachers' Pay and Pensions Team, April 2014.

## Salary increase/decrease

#### 2013/14:

↑: Reform of teachers' salaries

A 1 % pay uplift for all teachers in post on or after 1 September 2013 and a 1 % uplift for all allowances. Source: Department of Education Northern Ireland, Circular 2014/13: Teachers' Pay and Allowances from 1 September 2013 (http://www.deni.gov.uk/2014-13-

\_teachers\_\_pay\_and\_allowa nces\_from\_1\_september\_20 13.pdf)

## Salary allowances for teachers

#### **Decision making levels**

## Further formal qualifications

Do not attract salary allowances.

#### **Further CPD qualifications**

Do not attract salary allowances.

#### Positive teaching performance appraisal or students' results

School

Fixed incremental amounts on the main and upper pay scale. School carries out performance appraisal and subject to this being satisfactory, teachers move up the pay scale. In cases of outstanding performance, they may move 2 points up the scale.

#### Additional responsibilities

Central I School

Teaching Allowances: minimum: GBP 1 865; maximum: GBP 12 030. There are centrally determined pay scales for these teachers, but schools themselves appoint candidates to specific roles / responsibilities with teaching allowances and have some flexibility in deciding how much to award. Schools may also decide to award teachers additional payment for activities relating to the provision of initial teacher training as part of the ordinary conduct of the school

Geographical location (high cost of living, disadvantaged or remote area)

Not applicable

## Teaching pupils/students with special education needs or challenging circumstances

Central | School

An allowance of GBP 2 021 or 3 994 is payable. Amounts are centrally determined while schools appoint individuals to these roles

Schools may offer recruitment and retention points for those working in challenging circumstances for a fixed period of up to three years. The payments are centrally determined: minimum: GBP 1 209; maximum: GBP 2 376.

#### Participation in extracurricular activities

School

Schools make such payments at their discretion.

#### Overtime

School

Schools may decide to award teachers additional payment for participation in out-of-school hours learning activity agreed between the teacher and the headteacher. Schools make such payments at their discretion.

## **UNITED KINGDOM (NORTHERN IRELAND)**

### **SCHOOL HEADS**

# Decision making levels for setting school heads' basic statutory salaries in public schools

Pre-primary educationCentral levelPrimary educationCentral levelGeneral lower secondary educationCentral levelGeneral upper secondary educationCentral level

Public schools (known in Northern Ireland as grant-aided schools) are bound by centrally-determined pay scales common for all levels of education, which are determined by the Department of Education Northern Ireland but are guided by the arrangements in England and Wales.

# Salaries in the private sector

Private independent schools set their own pay scales

## Annual gross salaries of full time fully qualified school heads in public schools

	Bas	sic statu	Average actual			
	Mini	imum	Maxi	mum	sala	ary
	GBP	EUR	GBP	EUR	GBP	EUR
Group 1 (L6-L18)	42 803	49 319	57 520	66 276	51 211	59 007
Group 2 (L8-L21)	44 970	51 816	61 901	71 324	54 692	63 018
Group 3 (L11-L24)	48 504	55 888	66 623	76 765	69 042	79 552
Group 4 (L14-L27)	52 130	60 066	71 701	82 616	77 733	89 567
Group 5 (L18-L31)	57 520	66 276	79 081	91 120		
Group 6 (L21-L35)	61 901	71 324	87 229	100 508		
Group 7 (L24-L39)	66 623	76 765	96 166	110 806		
Group 8 (L28-L43)	73 480	84 666	106 148	122 307		

Department of Education Northern Ireland, Circular 2010/19: Teachers' Pay and Allowances (http://www.deni.gov.uk/2010-19\_-

teachers pay and allowances from september 2010 pdf.pdf) from 1 September 2010, which is still in force. Principals' salaries are based on the leadership group spine (also paid on this spine are deputy/assistant principals). Every school is allocated to one of eight 'groups', each covering a range of 13-16 points on the overall 43-point pay spine, and each school uses an 'individual school range' (ISR) of seven consecutive points within that range. Heads receive increments and move up the seven points subject to satisfactory performance assessment. Primary schools tend to be much smaller than secondary and grammar schools (the two types of school providing lower/upper secondary education), so in practice salaries set at the lowest points in the scale are likely only to be paid to heads in very small primary schools, and salaries at the highest points to heads of very large secondary and grammar schools.

#### Salary allowances for school heads

Decision making levels

#### **Further formal qualifications**

Do not attract salary allowances

#### **Further CPD qualifications**

Do not attract salary allowances

#### Positive teaching/management performance appraisal

School

Fixed incremental amounts on leadership pay scale. School governing body carries out performance appraisal and subject to this being satisfactory, heads move up the pay scale which consists of 7 consecutive points. Minimum value on 43 point pay spine is GBP 42 803 and maximum value is GBP 106 148.

#### Additional responsibilities

Schools may decide to award school heads additional payment for activities relating to the provision of initial teacher training as part of the ordinary conduct of the school and for additional responsibilities and activities due to, or in respect of, the provision of services by the head teacher relating to the raising of educational standards to one or more additional schools.

Geographical location (high cost of living, disadvantaged or remote area)

Not applicable

## Teaching/coordinating classes with pupils/students with special education needs or challenging circumstances

School

School governing bodies may offer recruitment and retention points to recruit and retain heads to challenging schools. Schools make such payments at their discretion.

#### Participation in extracurricular activities

School

Schools make such payments at their discretion.

#### Overtime

School

Schools may decide to award school heads additional payment for participation in out-of-school hours learning activity. Schools make such payments at their discretion.

## **UNITED KINGDOM (SCOTLAND)**

## **TEACHERS**

# Decision making levels for setting teachers' basic statutory salaries in public schools

Pre-primary education Central level
Primary education Central level
General lower secondary education Central level
General upper secondary education Central level

Teachers' basic statutory salaries in all state schools in Scotland are set at a national level by the Scotlish Negotiating Committee for Teachers (SNCT).

# Salaries in the private sector

Private independent schools are free to set their own salary levels.

# Annual gross salaries of full time fully qualified teachers in public schools

Basic statutory salary Average actual Minimum **Maximum** salarv GBP **EUR GBP EUR GBP** EUR 34 542 25 974 29 928 39 800 37 851 **Pre-primary** 32 850 25 974 29 928 34 542 39 800 32 850 37 851 **Primary** 25 974 29 928 34 542 39 800 32 850 37 851 Lower secondary 25 974 39 800 37 851 29 928 34 542 32 850 **Upper secondary** 

The average number of years that a reference teacher must complete to obtain the maximum basic statutory salary is: 6 years.

Data on gross annual statutory salaries are from the Scottish Negotiating Committee For Teachers, The SNCT Handbook of Conditions of Service, Appendix 2.1 SNCT Salary tables. Data on average actual salaries are from Staff Pay Data Census in Scotland. The presented average actual salaries are for all levels of education together. Ref. year: 2013/14.

# Salary increase/decrease

#### 2013/14:

†: Increase due to general salary adjustment for all public employees

There was a 1 % salary pay award for 2013/14 agreed by the SNCT.

## for teachers **Decision making levels Further formal qualifications** Not applicable **Further CPD qualifications** Not applicable Positive teaching performance appraisal or students' results Not applicable Additional responsibilities Not applicable **Geographical location** (high cost of living, disadvantaged or remote area) Central Fixed amounts for remote schools and schools on distant islands: GBP 1 320, GBP 1 928 or GBP 2 475 per Teaching pupils/students with special education needs or challenging circumstances Not applicable Participation in extracurricular activities Not applicable **Overtime** Not applicable The Chartered Teacher programme in Scotland was closed to new entrants in 2011, However teachers who

have already received accreditation for work on the programme continue to receive additional salary

Salary allowances

increments in return for an enhanced contribution to the wider life of the school.

## **UNITED KINGDOM (SCOTLAND)**

## **SCHOOL HEADS**

	Decision making levels for setting school heads' basic statutory salaries in public schools					
Pre-primary education						
Primary education						
General lower secondary education						
General upper secondary education						

Annual gross salaries of full time fully qualified schools							
	Ва	asic statu	itory sala	ry	Averag	e actual	
	Mini	mum	Maxi	Maximum salar			
	GBP	EUR	GBP	EUR	GBP	EUR	
Primary	42 711	49 213	83 367	96 058	50 658	58 370	
Lower secondary	42 711	49 213	83 367	96 058	50 658	58 370	
Upper secondary	42 711	49 213	83 367	96 058	50 658	58 370	

Salary allowances for school heads	Decision making levels
Further formal qualifications	_
Not applicable	
Further CPD qualifications	
Not applicable	
Positive teaching/management performance appraisal	
Not applicable	
Additional responsibilities	Central
Fixed amounts for remote schools and schools on distant islands: GBP 1 320, GBP 1 928 or GBP 2 475 per year	ear.
Geographical location (high cost of living, disadvantaged or remote area)	
Not applicable	
Teaching/coordinating classes with pupils/students with special education needs or challenging	circumstances
Not applicable	
Participation in extracurricular activities	
Not applicable	
Overtime	

ICELAND TEACHERS

# Decision making levels for setting teachers' basic statutory salaries in public schools

Pre-primary education Local level/municipality
Primary education Local level/municipality

General lower secondary education

Local level/municipality

General upper secondary education

Central level

Basic statutory salaries for pre-primary, primary and lower secondary level are determined by the Collective Agreement between The Association of Local Authorities in Iceland and The Icelandic Teachers Union.

# Salaries in the private sector

Teachers' basic statutory salaries are defined using the same methods for public, private grant-aided and private independent schools.

# Annual gross salaries of full time fully qualified teachers in public schools

The state of the s							
	Ba	sic statı	Average actual				
	Minim	Minimum Maximum			salary		
	ISK	EUR	ISK	EUR	ISK	EUR	
Pre-primary	3 679 200	23 709	4 936 065	31 809	No data	No data	
Primary	4 199 356	27 061	5 246 622	33 810	No data	No data	
Lower secondary	4 199 356	27 061	5 246 622	33 810	No data	No data	
Upper secondary	4 527 264	29 174	6 885 449	44 371	5 876 892	37 871	

The average number of years that a reference teacher must complete to obtain the maximum basic statutory salary is: the number of years varies. Determination of salaries is a combination of education, work experience and actual age. Teachers 55 years and older are compensated with a reduction of teaching time duties.

Data on gross annual statutory salaries for pre-primary, primary and lower secondary level are from the Collective Agreement between The Association of Local Authorities in Iceland and The Icelandic Teachers Union valid until 31 March 2014. Data on gross annual statutory salaries for upper secondary level are from the Icelandic Ministry of Education, Science and Culture. Ref. year: 2012.

Data on average actual salaries for upper secondary level are from the Ministry of Finance; coverage: > 90 %; Ref. year: 2013; calculation: gross average monthly salary of full-time equivalent, fully qualified teacher multiplied by 12.

# Salary increase/decrease

## 2013/14:

↑: Reform of Teachers' salaries

An index based salary increase has been awarded in 2013/14.

Salary allowances for teachers	Decision making levels			
Further formal qualifications	Local   School			
Raise in salary level				
Further CPD qualifications	Local			
Salary increases through experience				
Positive teaching performance appraisal or students' results				
Not applicable				
Additional responsibilities	School			
Information on method of calculation and reference values not available				
Geographical location (high cost of living, disadvantaged or remote area)				
Not applicable				
Teaching pupils/students with special education needs or challenging circumstances	Local   School			
Raise in salary level				
Participation in extracurricular activities	School			
Estimated as overtime				
Overtime	Local   School			
1 % of the monthly basic salary per hour.				
Salaries are calculated in a tiered matrix. Salary allowances may come as specific payments or as salary raises within the matrix. Part of primary teachers' working time is reserved for CPD. As teachers are expected to participate in CDP, they get salary increases through experience. Overtime payments can be a significant factor in salaries of upper secondary teachers. In case of work outside normal				

working hours, extra time is paid separately

ICELAND SCHOOL HEADS

# Decision making levels for setting school heads' basic statutory salaries in public schools Pre-primary education Primary education Local level/municipality General lower secondary education Central level Central level

# Salaries in the private sector

School heads' basic statutory salaries are defined using the same methods for public, private grant-aided and private independent schools.

Annual gross salaries of full time fully qualified schools								
	Basic statutory salary Average actual							
	Minin	Minimum Maximum sa						
	ISK	EUR	ISK	EUR				
Pre-primary	4 787 103	30 849	7 545 175	48 622	No data	No data		
Primary	5 236 651	33 746	8 584 832	55 322	No data	No data		
Lower secondary	5 236 651	33 746	8 584 832	55 322	No data	No data		
Upper secondary	8 451 200	54 461	11 162 478	71 932	No data	No data		

Data on gross annual statutory salaries for pre-primary, primary and lower secondary level are from the Collective Agreement between The Association of Local Authorities in Iceland and The Icelandic Teachers Union valid until 31 March 2014. Data on gross annual statutory salaries for upper secondary level are from the Icelandic Ministry of Education, Science and Culture. Ref. year: 2012.

## Salary allowances for school heads **Decision making levels Further formal qualifications** Local Raise in the salary level **Further CPD qualifications** Information on method of calculation, reference values and level of decision-making not available Positive teaching/management performance appraisal Not applicable **Additional responsibilities** Not applicable Geographical location (high cost of living, disadvantaged or remote area) Teaching/coordinating classes with pupils/students with special education needs or challenging circumstances Not applicable Participation in extracurricular activities Not applicable Local | School **Overtime** Salary raise increased workload. Hourly rate 1 % of monthly salary. In many cases, the overall level of allowances depends on a number of factors both at municipal and school level. Allowances for upper secondary school heads may be different.

LIECHTENSTEIN TEACHERS

# Decision making levels for setting teachers' basic statutory salaries in public schools

Pre-primary education

Central level

Primary education

Central level

General lower secondary education

Central level

General upper secondary education

Central level

Public school teachers' salaries are regulated nationally, based on the national law on Civil Service Salaries and the related ordinance on teachers and its amendments.

# Salaries in the private sector

Private grant-aided and private independent schools work under the private employment law. They are free to define their teachers' salaries within that legal framework.

## Annual gross salaries of full time fully qualified teachers in public schools

	В	asic statı	Average actual				
	Mini	mum	Maxi	mum	salary		
	CHF	EUR	CHF	EUR	CHF	EUR	
Pre-primary	77 315	62 725	125 460	101 785	No data	No data	
Primary	84 333	68 419	136 860	111 034	No data	No data	
Lower secondary (Gymnasium)	99 601	80 806	161 650	131 146	No data	No data	
Lower secondary (Oberschule, Realschule)	91 971	74 615	149 250	121 086	No data	No data	
Upper secondary (Gymnasium)	99 601	80 806	161 650	131 146			

The average number of years that a reference teacher must complete to obtain the maximum basic statutory salary is: age system to reach maximum basis statutory salary does not apply, only a small part of the salary increases with age and years of service. The other part is performance based and index-related.

Following a major reform of the initial teacher education, there are still teachers with old diplomas. For those teachers, a general deduction of 10 % of the gross annual statutory salary amount is applied.

There is a major difference regarding actual taught time at lower and upper level of the Gymnasium. Full statutory salary at lower level of the Gymnasium is given for 28 lessons per week (100 full-time equivalence) and for 22 lessons per week at upper level.

The maximum amount is a theoretical valuem, that is in fact never reached. (Average salaries are all in the lower half of the salary scope).

## Salary increase/decrease

2013/14:

No change: salaries frozen

Since 2007, the reform of teachers' salaries aimed at determining the regular teachers' payment in accordance with the system for civil servants. The new salary system is regarded as a tool for quality assurance.

Salary allowances for teachers	Decision making levels
Further formal qualifications	Central
No data	
Further CPD qualifications	1
Not applicable	
Positive teaching performance appraisal or students' results	
Not applicable	
Additional responsibilities	Central   School
Management responsibilities (substitute head of school function)	
Geographical location (high cost of living, disadvantaged or remote area	)
Not applicable	
Teaching pupils/students with special education needs or challengin	g circumstances
Not applicable	
Participation in extracurricular activities	
Not applicable	
Overtime	
Not applicable	
There are no special financial contributions paid as allowances but teach teaching hours if they do some of the mentioned tasks (so called Entlastungslektionen). Each school has a certain quota of lessons for dothe teachers based on calculations defined by law (Ordinance).	anrechenbare Tätigkeiten, lefined tasks to allocate to

http://www.gesetze.li/get\_pdf.jsp?PDF=2004092.pdf, Art. 22).

## LIECHTENSTEIN SCHOOL HEADS

# Decision making levels for setting school heads' basic statutory salaries in public schools Pre-primary education Central level Central level General lower secondary education Central level Central level Central level Central level

# Salaries in the private sector

Private grant-aided and private independent schools work under the private employment law. They are free to define their school heads' salaries within that legal framework.

# Annual gross salaries of full time fully qualified school heads in public schools

	Ba	sic statu	Average actual				
	Mini	mum	Maximum		salary		
	CHF	EUR	CHF	EUR	CHF	EUR	
Pre-primary	NA	NA	NA	NA	No data	No data	
Primary	69 154	56 104	161 642	131 139	No data	No data	
Primary (small)	48 514	39 359	54 030	43 834	No data	No data	
Lower secondary	82 725	67 114	147 094	119 336	No data	No data	
Lower secondary	82 725	67 114	147 094	119 336			
Upper secondary (big)	165 113	133 955	188 968	153 308			
Upper secondary (small)	92 914	75 380	103 484	83 956			

With a reform of the ordinance on civil servants salary systems in June 2012, a new salary system for school heads has been introduced in the context of reform of school heads in general (more autonomy and more leadership responsibilities). Until that date, school heads were regular teachers with additional managerial responsibilities. As from the school year 2012/13, actual school heads are in place with special contracts (civil servants) and salary system. As most head of school positions are not full-time positions (actual workload depends on the size of the school), head of schools may additionally have a teaching contract. This is not covered in the amounts indicated in the table.

The maximum amount is a theoretical value, that is in fact never reached. (Average salaries are all in the lower half of the salary scope).

Salary allowances for school heads	Decision making levels
Further formal qualifications	Central
Not applicable	
Further CPD qualifications	
Not applicable	
Positive teaching/management performance appraisal	
Not applicable	
Additional responsibilities	Central
Not applicable	
Geographical location (high cost of living, disadvantaged or remote area)	
Not applicable	
Teaching/coordinating classes with pupils/students with special education needs or challe	enging circumstances
Not applicable	
Participation in extracurricular activities	
Not applicable	
Overtime	
Not applicable	

MONTENEGRO TEACHERS

# Decision making levels for setting teachers' basic statutory salaries in public schools Pre-primary education Central level Primary education Central level General lower secondary education Central level Central level Central level Amount of teachers' salaries in public schools is statutory regulated.

# Salaries in the private sector Calculation method is the same for all of these noted types of schools.

Annual gross salaries of full time fully qualified teachers in public schools						
	Basic sta	tutory salary	Average actual salary			
	Minimum	Maximum				
	EUR	EUR		EUR		
Pre-primary (Kindergarten Assistant 1)			Pre-primary level	9 172		
Pre-primary (Kindergarten Assistant 2)			(ISCED0)	3 172		
Primary	6 433	10 213	Primary level	9 172		
Lower secondary	6 433	10 213	Lower secondary level	9 172		
Upper secondary	6 433	10 213	Upper secondary level	9 172		
The state of the first of the f	0 0 0 0	A	and the first of the control of the	. C. C II		

The average number of years that a reference teacher must complete to obtain the maximum basic statutory salary is: the average number of years to achieve the maximum amount of salary is not statutory prescribed. This amount is the product of several factors which include the level of teachers' education, length of service, etc.

The above calculation is made in accordance with the Collective Agreement. Based on this document, coefficients for all levels of education depend on the education level of teacher. For the teachers with upper secondary non -ertiary education coefficient is 5.43, while for the teachers with tertiary education coefficient is 6.47. Coefficients are multiplied with the starting base the amount of which is 90.00 EUR plus 63.00 EUR as a fixed amount multiplied by the coefficient of years of service to date. The coefficient for the years of service to date in accordance with the Collective Agreement for the first 10 years is increased by 0.50 %, for 10-20 years by 0.75 % and for each year over 20 years of the years of service to date by 1.00 %. Source: Ministry of Education

Salary increase/decrease	Salary allowances for teachers Decision making	g levels
2013/14:	Further formal qualifications	:
No change	Further CPD qualifications	:
There were no changes in the amount of Teachers' salaries in the current year.	Positive teaching performance appraisal or students' results	:
	Additional responsibilities	:
	Geographical location (high cost of living, disadvantaged or remote area)	:
	Teaching pupils/students with special education needs or challenging circumstance	es :
	Only for teachers who work in specialized institutions basic coefficient is increased by 30 %	
	Participation in extracurricular activities	:
	Overtime	:
	Each overtime teaching hour is calculated as a regular teaching hour, i.e. one overtime teach hour means increasing of salary by 5 % in relation to the basic salary.	hing

MONTENEGRO SCHOOL HEADS

# Decision making levels for setting school heads' basic statutory salaries in public schools Pre-primary education Central level Primary education Central level General lower secondary education Central level

Salaries of school heads depend on the number of students in a particular school (regulated by Collective Agreement). For example, in upper secondary schools up to 500 students coefficient of head is 8,07 while in upper secondary schools over 500 students coefficient of head is 8,76 For heads of primary schools the same rule is in force while in kindergarten salary of heads depends on the number of educational-upbringing groups.

Central level

**General upper secondary education** 

# Salaries in the private sector

For public, private government dependent schools, which are financed by the Government and private independent schools the same Collective Agreement is binding. In some cases private independent schools can regulate heads' salaries by themselves.

Annual gross salaries of full time fully qualified schools					
Basic statutory salary Average actual					based on Collective
	Minimum	Maximum	salary	,	Agreement. Source: Ministry
	EUR	EUR		EUR	of Education.
Pre-primary	9 333	13 097	Pre-primary level (ISCED0)	11 215	
Primary	9 333	13 097	Primary level	11 215	
Lower secondary	9 333	13 097	Lower secondary level	11 215	
Upper secondary	9 333	13 097	Upper secondary level	11 215	

Salary allowances for school heads	Decision making levels
Further formal qualifications	
Further CPD qualifications	
Positive teaching/management performance appraisal	
Additional responsibilities	
Geographical location (high cost of living, disadvantaged or remote area)	
Teaching/coordinating classes with pupils/students with special education needs or challenging ci	rcumstances
Participation in extracurricular activities	
Overtime	
N/A	

## FORMER YUGOSLAV REPUBLIC OF MACEDONIA

#### **TFACHERS**

#### **Decision making levels for setting** teachers' basic statutory salaries in public schools **Pre-primary education** Central level **Primary education** Central level Central level General lower secondary education Central level General upper secondary education N/A

#### Salaries in the private sector

The private institutions (primary schools, secondary schools, and pre-primary schools) use different methodology for calculation of the staff salaries, which is based on their internal rules.

Annual gross salaries of full time fully qualified teachers in public schools							The average number of years that a reference teacher
	Ва	asic stat	utory sala	ary	Average	actual	must complete to
	Minin	num	Maxi	mum	sal	ary	obtain the maxi-
	MKD	EUR	MKD	EUR	MKD	EUR	mum basic statuto- ry salary is: Mini-
Pre-primary (Kindergarten Assistant 1)	311 412	5 072	447 176	7 283	No Data	No Data	mum eight years of
Pre-primary (Kindergarten Assistant 2)	228 000	3 713	326 680	5 321	No Data	No Data	work as associate- teacher
Primary	320 229	5 215	458 827	7 473	No Data	No Data	teacher
Lower secondary	320 229	5 215	458 827	7 473	No Data	No Data	
Upper secondary	334 270	5 444	480 000	7 818			
The minimum and maximum amount of the b	•		•			rovided poss	sibility for the adopted

coefficients in the Collective Agreement for basic education and Collective Agreement for secondary education.

#### Salary allowances Salary for teachers increase/decrease **Decision making levels** 2013/14: Further formal qualifications ↑: Other reasons **Further CPD qualifications** Central Allowance for mentorship: 10 % of the salary which is received by the apprentice-teacher after the Starting from 2014, based completion of the apprenticeship (for primary education 2 914 denars, i.e. 10 % of 29 142 denars; for on the results of an secondary education 3 042 denars, i.e. 10 % of 30 426 denars). Defined in the Law for Secondary Education external assessment 20 % and Law for Primary Education. of the teachers might have Central Positive teaching performance appraisal or students' results a 15 % salary increase. Allowance for outstanding or especially outstanding teachers: Success Coefficient in primary education 0.090-0.180 (1 050 - 2 160 denars); Success Coefficient for secondary education 0.092-0.184 (1 100 - 2 210 denars). On the basis of Collective Agreements for Primary and Secondary Education. Class leadership: Coefficient for primary education 0.120 (MKD 1 400); Coefficient for Secondary Education of 0.123 (MKD 1 480). Determined by the collective contract for primary education. Geographical location (high cost of living, disadvantaged or remote area) Central Mountainous area coefficient for primary education: from 0. 060 to 0.300 (700 to 3 490 denars). Determined by the collective agreement for primary education. Teaching pupils/students with special education needs or challenging circumstances Central Coefficient 0.120 (amount 1 397denars): Determined by the collective agreement for primary education. Participation in extracurricular activities **Overtime** The amounts are calculated by multiplying of the coefficients with basic amount which for primary education is 11 643 denars, and for secondary education is 12 012 (monthly based amounts).

## FORMER YUGOSLAV REPUBLIC OF MACEDONIA

## **SCHOOL HEADS**

Decision making levels for setting school heads' basic statutory salaries in public schools					
Pre-primary education	Central level				
Primary education	Central level				
General lower secondary education	Central level				
General upper secondary education	Central level				
N/A					

	Salaries in the private sector
N/A	

Annual gross sala	Sources: Ministry of Education and Science for school education.						
	В	asic statı	education.				
	Mini	mum	Maxi	mum	sa	lary	
	MKD	EUR	MKD	EUR	MKD	EUR	
Pre-primary	437 136	7 119	489 593	7 974	No Data	No Data	
Primary	437 136	7 119	489 593	7 974	No Data	No Data	
Lower secondary	437 136	7 119	489 593	7 974	No Data	No Data	
Upper secondary	457 727	7 455	558 092	9 089	No Data	No Data	

## Salary allowances for school heads **Decision making levels Further formal qualifications Further CPD qualifications** Allowance for mentorship: 10 % of the salary which is received by the apprentice-teacher after the completion of the apprenticeship (for primary education 2.914 denars, i.e. 10 % of 29.142 denars; for secondary education 3.042 denars, i.e. 10 % of 30.426 denars) Defined in the Law for Secondary Education and Law for Primary Education. Positive teaching/management performance appraisal Allowance for outstanding or especially outstanding school heads: Success Coefficient in primary education 0.090 - 0.180 (1 050 - 2 160 denars); Success Coefficient for secondary education 0.092 - 0.184 (1 100-2 210 denars). On the basis of Collective Agreements for Primary and Secondary Education Additional responsibilities Allowances for management duties and activities: Primary education (up to 16 classes: 10 057 coefficient, i.e. 6 439 denars; from 17 to 36 classes: 12 217 coefficient, i.e. 8 954 denars; over 36 classes: 12 871 coefficient, i.e. 9 715 denars); SEecondary education (up to 29 classes: 0.55 coefficient, i.e. 6 607 denars; from 30 to 49 classes: 0.889 coefficient, i.e. 10 679 denars; over 50 classes: 1.226 coefficient, i.e. 14 727 Geographical location (high cost of living, disadvantaged or remote area) -Mountainous area coefficient for primary education from 0.060 to 0.300 (700 to 3 490 denars). Determined by the collective agreement for Teaching/coordinating classes with pupils/students with special education needs or challenging circumstances Central Coefficient 0.120 (amount 1 397denars). Determined by the collective agreement for primary education Participation in extracurricular activities **Overtime**

NORWAY TEACHERS

# Decision making levels for setting teachers' basic statutory salaries in public schools

Pre-primary education Central level | Local level/municipality

Primary education Central level | Local level/municipality

General lower secondary education Central level | Local level/municipality

General upper secondary education Central level | Regional level

The minimum wages are negotiated at central level. Authorities at local level are free to increase minimum wages. The minimum wages are therefore not statutory, strictly speaking.

# Salaries in the private sector

Teachers' basic statutory salaries are defined using the same methods for public, private grant-aided and private independent schools.

# Annual gross salaries of full time fully qualified teachers in public schools

Basic statutory salary Average actual **Maximum** salary Minimum NOK NOK **EUR** NOK EUR **EUR** 354 000 42 906 Not appl. 421 643 51 105 **Pre-primary** Not appl. **Primary** 399 000 48 360 Not appl. Not appl. 463 114 56 131 Lower secondary (t4it) 399 000 48 360 Not appl. Not appl. 463 114 56 131 Lower secondary (t5it) 417 100 50 554 Not appl. Not appl. 463 114 56 131 50 554 497 293 60 274 417 100 Not appl. Not appl. Upper secondary (t5it) 497 293 60 274 Upper secondary (t6it) 451 800 54 760 Not appl. Not appl.

The average number of years that a reference teacher must complete to obtain the maximum basic statutory salary is: not fixed

Data on minimum basic gross statutory salaries and data on average actual salaries are from the PAI data base owned by The Norwegian Association of Local and Regional Authorities (KS). Ref. year for average actual salaries: 2013. The wages for December 2013 are multiplied by 12 to obtain annual wages.

\* txyit: (teachers with x years of initial training).

## Salary increase/decrease

#### 2013/14:

↑ : General salary adjustment for all public employees

The increase is due to negotiations at central level.

Salary allowances for teachers	Decision making levels
Further formal qualifications	Central
Fixed amounts	
Further CPD qualifications	
Not applicable	
Positive teaching performance appraisal or students' results	
Not applicable	
Additional responsibilities	Central / Local
Minimum value	
Geographical location (high cost of living, disadvantaged or remote area)	
Not applicable	
Teaching pupils/students with special education needs or challenging circle	umstances
Not applicable	
Participation in extracurricular activities	Local
Information on method of calculation and reference values not available	
Overtime	Central
Between 50 % and 100 % of the basic salary.	

**NORWAY SCHOOL HEADS** 

## **Decision making levels for setting** school heads' basic statutory salaries in public schools **Pre-primary education** Central level | Local level/municipality Central level | Local level/municipality **Primary education General lower secondary education** Central level | Local level/municipality General upper secondary education Central level | Local level/municipality The minimum wages are negotiated at central level. Local level is free to increase minimum wages.

## Salaries in the private sector

School heads' basic statutory salaries are defined using the same methods for public, private grant-aided and private independent schools.

Annual gross schoo	Data on minimum basic gross statutory salaries and data on average actual salaries are from the PAI data base						
	Basic statutory salary					rage tual	owned by The Norwegian Association of Local and Regional Authorities (KS).The
	Minimum Maximun			imum	salary		minimum wages for school heads depend on the number of employees on
	NOK	EUR	NOK	EUR	NOK	EUR	each school. In general upper
Pre-primary	Not appl.	Not appl.	Not appl.	Not appl.	507 114	61 464	secondary education, they also depend
Primary (big)	496 700	60 202	Not appl.	Not appl.	616 152	74 680	on the number of students. Ref. year for average actual salaries: 2012. The
Primary (small)	420 300	50 942	Not appl.	Not appl.	616 152	74 680	wages for December 2012 are
Lower secondary (big)	496 700	60 202	Not appl.	Not appl.	616 152	74 680	multiplied by 12 to obtain annual wages.
Lower secondary (small)	420 300	50 942	Not appl.	Not appl.	616 152	74 680	* MX + Y (MX man-year, Y number of
Upper secondary (MX+Y>10)*	543 700	65 898	Not appl.	Not appl.	696 228	84 385	students* 0.1).
Upper secondary (MX+Y<=10)*	488 500	59 208	Not appl.	Not appl.	696 228	84 385	

## Salary allowances for school heads **Decision making levels Further formal qualifications** Not applicable **Further CPD qualifications** Not applicable Positive teaching/management performance appraisal Not applicable **Additional responsibilities** Not applicable **Geographical location** (high cost of living, disadvantaged or remote area) Teaching/coordinating classes with pupils/students with special education needs or challenging circumstances Not applicable Participation in extracurricular activities Not applicable **Overtime** Not applicable

TURKEY TEACHERS

# Decision making levels for setting teachers' basic statutory salaries in public schools Pre-primary education Primary education Central level General lower secondary education Central level Central level Central level Central level

# Salaries in the private sector

In accordance with the Ministry of National Education Regulation on Private Education Institutions, the basic net salary paid to a teacher in a private independent school cannot be less than the basic net salary of a teacher working in an equivalent public school. Taking this precondition into account, private schools may adopt different salary policies. Thus, teacher salaries may vary significantly between private schools.

Annu	The average number of years that a reference teacher must complete to obtain the maximum						
	В	asic statı	basic statutory salary is: 27 years.				
	Mini	imum	Max	imum	sal	ary	Data on the gross annual statutory
	TRY	EUR	TRY	EUR	TRY	EUR	salaries are from Decision on the
Pre-primary	34 499	11 737	39 863	13 562	No data	No data	Lesson and Additional Lesson Hours of School Heads and
Primary	34 499	11 737	39 863	13 562	No data	No data	Teachers of MoNE
Lower secondary	31 912	10 857	37 276	12 682	No data	No data	(http://mevzuat.meb.gov.tr/html/23
Upper secondary	31 912	10 857	37 276	12 682	No data	No data	555_0.html).

Salary crease/decrease	Salary allowances for teachers	Decision making levels
13/14:	Further formal qualifications	Central
General salary ustment for all public ployees	Fixed amounts. Master teachers and prime teachers receive additional payment. Teach move on to one year upper degree in the salary scale and teachers with doctorate degree degree in the salary scale. In addition, teachers with masters' and doctorate degree recepayment respectively 5 % and 15 % increased than the other teachers.	move on two years upper
	Further CPD qualifications	Centra
	Teachers obtaining a relevant level (A, B or C) from National Public Staff Foreign additional payment according to the level obtained.	Language Exam receive
	Positive teaching performance appraisal or students' results	
	Not applicable	
	Additional responsibilities	Centra
	Fixed amounts	
	Geographical location (high cost of living, disadvantaged or remote area)	
	Not applicable	
	Teaching pupils/students with special education needs or challenging circu	umstances
	Not applicable	
	Participation in extracurricular activities	Centra
	Fixed amounts. Teachers in lower and upper secondary education who have responsibility activities receive additional payment for six teaching hours a week.	ties for carrying on special
	Overtime	Centra
	Fixed amounts. Teachers receive an extra payment if they teach more than 18 hours pe and more than 15 hours per week in lower and upper secondary schools.	er week in primary schools

TURKEY SCHOOL HEADS

# Decision making levels for setting school heads' basic statutory salaries in public schools Pre-primary education Primary education Central level General lower secondary education Central level Central level Central level Central level

# Salaries in the private sector

In accordance with the Ministry of National Education Regulation on Private Education Institutions, the basic net salary paid to a school head in a private independent school cannot be less than the basic net salary of a school head working in an equivalent public school. Taking this precondition into account, private schools may adopt different salary policies. Thus, school head salaries may vary significantly between private schools.

Annual gross salaries of full time fully qualified
school heads in public schools

		sic statu mum	tory sal Maxi	•	Average actual salary	
	TRY	EUR	TRY	EUR	TRY	EUR
Pre-primary	43 296	14 730	47 625	16 203	No data	No data
Primary	40 709	13 850	45 037	15 323	No data	No data
Lower secondary	40 709	13 850	45 037	15 323	No data	No data
Upper secondary	40 709	13 850	45 037	15 323	No data	No data

Data on gross annual statutory salaries are from the Decision on the Lesson and Additional Lesson Hours of School Heads and Teachers of MoNF

(http://mevzuat.meb.gov.tr/html/23555\_0.html). The amounts reflect the salaries of school heads in most common school types, i.e., primary schools and general secondary schools. Salaries in other school types such as boarding primary schools, anatolia, science and social sciences high schools differ.

### Salary allowances for school heads

**Decision making levels** 

#### **Further formal qualifications**

Central

Fixed amounts. Master teachers and prime teachers receive additional payment. Teachers with masters' degree move on to one year upper degree in the salary scale and teachers with doctorate degree move on two years upper degree in the salary scale.

#### **Further CPD qualifications**

School heads obtaining a relevant level (A, B or C) from National Public Staff Foreign Language Exam receive additional payment according to the level obtained.

Positive teaching/management performance appraisal

Not applicable

#### Additional responsibilities

Not applicable

Geographical location (high cost of living, disadvantaged or remote area)

Not applicable

Teaching/coordinating classes with pupils/students with special education needs or challenging circumstances

Not applicable

Participation in extracurricular activities

Not applicable

**Overtime**School heads may teach for up to 6 hours a week if they wish and receive payment for each taught hour in that case.

Central

#### **PART III: DEFINITIONS**

Education levels and programmes	107
Decision-making levels	107
Schools	108
Teachers and school heads	108
Salaries	108
Allowances	109

## **Education levels and programmes**

#### Pre-primary education (ISCED 0)

Pre-primary education is defined as the initial stage of organised instruction. It is school- or centre-based and is designed for children aged at least 3 years.

## Primary education (ISCED 1)

This level begins between 5 and 7 years of age, is compulsory in all countries and generally lasts from four to six years.

## Lower secondary education (ISCED 2)

Lower secondary education continues the basic programmes of primary level, although teaching is typically more subject-focused. Usually, the end of this level coincides with the end of compulsory education.

## Upper secondary education (ISCED 3)

This level generally begins at the end of compulsory education. The entry age is typically 15 or 16 years. Entry qualifications (often the successful completion of compulsory education) and other minimum entry requirements are usually needed. Instruction is often more subject-oriented than at ISCED level 2. The typical duration of ISCED level 3 varies from two to five years.

## **Decision-making levels**

## The top-level authority for education

In most countries, this is the central government. In four cases, however, decision-making occurs at a different level, namely that of the governments of the Communities in Belgium, the *Länder* in Germany, the governments of the Autonomous Communities in addition to the central government in Spain and the respective education ministries in England, Wales, Northern Ireland and Scotland for the United Kingdom.

#### Local level / Municipality

This level refers to the decision-making bodies at municipal or city level.

## School level

This level refers to all the decision-making bodies located within the school. They may include the school head, school board, parental committee, etc.

#### Schools

#### Public school

Public schools are those directly or indirectly administered by a public education authority and receive all/almost all their funding from the public authorities.

#### Private grant-aided schools

Schools/institutions which are directly or indirectly administered by a non-governmental organisation (church, trade union, a private business concern or other body) and which receive over 50 % of their funding from the public authorities.

#### Private independent schools

Private schools are regarded as independent if they get less than 50 % of their funding from public authorities.

#### School size

Where school heads' salaries are linked to the size of the school, the definition of 'small schools' and 'large schools' is used as laid down in national legislation or official national documents.

#### Teachers and school heads

#### Fully qualified classroom teacher

A classroom teacher is defined as a person whose professional tasks involve the planning, organisation and delivery of group or individual activities for a class of students with respect to the development of their knowledge, skills, and attitudes. Fully qualified teachers have fulfilled all the training requirements for teaching (one or more subjects) and meet all other requirements (e.g. probation period) according to the official policy in a country.

#### School head

Any person leading a school or a group of schools who, alone or as part of an administrative body such as a board or council, is responsible for its leadership/management/administration. Depending on circumstances, the person concerned may also exercise educational responsibilities (which may include teaching tasks), but also responsibility for the general functioning of the institution in areas such as the timetable, implementation of the curriculum, decisions about what is to be taught and the materials and methods used, management of staff and/or finances.

#### **Salaries**

#### Basic statutory salary (teachers/school heads)

The basic remuneration awarded to a teacher/school head who holds the minimum qualifications required to teach or to manage a school at a specific level of the education system and who is a childless, unmarried person.

## Basic gross annual statutory salary

The amount paid by the employer in a year, including general increases to salary scales, the 13th month and holiday-pay (where applicable), excluding the employers' social security and pension contributions. This salary does not include other salary allowances or financial benefits (related, for example, to further qualifications, merit, overtime, additional responsibilities, geographical location, the obligation to teach classes in challenging circumstances, or accommodation, health or travel costs).

#### Minimum salary

The basic gross salary received by teachers and school heads in the above-mentioned circumstances at the start of their career.

#### Maximum salary

The basic gross salary received by teachers and school heads in the above-mentioned circumstances on retirement or after a certain number of years of service. The maximum salary includes solely increases related to the length of service and/or the age.

#### Actual gross average salary (teachers/school heads)

The actual gross annual salary received by all teachers/school heads at a specific education level, including their basic gross statutory salary plus all the allowances, bonuses or financial benefits, divided by the total number of teachers at that level. For some countries, all education levels are considered together. The data can be drawn from national administrative registers, statistical databases, representative sample surveys or other representative sources.

#### **Allowances**

## Salary allowances

The basic gross salary may be accompanied by various forms of additional payments, which compensate teachers for further qualifications, additional tasks or responsibilities, for difficult working conditions or for good performance. These elements may represent a significant proportion of a teacher's salary in some countries. Allowances are often paid in European countries for:

#### Further formal qualifications

Further formal qualifications makes reference to any postgraduate qualifications obtained beyond the minimum qualification needed to become a teacher at the specific level of education (e.g. Master's degree, Doctorate, etc.).

#### Further CPD qualifications

Formal and non-formal Continuing Professional Development (CPD) activities which may, for example, include subject-based and pedagogical training, using ICT for teaching, developing new teaching materials, etc. In certain cases, these activities may lead to additional qualifications.

#### Positive performance appraisal

Teachers and school heads may be appraised on the quality of their work (teaching or managing) through internal or external evaluation procedures or on the basis of the results obtained by their students in different types of examinations. Additional allowances are paid in some countries to teachers/school heads who perform well in appraisals.

## Additional responsibilities

These include any activities that might be carried out by teachers/school heads as distinct from those specified in their contract. These activities can include supervision of pupils after classes, participation in school management, provision of support to other teachers, serving as a head of department, membership of selection or examination committees, participation in national or international bodies, organisation of teaching materials, etc. However, responsibilities for leadership/management/ administration etc. are not regarded as additional responsibilities for school heads.

## Geographical location (high cost of living, disadvantaged or remote areas, etc.)

Location allowances are often used as incentives to encourage teachers to accept posts in remote or rural areas as well as in socially disadvantaged ones. Also included in this group are the allowances given for working in regions such as capital cities where the cost of living is above average.

## Special education needs or challenging circumstances

Activities linked to the teaching of pupils/students with special education needs within mainstream classes as well as pupils/students with learning difficulties, language problems, and those from an immigrant background, etc., often qualify teachers for additional allowances. In the case of school heads, these activities also include tasks designed to coordinate and support specific groups of pupils/students.

#### Extra-curricular activities

These activities can include sports, out-of-school workshops, visits to museums, theatres, summer schools, etc.

#### Overtime

Overtime is the amount of time spent by teachers and school heads at work which exceeds the number of working hours specified in the contract of employment or in the conditions of service.

# EDUCATION, AUDIOVISUAL AND CULTURE EXECUTIVE AGENCY

## **EDUCATION AND YOUTH POLICY ANALYSIS**

Avenue du Bourget 1 (BOU2)
B-1049 Brussels
(http://eacea.ec.europa.eu/education/eurydice)

## **Managing editor**

Arlette Delhaxhe

## **Authors**

Michele Zagordo

## **Layout and graphics**

Patrice Brel

## **Production coordinator**

Gisèle De Lel

## **EURYDICE NATIONAL UNITS**

#### **AUSTRIA**

Eurydice-Informationsstelle Bundesministerium für Bildung und Frauen Abt. IA/1b Minoritenplatz 5 1014 Wien Contribution of the Unit: Joint responsibility

#### **BELGIUM**

Unité Eurydice de la Fédération Wallonie-Bruxelles Ministère de la Fédération Wallonie-Bruxelles Direction des relations internationales Boulevard Léopold II, 44 – Bureau 6A/012 1080 Bruxelles Contribution of the Unit: Joint responsibility

Eurydice Vlaanderen Departement Onderwijs en Vorming/ Afdeling Strategische Beleidsondersteuning Hendrik Consciencegebouw Koning Albert II-laan 15

1210 Brussel

Contribution of the Unit: Eline De Ridder (coordination of the data collection); experts: Ann Van Driessche, Raymond Van De Sijpe and Marc Leunis

Eurydice-Informationsstelle der Deutschsprachigen Gemeinschaft Autonome Hochschule in der DG

Monschauer Strasse 57

4700 Eupen

Contribution of the Unit: Stéphanie Nix

#### **BOSNIA AND HERZEGOVINA**

Ministry of Civil Affairs Department for Education Milijana Lale B&H 1 71000 Sarajevo

#### **BULGARIA**

Eurydice Unit

Human Resource Development Centre Education Research and Planning Unit 15, Graf Ignatiev Str.

1000 Sofia

Contribution of the Unit: Anita Rahova (expert at the Ministry of education and science)

#### **CROATIA**

Ministarstvo znanosti, obrazovanja i športa Donje Svetice 38 10000 Zagreb

Contribution of the Unit: Duje Bonacci

#### **CYPRUS**

Culture)

Eurydice Unit
Ministry of Education and Culture
Kimonos and Thoukydidou
1434 Nicosia
Contribution of the Unit: Leontios Leontiou (Department of Secondary General Education, Ministry of Education and

#### **CZECH REPUBLIC**

Eurydice Unit
Centre for International Cooperation in Education
Dům zahraniční spolupráce
Na Poříčí 1035/4
110 00 Praha 1
Contribution of the Unit: Marcela Máchová and
Michaela Maršíková

#### **DENMARK**

Eurydice Unit The Agency for Higher Education Bredgade 43 1260 København K Contribution of the Unit: Joint responsibility

#### **ESTONIA**

Eurydice Unit
Analysis Department
Ministry of Education and Research
Munga 18
50088 Tartu
Contribution of the Unit: Kersti Kaldma (coordination);
experts: Tiina Annus, Ingrid Jaggo (Ministry of Education and Research)

#### **FINLAND**

Eurydice Unit Finnish National Board of Education P.O. Box 380 00531 Helsinki

Contribution of the Unit: Kristiina Volmari

## FORMER YUGOSLAV REPUBLIC OF MACEDONIA

National Agency for European Educational Programmes and Mobility Porta Bunjakovec 2A-1 1000 Skopje

Contribution of the Unit: Ana Mitrovska (Head of Unit, Management of human resources, National agency for European educational programmes and mobility)

### **FRANCE**

Unité française d'Eurydice
Ministère de l'Éducation nationale, de l'Enseignement
supérieur et de la Recherche
Direction de l'évaluation, de la prospective et de la
performance
Mission aux relations européennes et internationales
61-65, rue Dutot
75732 Paris Cedex 15

Contribution of the Unit: Pierrette Briant, Florence Lefresne, Robert Rakocevic

#### **GERMANY**

Eurydice-Informationsstelle des Bundes

EU Bureau of the German Ministry for Education and Research

Rosa-Luxemburg-Str.2

10178 Berlin

Eurydice-Informationsstelle der Länder im Sekretariat der Kultusministerkonferenz

Graurheindorfer Straße 157

53117 Bonn

Contribution of the Unit: Thomas Eckhardt and

Brigitte Lohmar

#### **GREECE**

**Eurydice Unit** 

Ministry of Education and Religious Affairs Directorate for European Union Affairs

37 Andrea Papandreou Str. (Office 2172)

15180 Maroussi (Attiki)

Contribution of the Unit: Anna Krompa (Acting Head of Unit)

#### HUNGARY

**Eurydice National Unit** 

Hungarian Institute for Educational Research and

Development Szalay u. 10-14 1055 Budapest

Contribution of the Unit: Joint responsibility

#### **ICELAND**

**Eurydice Unit** 

**Education Testing Institute** 

Borgartúni 7a

105 Reykjavik

Contribution of the Unit: Joint responsibility

#### **IRELAND**

**Eurydice Unit** 

Department of Education and Skills

International Section

Marlborough Street

Dublin 1

Contribution of the Unit: Bernadette Quinn (Assistant Principal Officer, Expenditure & Financial Control),

Pádraig Maloney (Principal Officer, Payroll)

#### **ITALY**

Unità italiana di Eurydice

Istituto Nazionale di Documentazione, Innovazione e

Ricerca Educativa (INDIRE)

Agenzia Erasmus+

Via C. Lombroso 6/15

50134 Firenze

Contribution of the Unit: Simona Baggiani;

experts: Gianna Barbieri e Lucia De Fabrizio (Ufficio di statistica settore istruzione, Ministero dell'istruzione,

dell'università e della ricerca)

#### **LATVIA**

**Eurydice Unit** 

State Education Development Agency

Vaļņu street 3 1050 Riga

Contribution of the Unit: Svetlana Batare (expert)

#### **LIECHTENSTEIN**

Informationsstelle Eurydice

Schulamt des Fürstentums Liechtenstein

Austrasse 79 Postfach 684 9490 Vaduz

Contribution of the Unit: Eva-Maria Schädler

#### **LITHUANIA**

**Eurvdice Unit** 

National Agency for School Evaluation

Didlaukio 82 08303 Vilnius

Contribution of the Unit: Joint responsibility

#### **LUXEMBOURG**

Unité nationale d'Eurydice

ANEFORE ASBL

58, boulevard Grande-Duchesse Charlotte

1330 Luxembourg

Contribution of the Unit: external experts: Mike Engel and

Gilles Hirt (Ministry of National Education)

#### **MALTA**

**Eurydice Unit** 

Research and Development Department

Ministry for Education and Employment

Great Siege Rd.

Floriana VLT 2000

Contribution of the Unit: Research and Development

Department, Ministry for Education and Employment

#### **MONTENEGRO**

**Eurydice Unit** 

Rimski trg bb

81000 Podgorica

Contribution of the Unit: Biljana Misovic

#### **NETHERLANDS**

**Eurydice Nederland** 

Ministerie van Onderwijs, Cultuur en Wetenschap

Directie Internationaal Beleid

Etage 4 – Kamer 08.022

Rijnstraat 50

2500 BJ Den Haag

Contribution of the unit: Hans Ruesink and Dick van Vliet

(experts)

#### **NORWAY**

Eurydice Unit

Ministry of Education and Research

AIK-avd., Kunnskapsdepartementet

Kirkegata 18

P.O. Box 8119 Dep.

0032 Oslo

Contribution of the Unit: Joint responsibility

## **POLAND**

**Eurydice Unit** 

Foundation for the Development of the Education System Mokotowska 43

00-551 Warsaw

Contribution of the Unit: Magdalena Górowska-Fells; expert: Anna Nowożyńska (Ministry of National Education)

#### **PORTUGAL**

Unidade Portuguesa da Rede Eurydice (UPRE) Ministério da Educação e Ciência

Direção-Geral de Estatísticas da Educação e Ciência (DGEEC)

Av. 24 de Julho, 134 1399-054 Lisboa

Contribution of the Unit: Isabel Almeida; outside the Unit: João Matos, Alcina Cardoso

#### **ROMANIA**

**Eurydice Unit** 

National Agency for Community Programmes in the Field of Education and Vocational Training

Universitatea Politehnică București

Biblioteca Centrală

Splaiul Independenței, nr. 313

Sector 6

060042 Bucuresti

Contribution of the Unit: Veronica - Gabriela Chirea, in cooperation with experts: George Ghelmez (Director) and Elena Manea (expert), Human Resources Department, Ministry of National Education

#### **SERBIA**

Ministarstvo prosvete i nauke Nemanjina 22-26 11000 Belgrade

## **SLOVAKIA**

**Eurydice Unit** 

Slovak Academic Association for International Cooperation Svoradova 1

811 03 Bratislava

Contribution of the Unit: Joint responsibility

#### **SLOVENIA**

**Eurydice Unit** Ministry of Education, Science and Sport **Education Development Office** Masarykova 16 1000 Ljubljana Contribution of the Unit: Barbara Kresal Sterniša; expert: Tatjana Rozman (Ministry of Education, Science and Sport)

#### **SPAIN**

Eurydice España-REDIE

Centro Nacional de Innovación e Investigación Educativa

Ministerio de Educación, Cultura y Deporte

c/General Oraa 55 28006 Madrid

Contribution of the Unit: Flora Gil Traver, Ana I. Martín Ramos

#### **SWEDEN**

**Eurydice Unit** 

Universitets- och högskolerådet/The Swedish Council for **Higher Education** 

Universitets- och högskolerådet

Box 45093

104 30 Stockholm

Contribution of the Unit: Joint responsibility

#### **TURKEY**

**Eurydice Unit** 

MEB, Strateji Geliştirme Başkanlığı (SGB)

Eurydice Türkiye Birimi, Merkez Bina 4. Kat

B-Blok Bakanlıklar

06648 Ankara

Contribution of the Unit: Osman Yıldırım Uğur,

Dilek Güleçyüz

#### **UNITED KINGDOM**

Eurydice Unit for England, Wales and Northern Ireland Centre for Information and Reviews National Foundation for Educational Research (NFER) The Mere, Upton Park Slough, Berkshire, SL1 2DQ

Contribution of the Unit: Hilary Grayson **Eurydice Unit Scotland** 

c/o Intelligence Unit **Education Analytical Services** 

Scottish Government

Area 2D South, Mail point 28

Victoria Quay

Edinburah EH6 6QQ

Contribution of the Unit: Alexandra Rosenberg and

Christopher Newson

The **Eurydice network** provides information on and analyses of European education systems and policies. It consists of national units based in 34 countries participating in the EU's Lifelong Learning programme and is co-ordinated and managed by the EU Education, Audiovisual and Culture Executive Agency in Brussels, which drafts its publications and databases.

The **Eurydice network** serves mainly those involved in educational policy-making at national, regional and local levels, as well as in the European Union institutions. It focuses primarily on the way education in Europe is structured and organised at all levels. Its publications output may be broadly divided into descriptions of national education systems, comparative studies devoted to specific topics, and indicators and statistics. They are available free of charge on the Eurydice website or in print upon request.

# EURYDICE on the Internet - http://eacea.ec.europa.eu/education/eurydice

EC-AM-15-001-EN-N ISBN 978-92-9201-825-2 ISSN 2443-5376 doi:10.2797/952218 © EACEA, 2014.